

Peace Corps Volunteer 2009 Annual Volunteer Survey

Azerbaijan October 4, 2009

Office of Strategic Information, Research and Planning

Table of Contents

Introduction to the 2009 Annual Volunteer Survey Report	3
Overview of the Post's 2009 Volunteer Survey Respondents	4
A. Applying to the Peace Corps	6
B. Preparation for the Peace Corps	
C. Your Peace Corps Assignment	9
D. Training for Peace Corps Assignment	14
E. Volunteer Assignment Goals and Impact	
F. Peace Corps Support	26
G. Your Safety and Security	32
H. Volunteers Working in HIV/AIDS	41
I. Your Life in the Peace Corps	42
J. Overall Assessment of Peace Corps Service	47
K. Activities After Peace Corps Service	56

Introduction to the 2009 Annual Volunteer Survey Report

This country report contains the tables and charts from the Volunteers in your country who completed the 2009 Annual Volunteer Survey (AVS). The results provide a picture of the activities, experiences and views of Peace Corps Volunteers in 2009. The results show areas where Volunteers' needs are met and identify areas where improvements may be needed. The survey was fielded from May through August 2009.

A core set of questions was asked of all Volunteers. For the first time, Volunteers were also asked a series of questions relevant to their time in country:

- Volunteers in country 8 or less months were asked about applying to and preparing for the Peace Corps.
- Volunteers in country 18 or less months were asked about the effectiveness of their preservice training (PST).
- Volunteers in country 19 or more months were asked about their post-service plans, as well as the Peace Corps' resources for their post-service transition.

Tables and graphs are labeled by survey section and the survey question. The tables show the <u>percent</u> of post respondents that selected each choice and the <u>total number</u> of post respondents that answered the question. The number of responses for each question will vary, depending on:

- whether the question was asked of all Volunteers or only the Volunteers in-country a certain number of months and
- how many of the Volunteers who were "eligible" to answer the question did respond.

Most survey questions asked respondents to select only one from a set of choices. The percentages for the "select one" responses add up to 100 percent. Other questions asked Volunteers to "mark all that apply" in situations, for example, where it is likely that respondents are involved in more than one secondary activity. The percentages of the "mark all that apply" responses will total more than 100 percent; each percentage equals the number of respondents selecting that choice divided by the number of respondents who answered the question.

Posts are encouraged to compare these 2009 results with the 2006 and 2008 survey results to note trends and changes over time. Because questions are revised from one survey to the next, a crosswalk between the 2008 and 2009 questions is posted on the OSIRP intranet page under 2009 AVS Reports "Reference Documents." The earlier 2008 survey global, regional and post reports are also posted on the OSIRP Intranet page.

Volunteers' extensive narrative responses to the 29 open-ended questions on the survey are in the post's 2009 Annual Volunteer Survey Open Ended Reponses report. All Volunteers' narrative responses to key questions will be analyzed for global themes and presented in a later report.

The number of surveys for each post includes surveys submitted online by Volunteers and completed paper surveys sent to the Peace Corps headquarters for hand-entry into the online survey system. The final count may include mostly completed partial surveys added to the final dataset after the survey closed.

Overview of the Post's 2009 Volunteer Survey Respondents

This overview presents basic information about the characteristics of Volunteers who completed the 2009 Annual Volunteer Survey at post.

Completed Surveys by Months in Country

-	8 months or less		9 to 18 months		19 months or more		Total	
	Number	Percent	Number	Percent	Number	Percent	Number	Percent
Months3grp	10	13%	39	49%	30	38%	79	100%

L1: What is your age?

	20-29	30-49	50+	Total	
AGE3grp	73%	10%	18%	73	

L2: What is your gender?

	Female	Male	Total	
GENDER	68%	32%	74	

Completed surveys by project.

	Count	Column N %
Community Economic Development	20	25%
English Education	34	43%
Youth Development	25	32%
Other. Please specify		
Total	79	100%

C2: Which best describes the focus of your primary assignment/work?

		Percent	Number
C2	English teaching	42%	33
	Youth development	27%	21
	Business education/advising	11%	9
	NGO development	6%	5
	Teacher training	5%	4
	Other: Please specify	3%	2
	Community development	3%	2
	Agriculture/fish/livestock	3%	2
	Urban & regional planning/municipal development	1%	1
	Water sanitation		
	HIV/AIDS		
	Health extension		
	Forestry/parks		
	Environmental education		
	Other education		
	Math/science teaching		
	Agroforestry		
	Information & communications technology (ICT)		
	Total	100%	79

C2.TEXT: Which of the following initiatives does your primary work include? Other (specify)

· · ·	• • • • • • • • • • • • • • • • • • • •		-
	PERCENT	NUMBER	
Open-ended results. Not respons	sive to request		
Total	100%	79	


A. Applying to the Peace Corps

This section reports Volunteers' motivations in applying and accepting a Peace Corps assignment.

A1: How important were the following factors in accepting a PC assignment?

	Not Important	Somewhat important	Important	NA	Total
Different culture	10%	20%	70%		10
Work experience	30%	30%	40%		10
Help others		10%	90%		10
International experience	10%	20%	70%		10
Language	20%	40%	40%		10
Personal growth		50%	50%		10
U. S. job market	60%	40%			10
Serve my country	50%	20%	30%		10
Travel/adventure	10%	20%	70%		10
Other: Please specify below			40%	60%	5

A1_OTHER: How important were the following factors in accepting a PC assignment? Other (specify)



A2. What prompted you to apply to the PC? Mark all that apply.

	sz. What prompted you to apply to	PCV Responses	% Involved in Initiative	Total PCVs Responding
What prompted you to apply to PC	Personal interest in the Peace Corps	7	70%	
	Peace Corps website	5	50%	
	Returned Peace Corps Volunteer (e.g., someone you met or know personally	4	40%	
	Peace Corps recruiter	3	30%	
	Other: Please specify	3	30%	
	Peace Corps campus or community information session	2	20%	
	Returned Peace Corps Volunteer who spoke to your school or group about the Peace Corps	1	10%	
	Article or book about the Peace Corps	1	10%	
	Peace Corps material in the mail	1	10%	
	Radio, TV, or print advertisement			
	Total			10

Percents may total to more than 100% since Volunteers were asked to "Mark all that apply."

A2.OTHER.TEXT: What prompted you to apply to the PC? Other (specify)

		· · · · · · · · · · · · · · · · · · ·	
	•	PERCENT	NUMBER
A2.OTHER.TEXT	Open-ended results. Not responsive to request.		
	Total	100%	79

B. Preparation for the Peace Corps

This section reports on Volunteers' assessment of the materials and information available before their service.

B1: How useful was the information on the PC website in preparing you for the realities of living and working as a Volunteer?

	Not at all 1	2	3	4	Extremely 5	Don't know (did not access information)	Total
B1	10%	20%	20%	30%	20%	,	10

B2: How useful were the PC materials about your country in helping you prepare for your service?

						Don't know (did not	
	Not at all 1	2	3	4	Extremely 5	access information)	Total
B2			40%	40%	20%		10

B3: How useful were the materials you received from the PC about your primary assignment in helping you prepare for your service?

						Don't know (did not	
	Not at all 1	2	3	4	Extremely 5	access information)	Total
В3		20%	30%	30%	20%		10

B4: How useful were the materials you received from the PC regarding the need for flexibility in adapting to your work?

						Don't know (did not	
	Not at all 1	2	3	4	Extremely 5	access information)	Total
B4		10%	30%	20%	30%	10%	10

B7: How prepared do you feel to meet the challenges of PC service?

	Not at all 1	2	3	4	Exceptionally 5	Total
B7			40%	30%	30%	10

C. Your Peace Corps Assignment

This section reports Volunteers' primary assignment work and secondary activities. The term "primary assignment" refers to the Volunteers' assignment which is part of an overall project plan designed by your host country partners and in-country Peace Corps staff.


C3: Which of the following activities does your primary assignment/work include? Mark all that apply.

			% Involved in	Total PCVs
	-	PCV Responses	Initiative	Responding
\$C3PrmAct	English teaching	63	81%	
	Working with youth	50	64%	
	Girls' education	31	40%	
	Working with NGO(s)	21	27%	
	Business advertising	18	23%	
	Sports/fitness	17	22%	
	Mobilize host country nationals (HCNs) to volunteer	16	21%	
	World Wise Schools/ Correspondence Match	16	21%	
	Information and communications technology (ICT)	15	19%	
	WID/GAD	11	14%	
	Income generation	10	13%	
	Arts	9	12%	
	Environment work	9	12%	
	Literacy	9	12%	
	Working with special groups (e.g., disabled, elderly, ethnic minorities, orphans)	8	10%	
	Microenterprise development	7	9%	
	Rural development	7	9%	
	Other: Please specify	7	9%	
	HIV/AIDS	6	8%	

Library development	6	8%	
Urban development/municipal development	6	8%	·
Nutrition education	3	4%	5
Natural resources management	2	3%	
Biodiversity conservation			
Child survival			
Community food security			
(production/marketing)			
Household food security			12
Water and sanitation			
Total			78

Percents may total to more than 100% since Volunteers were asked to "Mark all that apply."

C3: Which of the following activities does your primary assignment/work include? Other (specify)



C4: Hours Spent on Primary Assignment During Average Work Week

	None	1-10 hrs	11-20 hrs	21-30 hrs	31-40 hrs	More than 40 hrs	Total
C4Hrs6grp	1%	14%	43%	28%	13%		76

C4: How many hours do you spend on your primary assignment during an average work week?

	All Volunteers	Average	Lowest reported	Highest reported	Did not answer
C4	79	20.8	0	40	3


C5: Which of the following do your secondary activities (other than your primary assignment work) include? Mark all that apply.

			% Involved in	Total PCVs
	_	PCV Responses	Initiative	Responding
\$C5SecAct	English teaching	45	62%	
	Working with youth	45	62%	
	Sports/fitness	42	58%	
	Girls' education	35	48%	
	Mobilize host country nationals (HCNs) to volunteer	27	37%	
	Arts	23	32%	
	WID/GAD	21	29%	
	Environment work	20	27%	
	Library development	19	26%	
	Nutrition education	16	22%	
	Working with NGO(s)	15	21%	
	World Wise Schools/ Correspondence Match	14	19%	
	Information and communications technology (ICT)	13	18%	
	Working with special groups (e.g., disabled, elderly, ethnic minorities, orphans)	12	16%	
	Literacy	11	15%	
	HIV/AIDS	8	11%	
	Rural development	7	10%	

			_
Business advertising	6	8%	
Microenterprise development	6	8%	
Urban development/municipal development	4	5%	
Other: Please specify	4	5%	
Income generation	3	4%	
Biodiversity conservation	2	3%	
Child survival	1	1%	
Community food security (production/marketing)			
Household food security			
Natural resources management			
Water and sanitation			
Total			73

Percents may total to more than 100% since Volunteers were asked to "Mark all that apply."

C5: Which of the following do your secondary activities include? Other (specify)



C5: No Secondary Activities

		Percent	Number
C5.NONE	No	95%	75
	Yes, I have no secondary activities	5%	4
	Total	100%	79

C6: Hours Spent on Secondary Activities During Average Work Week

	None	1-10 hrs	11-20 hrs	21-30 hrs	31-40 hrs	More than 40 hrs	Total
C6Hrs6grp		66%	28%	5%		1%	76

C6. How many hours do you spend on secondary activities during an average work week?

	All Volunteers	Average	Lowest reported	Highest reported	Did not answer
C6	79	11.0	1	58	3

C7: How personally satisfying is your --?

	Not at all 1	2	3	4	Exceptionally 5	Total
Primary assignment	9%	20%	25%	32%	14%	79
Secondary project/activities	3%	8%	24%	52%	13%	75

D. Training for Peace Corps Assignment

This section reports Volunteers' assessments of the effectiveness of their Pre-Service Training and In-Service Training at post. In-Service Training (IST) includes: Reconnect; Technical IST; Mid-Service and Close of Service conferences; project management/leadership conferences; and other post-sponsored training sessions.

D1: (PCVs at post 18 months or less) How effective was your Pre-Service Training (PST) in preparing you to--

					3(2)	1 1 1 3 7 1 1	
	Not effective	Poor	Adequate	Effective	Very Effective	NA/No training	Total
Manage cultural differences	2%	4%	35%	45%	14%		49
Deal with adjustment issues		6%	39%	47%	8%		49
Work with							
counterparts/community	2%	29%	43%	16%	10%		49
partners							
Use language needed in	2%	10%	27%	35%	23%	2%	48
work and social interactions	2 /0	10 /6	21 70	33 /6	2370	2 /0	40
Perform technical aspects of	6%	18%	47%	27%	2%		49
your work	0 78	10 /6	47 70	21 /0	270		43
Work on your project goals		8%	42%	40%	10%		48
and objectives		0 /0	42 /0	40 /0	1076		40
Conduct a participatory							
community needs		8%	47%	33%	12%		49
assessment (e.g., PACA)							
Monitor your project goals		20%	35%	37%	8%		49
and outcomes		20 /6	33 /6	37 /6	070		43
Maintain your physical health	4%	12%	35%	37%	12%		49
Maintain your	00/	0.40/	070/	070/	400/		40
mental/emotional health	2%	24%	37%	27%	10%		49
Maintain your personal safety			<u> </u>	4			
and security			6%	47%	45%	2%	49

D5: How effective was your In-Service Training (IST) in preparing you to--

	Not effective	Poor	Adequate	Effective	Very Effective	NA/No training	Total
Manage cultural differences	5%	15%	41%	24%	8%	6%	78
Deal with adjustment issues	3%	14%	41%	29%	6%	6%	78
Build and strengthen working relationships with counterparts/community partners	9%	22%	33%	24%	8%	4%	78
Use language needed in work and social interactions	10%	17%	31%	13%	4%	25%	77
Perform technical aspects of your work	8%	23%	41%	15%	5%	8%	78
Work on your project goals and objectives	5%	18%	37%	24%	12%	4%	78
Conduct a participatory community needs assessment (e.g.,PACA)	6%	13%	44%	14%	6%	17%	78
Monitor project goals and outcomes	5%	8%	41%	29%	10%	6%	78
Maintain your physical health	5%	18%	31%	13%	12%	22%	78
Maintain your mental/emotional health	10%	15%	35%	15%	5%	19%	78
Maintain your personal safety and security	4%	6%	33%	17%	19%	21%	78

D8: Did you have this skill before joining the Peace Corps?

	No/ No answer	Yes	Total			
Skills specific to my assignment	19	60	79			
Assessing community needs	54	24	78			
Organizing/implementing community activities	24	55	79			
Building capacity of local organizations	51	28	79			
Monitoring, reporting, and evaluating my work	21	58	79			
Designing and implementing training sessions	32	47	79			

D8: Is the skill needed for your Peace Corps work?

	No/ No answer	Yes	Total
Skills specific to my assignment	3	74	77
Assessing community needs	7	71	78
Organizing/implementing community activities	4	74	78
Building capacity of local organizations	14	63	77
Monitoring, reporting, and evaluating my work	1	76	77
Designing and implementing training sessions	9	69	78

D8: Have you had adequate Peace Corps training to acquire the skill?

	•		
	No/ No answer	Yes	Total
Skills specific to my assignment	17	36	53
Assessing community needs	13	60	73
Organizing/implementing community activities	16	46	62
Building capacity of local organizations	39	31	70
Monitoring, reporting, and evaluating my work	9	54	63
Designing and implementing training sessions	40	26	66

E. Volunteer Assignment Goals and Impact

This section reports Volunteers' self-assessments of their impact on the individuals and organizations in the communities in which they serve. At the end of this section, Volunteers' third goal activities, participation in Coverdell World Wise School/Correspondence Match (CWWS/CM) and use of Peace Corps resources to support their work are reported in questions.

E1: To what extent does your Volunteer work assignment address the following?

E1: 10	E1: To what extent does your Volunteer work assignment address the following?						-
	Not at all 1	2	3	4	Exceptionally 5	NA	Total
Meets the objectives of the project plan	4%	13%	35%	32%	16%		79
Builds local capacity for sustainability	5%	25%	46%	14%	10%		79
Involves local people in planning and implementing activities	5%	16%	37%	30%	11%		79
Complements other local development activities	17%	25%	31%	17%	6%	4%	77
Transfers skills to host country individuals and organizations	1%	6%	40%	38%	14%		78
Mobilizes host country nationals (HCNs) to volunteer	16%	25%	32%	16%	9%	1%	79
Helps promote a better understanding of Americans on the part of the peoples served (goal 2)		3%	18%	37%	42%	1%	79
Helps promote a better understanding of other peoples on the part of Americans (goal 3)	3%	4%	32%	28%	32%	3%	79

E2: To what extent does your host community--?

	Not at all 1	2	3	4	Exceptionally 5	NA	Total
Need the assistance that you provided		3%	17%	47%	33%		30
Want the assistance that you provided		17%	37%	33%	13%		30

E3: How much impact does your assignment have on the capacities of your host counterparts/community partners?

	None 1	2	3	4	Exceptional 5	NA	Total
Ability to access information (e.g., library, Internet, etc.)	13%	24%	34%	25%	4%		79
Leadership skills	5%	14%	33%	38%	10%		79
Planning and management	3%	16%	25%	48%	8%		79
Problem solving/critical thinking	4%	18%	34%	34%	10%		79
Self-esteem	3%	15%	27%	38%	16%	1%	79
Technical skills	9%	19%	46%	23%	3%	1%	79
Use of local resources	13%	22%	42%	16%	6%	1%	79
Use of external resources (e.g., grants, international NGOs)	16%	27%	23%	29%	3%	3%	79
Better understanding of Americans		4%	8%	37%	51%		78
Other: Please specify below	7%	4%	4%	11%	11%	64%	28

E3: How much impact does your assignment have on the capacities of your host counterparts/community partners? Other (specify)

		Column N %	Count	Row N %	
E3_OTHER	Open-ended results. Not responsive to request.	Column N %	Count	Row N %	
	Total		79	100%	

E4: How much impact does your assignment have on the capacities of your host individuals with whom you work?

	None 1	2	3	4	Exceptional 5	NA	Total
Ability to access information (e.g., library, Internet, etc.)	5%	22%	42%	17%	12%	3%	78
Leadership skills	6%	12%	29%	35%	15%	3%	78
Planning and management	8%	17%	45%	24%	4%	3%	78
Problem solving/critical thinking	3%	10%	35%	36%	15%	1%	78
Self-esteem	1%	4%	22%	44%	27%	3%	78
Technical skills	10%	17%	54%	12%	5%	3%	78
Use of local resources	14%	28%	29%	22%	4%	3%	78
Use of external resources (e.g., grants, international NGOs)	32%	28%	23%	12%	3%	3%	78
Better understanding of Americans		3%	8%	29%	61%		77
Other: Please specify below		4%	4%	15%	11%	67%	27

E4: How much impact does your assignment have on the capacities of your host individuals with whom you work? Other (specify)

-	(opeon	**		_
		Column N %	Count	Row N %
E4_OTHER	Open-ended results. Not responsive to request.			
	Total		79	100%

E5: To what extent does your assignment enhance the capacities of organizations with whom you work?

	None 1	2	3	4	Exceptional 5	NA	Total
Identifying and prioritizing organizational needs	18%	20%	37%	22%	1%	3%	79
Leadership	19%	19%	38%	20%	1%	3%	79
Management	19%	28%	30%	18%	3%	3%	79
Monitoring and evaluation	16%	27%	38%	16%		3%	79
Planning and implementing organizational activities	10%	20%	27%	32%	9%	3%	79
Teamwork/participatory decision-making	11%	22%	35%	24%	5%	3%	79
Use of local resources	14%	26%	42%	16%	1%	1%	77
Ability to mobilize, manage, and sustain local volunteers	23%	24%	37%	10%	3%	4%	79
Other: Please specify below			9%	5%		86%	22

E5: To what extent does your assignment enhance the capacities of organizations with whom you work? Other (specify)

	at extent deed year deelgent enhance the capacit	nee er er gameaneme min	· ····································	Guioi (Gpoony)
-		Column N %	Count	Row N %
E5_OTHER	Open-ended results. Not responsive to request.			
LO_OTTILIX				
		1		
	Total		79	100%

E6: How effective have you been in transferring knowledge and skills to help the following persons or groups build their capacities?

	Not at all 1	2	3	4	Exceptionally 5	NA	Total
Your counterpart/community partner	6%	17%	26%	31%	19%	1%	78
Another institution/organization	10%	35%	32%	17%	4%	3%	78
Members of your host community	3%	18%	35%	31%	14%		78
Other: Please specify below			8%	12%	17%	62%	24

E7: To what extent have HC individuals gained a better understanding of Americans? Includes "Too early to tell."

	Not at all	Minimally	Moderately	Considerably	Exceptionally	Too early to tell	Total
E7	0%	1%	16%	57%	24%	1%	79

E7: To what extent have HC individuals gained a better understanding of Americans? Excludes "Too early to tell."

	Not at all	Minimally	Moderately	Considerably	Exceptionally	Total
E7		1%	17%	58%	24%	78

E9. In which of the following third goal activities have you participated during your PC service?

		PCV Responses	% Doing This	Total PCVs Responding
\$E9Goal3Acts	Electronic updates	73	94%	
	Personal website or blog	48	62%	
	Hosting American visitors	38	49%	
	Hard copy/paper update	31	40%	
	Enrollment in the CWWS/CMS program	28	36%	
	Pen pal program/letter exchange	18	23%	
	While on home leave, spoke at a school or community group	7	9%	
	Podcasted/created a slide show or video posted online	5	6%	
	Peace Corps Week activities	3	4%	
	Other please specify	3	4%	
	Total			78

Percents may total to more than 100% since Volunteers were asked to "Mark all that apply."

E9: When asked about third goal activities, Volunteer answered "No involvement in third goal activities."

	Have done third goal activities	No third goal activities	Total
Peace Corps' third goal is to "help promote a better understanding of other peoples on the part of Americans." In which of the following third goal activities, including your contact with family and friends, have you participated during your Peace Corps	99%	1%	79

E10: Would you recommend participation in the CWWS CMS to other Volunteers?

	I have not participated in	I have participated in CWWS/CM & would	I have participated in CWWS/CM and would	
	CWWS/CM.	recommend it	NOT recommend it	Total
E10	60%	36%	4%	75

E11: To what extent have Americans gained a better understanding of HCNs? Includes "Too early to tell."

	Not at all	Minimally	Moderately	Considerably	Exceptionally	Too early to tell	Total
E11	0%	4%	25%	54%	14%	3%	79

E11: To what extent have Americans gained a better understanding of HCNs? Excludes "Too early to tell."

	Not at all	Minimally	Moderately	Considerably	Exceptionally	Total
E11		4%	26%	56%	14%	77


E12: Which of the following resources have been useful to you in your third goal activities?

	Yes
Coverdell World Wise Schools staff (Useful)	20
Contact with other Peace Corps staff in Washington, D.C. (Useful)	9
Information at staging (Useful)	28
Information from your post sent to you before departure (Useful)	40
Internet (Useful)	66
Invitation kits (Useful)	38
Material in staging packet (Useful)	33
Peace Corps staff at post (e.g., World Wise School contact) (Useful)	25
Recruiting (Useful)	16
Resources available from Coverdell World Wise Schools (Useful)	7
Resources available on Peace Corps website (e.g., third goal section) (Useful)	23
Training on third goal (Useful)	15
Other: Please specify below (Useful)	3

E12: Which of the following resources would/will be helpful to you in your third goal activities?

	Yes
Coverdell World Wise Schools staff (Would be helpful)	20
Contact with other Peace Corps staff in Washington, D.C. (Would be helpful)	19
Information at staging (Would be helpful)	10
Information from your post sent to you before departure (Would be helpful)	12
Internet (Would be helpful)	8
Invitation kits (Would be helpful)	5
Material in staging packet (Would be helpful)	4
Peace Corps staff at post (e.g., World Wise School contact) (Would be helpful)	9
Recruiting (Would be helpful)	6
Resources available from Coverdell World Wise Schools(Would be helpful)	17
Resources available on Peace Corps website (e.g., third goal section) (Would be helpful)	22
Training on third goal (Would be helpful)	26
Other: Please specify below (Would/will be helpful)	2

E12: Other useful/helpful resources? Other (specify)



E13: Do you know about the Peace Corps Partnership Program (PCPP)?

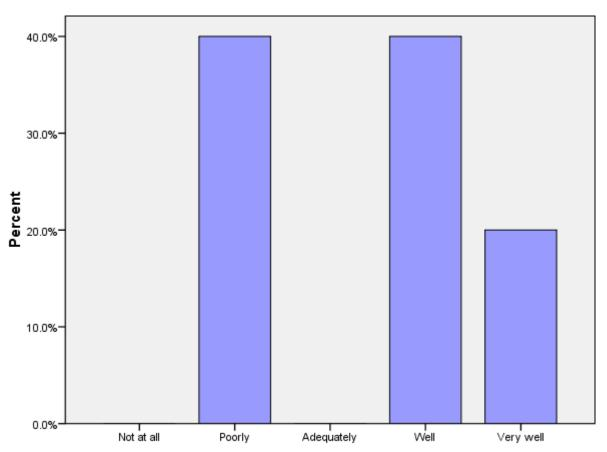
	No	Yes, but I haven't used it.	Yes, I have used it.	Total
E13	10%	67%	23%	79

F. Peace Corps Support

This section reports Volunteers' assessments of in-country Peace Corps.

F1 (PCVs at post 9+ months): How prepared for your arrival were the host people with whom you work?

-	Not at all	Poorly	Adequately	Well	Very well	Total
F1		40%		40%	20%	10



F1: When you arrived at your community, how prepared for your arrival were the host people with whom you work?

F2: How satisfied are you with the health care you received from your PCMO(s)?

	Not at all	Minimally	Adequately	Considerably	Exceptionally	Not Used	Total
F2		12%	32%	31%	25%		77

F3: How satisfied are you with the following support provided by in-country PC staff?

. c c c c c c c c							
	Not at all 1	2	3	4	Completely 5	NA	Total
Administrative/logistical	1%	12%	36%	33%	18%		78
Cross-cultural	5%	13%	23%	49%	10%		78
Emotional	6%	19%	32%	28%	8%	6%	78
Feedback on my work reports	9%	24%	29%	21%	9%	8%	78
Job assignment	10%	18%	22%	29%	19%	1%	77
Language learning	4%	6%	32%	45%	12%	1%	78
Medical	4%	6%	31%	32%	27%		78
Safety and security		3%	12%	28%	58%		78
Site selection/preparation	9%	17%	24%	31%	19%		78
Technical skills	10%	14%	44%	22%	9%	1%	78

F4: How satisfied are you with the Peace Corps allocation of time and resources to mental

health/adjustment issues?

	Not at all satisfied	2	3	4	Completely satisfied 5	Total
F4	6%	17%	40%	31%	6%	78

F5: What level of PC support have you received to help cope with stress from issues such as HIV/AIDS, food insecurity, etc. in your community? (Including PCVs w/no need for support)

	No support	Minimal support	Adequate support	Considerable support	Exceptional support	NA / I have no need for support	Total
F5	1%	13%	36%	9%	3%	38%	77

F5: What level of PC support have you received to help cope with stress from issues such as HIV/AIDS, food insecurity, etc. in your community? (Excluding PCVs w/no need for support)

	No support	Minimal support	Adequate support	Considerable support	Exceptional support	Total
F5	2%	21%	58%	15%	4%	48

F6: How would you rate your interaction with the Country Director in terms of the following?

	Not adequate	Adequate	Total
Responsiveness to my issues	3%	97%	73
Informative content	4%	96%	71
My comfort level discussing issues	10%	90%	73
Adequacy of visits	20%	80%	69

F6b: How would you rate your interaction with the PTO/SRPTC in terms of the following?

	Not adequate	Adequate	Total
Responsiveness to my issues	17%	83%	75
Informative content	18%	82%	72
My comfort level discussing issues	26%	74%	73
Adequacy of visits	24%	76%	71

F6c: How would you rate your interaction with the APCD/Program Manager in terms of the following?

	Not adequate	Adequate	Total
Responsiveness to my issues	25%	75%	76
Informative content	23%	77%	75
My comfort level discussing issues	35%	65%	75
Adequacy of visits	26%	74%	73

F6d: How would you rate your interaction with the PCMO in terms of the following?

	Not adequate	Adequate	Total
Responsiveness to my issues	8%	92%	75
Informative content	16%	84%	74
My comfort level discussing issues	16%	84%	74
Adequacy of visits	13%	87%	69

F6e: How would you rate your interaction with the Safety and Security Coordinator in terms of the following?

	Not adequate	Adequate	Total
Responsiveness to my issues	3%	97%	77
Informative content	1%	99%	76
My comfort level discussing issues	1%	99%	76
Adequacy of visits	11%	89%	71

F6f: How would you rate your interaction with the Training Manager in terms of the following?

	Not adequate	Adequate	Total
Responsiveness to my issues	5%	95%	75
Informative content	8%	92%	75
My comfort level discussing issues	8%	92%	75
Adequacy of visits	14%	86%	70

F6g: How would you rate your interaction with administrative staff in terms of the following?

	Not adequate	Adequate	Total
Responsiveness to my issues	7%	93%	76
Informative content	5%	95%	75
My comfort level discussing issues	7%	93%	75
Adequacy of visits	14%	86%	69

F6h: How would you rate your interaction with other post staff (please specify) in terms of the following?

	Not adequate	Adequate	Total
Responsiveness to my issues	50%	50%	10
Informative content	44%	56%	9
My comfort level discussing issues	40%	60%	10
Adequacy of visits	33%	67%	9

F7: To what extent is your CD aware of Volunteer issues and concerns through interactions with Volunteers?

	Not at all	Minimally	Adequately	Considerably	Completely	Total
F7	4%	9%	26%	47%	14%	78

F8: What is the most effective way you use to communicate with PC staff?

Most effective	Cellphone (voice)	60%	47
	Text messaging	19%	15
	Email/ Internet	10%	8
	In-person visits	9%	7
	Letters	1%	1
	Other. Please specify		
	Telephone not at residence or work		
	Telephone at residence or work		
	CB radio		
	Total	100%	78

F8: What is the second most effective way you use to communicate with PC staff?

Second most effective	Text messaging	36%	28
	Email/ Internet	29%	23
	Cellphone (voice)	22%	17
	In-person visits	10%	8
	Telephone at residence or work	1%	1
	Letters	1%	1
	Other. Please specify		
	Telephone not at residence or work		
	CB radio		
	Total	100%	78

F8: What is the third most effective way you use to communicate with PC staff?

(C11_THREE) Third most effective	Email/ Internet	45%	35
	In-person visits	19%	15
	Text messaging	18%	14
	Cellphone (voice)	14%	11
	Letters	4%	3
	Other. Please specify		
	Telephone not at residence or work		
	Telephone at residence or work		
	CB radio		
	Total	100%	78

F9: How do you rate the effectiveness of your communication resources for contacting in-country PC staff?

	Very poor	Poor	Adequate	Good Excellent		Total
F9		1%	22%	36%	41%	78

G. Your Safety and Security

This section reports on how safe and informed about their safety Volunteers feel. Their experiences with reported and unreported crimes are summarized.

G1: How safe do you feel ...?

	Not at All Safe	Often Safe	Adequately Safe	Usually Safe	Very Safe	Total
Where you live		3%	12%	33%	53%	76
Where you work		5%	4%	21%	70%	76
When you travel in-country	1%	16%	39%	30%	13%	76
City where main Peace Corps office is located	1%	13%	26%	42%	17%	76

G2: Please indicate the number of times you experienced the following types of discrimination/harassment.

	Never	Once	2-5 times	6-10 times	11-25 times	26+ times	Total
Age	73.8%	1.6%	14.8%	3.3%	4.9%	1.6%	61
Anti-American	67.7%	15.4%	10.8%	1.5%	1.5%	3.1%	65
Disability	100.0%						63
Gender	52.7%	5.5%	10.9%	9.1%	9.1%	12.7%	55
Racial/color	88.5%	1.6%	1.6%	1.6%		6.6%	61
Religious	85.7%	9.5%	1.6%		1.6%	1.6%	63
Sexual (verbal)	53.3%	5.0%	20.0%	3.3%	3.3%	15.0%	60
Sexual (physical)	63.1%	21.5%	10.8%	3.1%	1.5%		65
Sexual orientation	96.7%	3.3%					60

G2: Please indicate the number of times you reported discrimination/harassment events to PC.

	Never	Once	2-5 times	6-10 times	11-25 times	26+ times	Total
Age	100.0%						19
Anti-American	86.4%	13.6%					22
Disability	100.0%						1
Gender	96.9%	3.1%					32
Racial/color	88.9%	11.1%					9
Religious	88.9%	11.1%					9
Sexual (verbal)	62.9%	20.0%	17.1%				35
Sexual (physical)	50.0%	29.2%	20.8%				24
Sexual orientation	100.0%						3

G3: Please indicate the number of times you experienced the following types of crimes.

					0 71		
	Never	Once	2-5 times	6-10 times	11-25 times	26+ times	Total
Burglary	95.3%	3.1%	1.6%				64
Theft	79.7%	18.8%	1.6%				64
Robbery	96.8%	3.2%					63
Physical assault	85.7%	11.1%	3.2%				63
Aggravated assault	96.8%	3.2%					62
Sexual assault	92.2%	6.2%	1.6%				64
Rape	100.0%						60

G3: Please indicate the number of times you reported the following crimes to Peace Corps.

	Never	Once	2-5 times	6-10 times	11-25 times	26+ times	Total
Burglary	50.0%	50.0%					4
Theft	23.1%	69.2%	7.7%				13
Robbery	33.3%	66.7%					3
Physical assault	50.0%	30.0%	20.0%				10
Aggravated assault	66.7%	33.3%					3
Sexual assault	40.0%	40.0%	20.0%				5
Rape	100.0%						2

G4a: If you did not report your experience with burglary, please your reason(s) for not reporting.

		PCV Responses	% Reason Not Rptd	Total PCVs Responding
\$NoRpBurg	I felt it was too minor or common to report	1	50%	
	Concerns of a possible breach in confidentiality	1	50%	
	I did not think the PC could help			
	I believed it could result in changing sites			
	Reporting might result in disciplinary action against me			
	It might hurt my relationship with the community			
	Other			
	Total			2

^{*}Percents may total to more than 100% since Volunteers were asked to "mark all that apply."

G4b: If you did not report your experience with theft, please your reason(s) for not reporting.

		PCV Responses	% Reason Not Rptd	Total PCVs Responding
\$NoRpTheft	I felt it was too minor or common to report	3	60%	
	I did not think the PC could help	2	40%	
	Other	2	40%	
	Concerns of a possible breach in confidentiality	1	20%	
	It might hurt my relationship with the community	1	20%	
	I believed it could result in changing sites			
	Reporting might result in disciplinary action against me			
	Total			5

^{*}Percents may total to more than 100% since Volunteers were asked to "mark all that apply."

G4c: If you did not report your experience with robbery, please your reason(s) for not reporting.

		PCV Responses	% Reason Not Rptd	Total PCVs Responding
\$NoRpRobb	Concerns of a possible breach in confidentiality I did not think the PC could help	1	100%	
	I believed it could result in changing sites			
	I felt it was too minor or common to report			
	Reporting might result in disciplinary action against me			
	It might hurt my relationship with the community			
	Other			
	Total			1

^{*}Percents may total to more than 100% since Volunteers were asked to "mark all that apply."

G4d: If you did not report your experience with physical assault, please your reason(s) for not reporting.

		PCV Responses	% Reason Not Rptd	Total PCVs Responding
\$NoRpPhAs	I did not think the PC could help	3	50%	
	I felt it was too minor or common to report	3	50%	
	Concerns of a possible breach in confidentiality	1	17%	
	It might hurt my relationship with the community	1	17%	
	I believed it could result in changing sites			
	Reporting might result in disciplinary action against me			
	Other			
	Total			6

^{*}Percents may total to more than 100% since Volunteers were asked to "mark all that apply."

G4: If you did not report your experience with aggravated assault, please your reason(s) for not reporting.

		oporang.		
		PCV Responses	% Reason Not Rptd	Total PCVs Responding
\$NoRpAgAs	Concerns of a possible breach in confidentiality	1	50%	
	It might hurt my relationship with the community	1	50%	
	I did not think the PC could help			
	I believed it could result in changing sites			
	I felt it was too minor or common to report			
	Reporting might result in disciplinary action against me			
i	Other			
	Total			2

^{*}Percents may total to more than 100% since Volunteers were asked to "mark all that apply."

G4e: If you did not report your experience with sexual assault, please your reason(s) for not reporting.

		oporting.		
		PCV Responses	% Reason Not Rptd	Total PCVs Responding
\$NoRpSxAs	I did not think the PC could help	1	25%	
	I felt it was too minor or common to report	1	25%	
	Concerns of a possible breach in confidentiality	1	25%	
	Other	1	25%	
	I believed it could result in changing sites			
	Reporting might result in disciplinary action against me			
	It might hurt my relationship with the community			
	Total			4

^{*}Percents may total to more than 100% since Volunteers were asked to "mark all that apply."

G4f: If you did not report your experience with rape, please your reason(s) for not reporting.

		,,,,,,,,,,,,,,,,,,,,,,,,,,,,,,,,,,,,,,,	(-,	
		PCV Responses	% Reason Not Rptd	Total PCVs Responding
\$NoRpRape	Concerns of a possible breach in confidentiality I did not think the PC could help	1	100%	
	I believed it could result in changing sites			
	I felt it was too minor or common to report			
	Reporting might result in disciplinary action against me			
	It might hurt my relationship with the community			
	Other			
	Total			1

^{*}Percents may total to more than 100% since Volunteers were asked to "mark all that apply."

H. Volunteers Working in HIV/AIDS

This section reports Volunteers' involvement in HIV/AIDS and their perceived effectiveness of their HIV/AIDS related activities.

H1: Which of the following best describes your involvement in HIV/AIDS activities?

		HIV/AIDS work is	Involved in HIV/AIDS efforts,		
	HIV/AIDS work is	part of my	not	Not involved in	
	my primary	secondary	primary/secondary	any HIV/AIDS	
	assignment.	activities.	work	related activities	Total
H1		8%	21%	71%	76

H2: How well has PC training prepared you to undertake your HIV/AIDS activities?

	Not at all	Poorly	Adequately	Well	Very well	NA	Total
H2	5%	18%	36%	18%	14%	9%	22

H3: In working with HC individuals or groups, how would you rate the effectiveness of your specific HIV/AIDS activities? (Including the "Don't Know" responses)

	Seldom effective	Sometimes effective	Often effective	Almost always effective	Don't know	Total
НЗ	9%	36%	27%		27%	22

H3: In working with HC individuals or groups, how would you rate the effectiveness of your specific HIV/AIDS activities? (Excluding the "Don't Know" responses)

	Seldom effective	Sometimes effective	Often effective	Almost always effective	Total
H3	12%	50%	38%		16

I. Your Life in the Peace Corps

This section reports on Volunteers' descriptions of and adjustments to their living conditions, including stress factors and how Volunteers cope with stress.

I1: Have you lived with a host country individual or family?

	N 12 1 21	Yes, I lived with a		V 1 11 1 :	
	Never lived with a	host country	Yes, in my	Yes, both during	
	host country	individual or family	community (not	PST and later in	
	individual or family	only	during PST).	my community.	Total
l1			3%	97%	75

12: How often do you interact with HCNs in community/family social events?

	Daily	Several times a	Weekly	Several times a	Monthly	Less than once a	Total
12	39%	22%	12%	14%	9%	3%	76

I3: How well can you communicate in the language used by most people in your community?

	Not at all	Poorly	Adequately	Well	Very well	Total
13	3%	16%	46%	28%	8%	76

14: Do you have the following at your worksite?

	Never	Sometimes or more often	Total
Electricity	1%	99%	76
Running water	31%	69%	75

14: Do you have the following at your residence?

	Never	Sometimes or more often	Total
Electricity		100%	73
Running water	5%	95%	74

I5: How well do your PC experiences match the expectations you had before you became a Volunteer?

	Not at all	Minimally	Moderately	Considerably	Exceptionally	Total
l5	5%	14%	38%	38%	4%	76

17: To what extent do the following create stress and/or emotional health issues for you?

	Not at all stressful 1	2	3	4	Exceptionally stressful 5	NA	Total
Cultural issues	7%	14%	32%	33%	14%		76
Dealing with violence in country (e.g., civil unrest, domestic violence, corporal punishment)	38%	37%	12%	7%	3%	4%	76
Health/medical problems	12%	46%	22%	14%	4%	1%	76
Issues including family, friends, loved ones in U.S.	11%	33%	32%	14%	9%	1%	76
Isolation/loneliness	14%	26%	30%	21%	8%		76
Local language	9%	39%	29%	13%	9%		76
Primary assignment	9%	16%	28%	34%	13%		76
Romantic relationships in- country	41%	20%	13%	1%	7%	18%	76
Interactions with other Volunteers	34%	32%	21%	11%	3%		76
Interactions with PC Staff	29%	36%	18%	8%	8%	1%	76
Safety and security	30%	47%	14%	4%	3%	1%	76
Other: Please specify below	7%	7%		27%	20%	40%	15

18: Please mark all of the typical ways in which you cope with stress.

		PCV Responses	% Using This Stress Reducer	Total PCVs Responding
\$I8LessStress	Pursue personal hobbies	63	84%	
	Talk with friends and family in US	59	79%	
	Talk with PCVs outside my community	55	73%	
	Leave the community for a time	55	73%	
	Get involved in other projects	50	67%	
	Talk with PCVs in my community	46	61%	
	Do sports	42	56%	
	Pray	32	43%	
	Talk with co-workers or friends (not PCVs)	26	35%	
	Talk with PC in-country staff	20	27%	
	Talk with my host family	14	19%	
	Do other activity (specify)	11	15%	
	Meditate	10	13%	
	Talk with Office of Special Services staff	2	3%	
	Total			75

^{*}Percents total to more than 100% since Volunteers were asked to "mark all that apply."

18: Others I talk with to reduce stress

		Percent	Number
Oper 18.OTHRS.TEXT	n-ended results. Not responsive to request.		
_			I
	Total	100%	79

18: Other activities to reduce stress



I8: When asked about ways of coping with stress, Volunteers who answered "No stress"

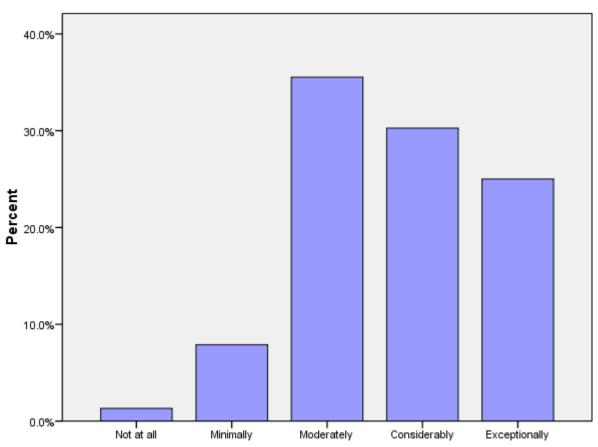
	No	Yes, I have no stress	Total
I8.NOSTRESS	99%	1%	79

J. Overall Assessment of Peace Corps Service

This section reports Volunteers' level of satisfaction with their Peace Corps service and their expectations about completing their service.

J1a: How personally rewarding do you find your overall Peace Corps service?

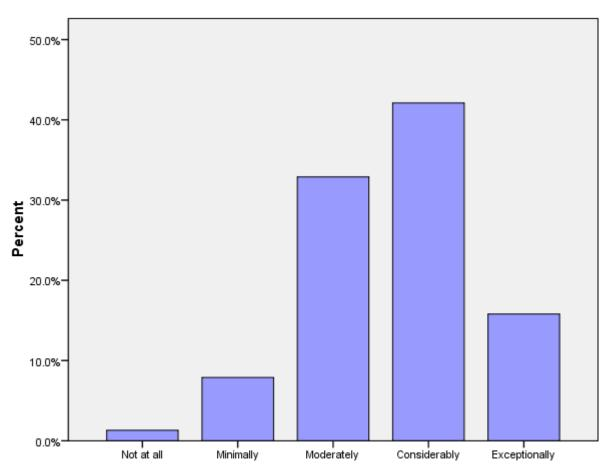
	Not at all	Minimally	Moderately	Considerably	Exceptionally	Total
J1A	1%	8%	36%	30%	25%	76



J1a: How personally rewarding do you find your overall Peace Corps service?

J1b: How personally rewarding do you find your community involvement?

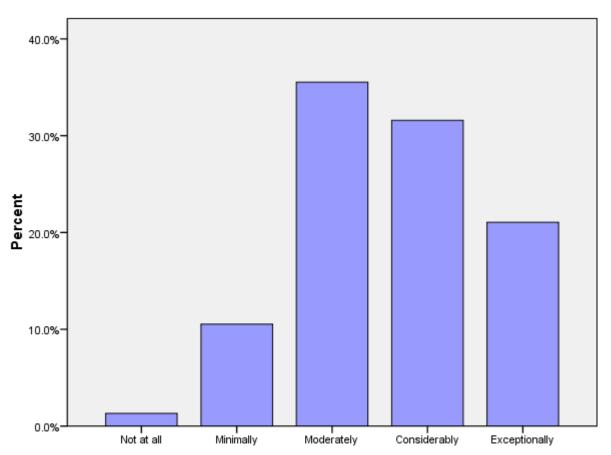
	Not at all	Minimally	Moderately	Considerably	Exceptionally	Total
J1B	1%	8%	33%	42%	16%	76



J1b: How personally rewarding do you find your community involvement?

J1c: How personally rewarding do you find your experience with other Volunteers?

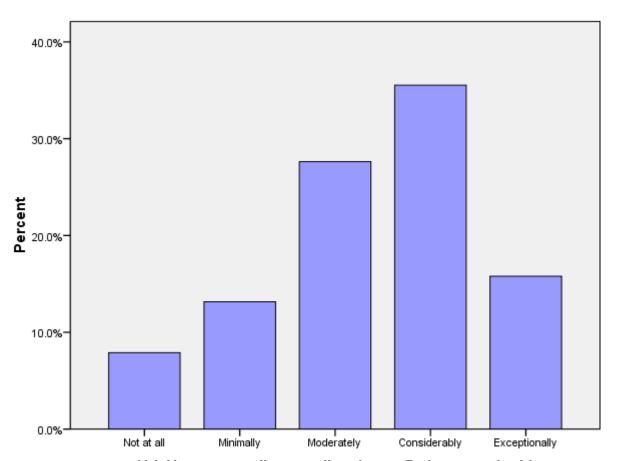
	Not at all	Minimally	Moderately	Considerably	Exceptionally	Total
J1C	1%	11%	36%	32%	21%	76



J1c: How personally rewarding do you find your experience with other Volunteers?

J1d: How personally rewarding do you find your work with counterparts/community partners?

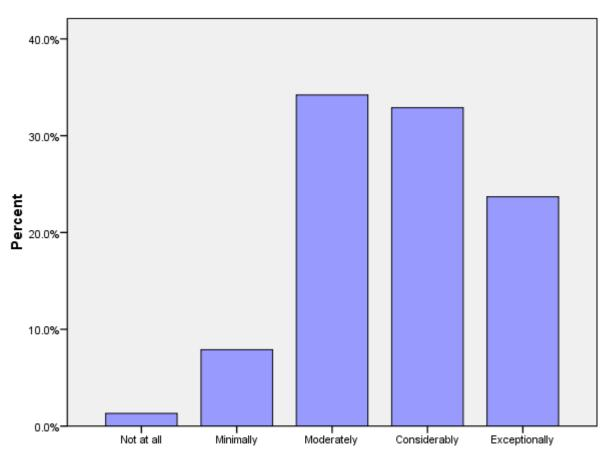
	Not at all	Minimally	Moderately	Considerably	Exceptionally	Total
J1D	8%	13%	28%	36%	16%	76



J1d: How personally rewarding do you find your work with counterparts/community partners?

J1e: How personally rewarding do you find your experience with other HCNs?

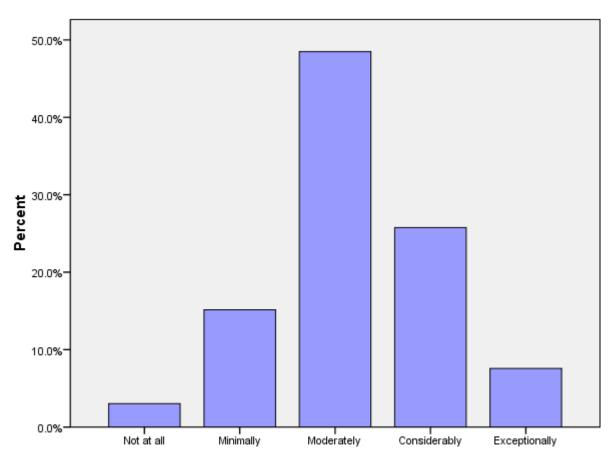
	Not at all	Minimally	Moderately	Considerably	Exceptionally	Total
J1E	1%	8%	34%	33%	24%	76



J1e: How personally rewarding do you find your experience with other HCNs?

J2a (PCVs at post 9 months+ months): Please rate how well you think you achieved Goal 1.

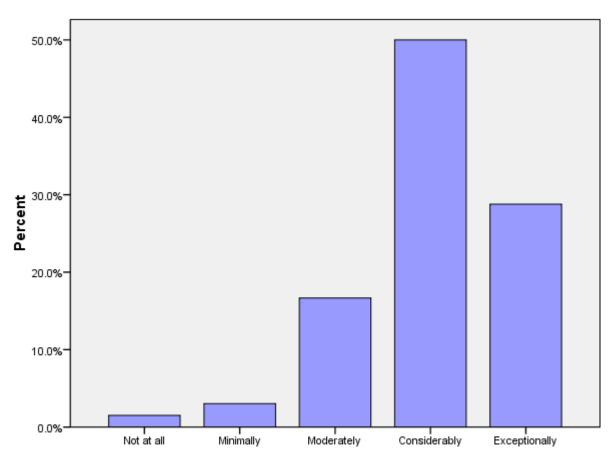
	Not at all	Minimally	Moderately	Considerably	Exceptionally	Total
J2A	3%	15%	48%	26%	8%	66



J2a (PCVs at post 9 months+ months): Rate how well you think you achieved Goal 1.

J2b: (PCVs at post 9 months+ months): Please rate how well you think you achieved Goal 2.

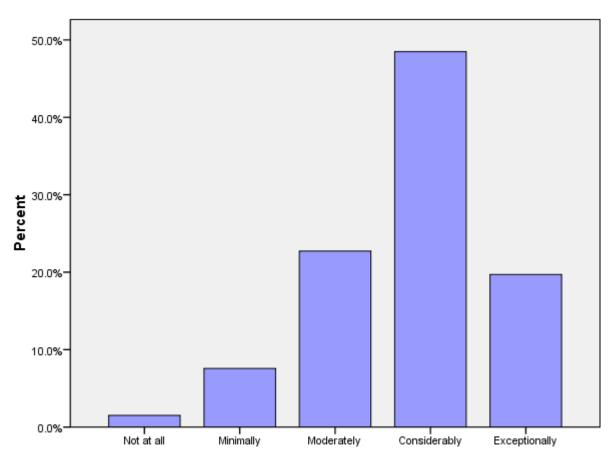
	Not at all	Minimally	Moderately	Considerably	Exceptionally	Total
J2B	2%	3%	17%	50%	29%	66



J2b (PCVs at post 9 months+ months): Rate how well you think you achieved Goal 2.

J2c (PCVs at post 9 months+ months): Please rate how well you think you achieved Goal 3.

	Not at all	Minimally	Moderately	Considerably	Exceptionally	Total
J2C	2%	8%	23%	48%	20%	66



J2c (PCVs at post 9 months+ months): Please rate how well you think you achieved Goal 3.

J3: Today, would you make the same decision to join the Peace Corps?

	No	Not likely	Possibly	Probably	Definitely	Total
J3	1%	4%	8%	31%	56%	75

J4: Would you recommend Peace Corps service to others you think are qualified?

	No	Not likely	Possibly	Probably	Definitely	Total
J4	3%	1%	11%	25%	60%	75

J5: Do you intend to complete your Peace Corps service?

	No	Not sure	Yes	Might extend	Total
J5	1%	3%	86%	11%	76

J6: Would your host country benefit most if the Peace Corps program was---?

			Refocused/redesig			
	Discontinued	Reduced	ned	Maintained as is	Expanded	Total
J6	3%	8%	50%	27%	12%	74

K. Activities After Peace Corps Service

This section reports on Volunteers' plans for after they have completed their Peace Corps Service.

K1a: What are your plans after your Peace Corps service? Work in government.

Government					
In the U.S.	In your host country	In another country	N		
80%	10%	10%	10		

^{*} Percent of cases was used. Percentages will be greater than 100 since Volunteers were asked to select all that applied.

K1b: What are your plans after your Peace Corps service? Work in the private sector.

Private Sector						
In the U.S.	In your host country	In another country	N			
67%	20%	20%	15			

^{*} Percent of cases was used. Percentages will be greater than 100 since Volunteers were asked to select all that applied.

K1c: What are your plans after your Peace Corps service? Work for an NGO.

NGO					
In the U.S.	In your host country	In another country	N		
83%	17%	25%	12		

^{*} Percent of cases was used. Percentages will be greater than 100 since Volunteers were asked to select all that applied.

K1d: What are your plans after your Peace Corps service? Work for PC Response.

Peace Corps Response						
In the U.S.	In your host country	In another country	N			
50%	17%	50%	6			

^{*} Percent of cases was used. Percentages will be greater than 100 since Volunteers were asked to select all that applied.

K1e: What are your plans after your Peace Corps service? Continue to participate in volunteer activities.

Volunteer Activities					
In the U.S.	In your host country	In another country	N		
87%	17%	26%	23		

^{*} Percent of cases was used. Percentages will be greater than 100 since Volunteers were asked to select all that applied.

K1f: What are your plans after your Peace Corps service? Graduate school/academic credentialing.

Graduate School					
In the U.S.	In your host country	In another country	N		
87%	7%	7%	15		

^{*} Percent of cases was used. Percentages will be greater than 100 since Volunteers were asked to select all that applied.

K1g: What are your plans after your Peace Corps service? Travel.

	Tra	vel	
In the U.S.	In your host country	In another country	N
73%	13%	67%	15

^{*} Percent of cases was used. Percentages will be greater than 100 since Volunteers were asked to select all that applied.

K1h: What are your plans after your Peace Corps service? Other.

Other				
In the U.S. In your host country In another country N				
50%	50%	0%	4	

^{*} Percent of cases was used. Percentages will be greater than 100 since Volunteers were asked to select all that applied.

K2:How prepared do you feel to share your Peace Corps experience and knowledge of your host country with others in the United States when you return?

	Not at all	Minimally	Moderately	Considerably	Total
How prepared do you feel to share your	0%	0%	29%	71%	
Peace Corps experience and					
knowledge of your host country with					
others in the United States when you					28
return?					

K3: How well do you feel Peace Corps has prepared you for life in the U. S. after you return?

	Not at all	Minimally	Moderately	Considerably	Exceptionally	Total
How well do you feel Peace	3%	7%	41%	48%	0%	
Corps has prepared you for life						
in the U.S. after your return?						29

K6: Have your life/career goals changed because of your Peace Corps service?

	No	Yes	Total
Have your life/career goals changed because of your	45%	55%	
Peace Corps service?			29

K7: How well informed are you about the following opportunities for returned Volunteers:

	3 ///			
	Not informed	Somewhat informed	Well informed	N
Peace Corps Response	7%	68%	25%	28
Peace Corps' Fellows/USA program	0%	57%	43%	28
Noncompetitive eligibility	0%	64%	36%	28
RPCV Career Center in Washington, D.C.	7%	75%	18%	28
Returned Volunteer Services	17%	69%	14%	29

K8: How did you first learn about the Fellows/USA program?

	, ou mot roum about the romand,		-
Learn about Fellows/USA	PC Website	54%	
program	Word of mouth	25%	
	From a recruiter	21%	
	At COS Conference	18%	
	At PST	14%	
	At IST	11%	
	University website	11%	
	From staff in the host country's PC office	11%	
	Other	4%	
	Hotline	0%	
	Mid-service mailing from PC	0%	
	At post's information resource center	0%	
	N		28

^{*} Percent of cases was used. Percentages will be greater than 100 since Volunteers were asked to select all that applied.

K9: Which of the following resources do you think will be helpful as you exit Peace Corps service?

	Peace Corps service	•	
K9 Resources	Access to free job bulletins	56%	
	Electronic newsletter with job postings and career advice	48%	
	RPCV Handbook	44%	
	Career Resource Manual	44%	
	RPCV career conferences	44%	
	Applying to federal government with RPCV noncompetitive eligibility	41%	
	List of RPCVs willing to talk to me about their careers	41%	
	Connection with RPCVs through a mentoring program	37%	
	RPCV job search webinars	33%	
	Guide to speaking about my PC service to others (third goal)	30%	
	NOT SURE	22%	
	Self-assessment software (SIGI 3)	15%	
	Other	0%	I.
	N		27

^{*} Percent of cases was used. Percentages will be greater than 100 since Volunteers were asked to select all that applied.

K10: Which of the following third goal (helping promote a better understanding of peoples on the part of Americans) activities do you plan to do when you return to the U. S.?

K10 Third Goal	Continue with volunteerism and service learning	93%	
	Speak to a group of adults about my experience	79%	
	Speak to school age children about my experience	61%	
	Join a RPCV group	50%	
	Participate in PC Week	32%	
	Write stories from my PC service on my own	29%	
	Obtain and use PC third goal resources	25%	
	NOT SURE	18%	
	Write stories from my PC service in conjunction with CWWS	4%	
	Other	0%	
	N		28

^{*} Percent of cases was used. Percentages will be greater than 100 since Volunteers were asked to select all that applied.