

Peace Corps Volunteer 2009 Annual Volunteer Survey

Botswana October 7, 2009

Office of Strategic Information, Research and Planning

Table of Contents

Introduction to the 2009 Annual Volunteer Survey Report	3
Overview of the Post's 2009 Volunteer Survey Respondents	4
A. Applying to the Peace Corps	6
B. Preparation for the Peace Corps	8
C. Your Peace Corps Assignment	
D. Training for Peace Corps Assignment	
E. Volunteer Assignment Goals and Impact	
F. Peace Corps Support	27
G. Your Safety and Security	33
H. Volunteers Working in HIV/AIDS	42
I. Your Life in the Peace Corps	43
J. Overall Assessment of Peace Corps Service	48
K. Activities After Peace Corps Service	57

Introduction to the 2009 Annual Volunteer Survey Report

This country report contains the tables and charts from the Volunteers in your country who completed the 2009 Annual Volunteer Survey (AVS). The results provide a picture of the activities, experiences and views of Peace Corps Volunteers in 2009. The results show areas where Volunteers' needs are met and identify areas where improvements may be needed. The survey was fielded from May through August 2009.

A core set of questions was asked of all Volunteers. For the first time, Volunteers were also asked a series of questions relevant to their time in country:

- Volunteers in country 8 or less months were asked about applying to and preparing for the Peace Corps.
- Volunteers in country 18 or less months were asked about the effectiveness of their preservice training (PST).
- Volunteers in country 19 or more months were asked about their post-service plans, as well as the Peace Corps' resources for their post-service transition.

Tables and graphs are labeled by survey section and the survey question. The tables show the <u>percent</u> of post respondents that selected each choice and the <u>total number</u> of post respondents that answered the question. The number of responses for each question will vary, depending on:

- whether the question was asked of all Volunteers or only the Volunteers in-country a certain number of months and
- how many of the Volunteers who were "eligible" to answer the question did respond.

Most survey questions asked respondents to select only one from a set of choices. The percentages for the "select one" responses add up to 100 percent. Other questions asked Volunteers to "mark all that apply" in situations, for example, where it is likely that respondents are involved in more than one secondary activity. The percentages of the "mark all that apply" responses will total more than 100 percent; each percentage equals the number of respondents selecting that choice divided by the number of respondents who answered the question.

Posts are encouraged to compare these 2009 results with the 2006 and 2008 survey results to note trends and changes over time. Because questions are revised from one survey to the next, a crosswalk between the 2008 and 2009 questions is posted on the OSIRP intranet page under 2009 AVS Reports "Reference Documents." The earlier 2008 survey global, regional and post reports are also posted on the OSIRP Intranet page.

Volunteers' extensive narrative responses to the 29 open-ended questions on the survey are in the post's 2009 Annual Volunteer Survey Open Ended Reponses report. All Volunteers' narrative responses to key questions will be analyzed for global themes and presented in a later report.

The number of surveys for each post includes surveys submitted online by Volunteers and completed paper surveys sent to the Peace Corps headquarters for hand-entry into the online survey system. The final count may include mostly completed partial surveys added to the final dataset after the survey closed.

Overview of the Post's 2009 Volunteer Survey Respondents

This overview presents basic information about the characteristics of Volunteers who completed the 2009 Annual Volunteer Survey at post.

	8 months or less		9 to 18 months		19 months or more		Total	
	Number	Percent	Number	Percent	Number	Percent	Number	Percent
Months3grp	1	1%	40	56%	30	42%	71	100%

Completed Surveys by Months in Country

L1: What is your age?

	20-29	30-49	50+	Total
AGE3grp	58%	19%	22%	67

L2: What is your gender?

	Female	Male	Total	
GENDER	70%	30%	67	

Completed surveys by project.

	Count	Column N %
HIV AIDS Capacity Building	70	100%
Other. Please specify		
Total	70	100%

		Percent	Number
C2	HIV/AIDS	69%	48
	NGO development	16%	11
	Youth development	9%	6
	Community development	4%	3
	Other: Please specify	1%	1
	Other education	1%	1
	Business education/advising		
	Urban & regional planning/municipal development		
	Water sanitation		
	Health extension		
	Forestry/parks		
	Environmental education		
	Teacher training		
	Math/science teaching		
	English teaching		
	Agroforestry		
	Information & communications technology (ICT)		
	Agriculture/fish/livestock		
	Total	100%	70

C2: Which best describes the focus of your primary assignment/work?

C2.TEXT: Which of the following initiatives does your primary work

i	_			
		PERCENT	NUMBER	
Open-ended re C2.TEXT	sults. Not respons	sive to request.		
Total		100%	71	

A. Applying to the Peace Corps

This section reports Volunteers' motivations in applying and accepting a Peace Corps assignment.

	Not Important	Somewhat important	Important	NA	Total
Different culture			100%		1
Work experience			100%		1
Help others			100%		1
International experience			100%		1
Language		100%			1
Personal growth			100%		1
U. S. job market	100%				1
Serve my country	100%				1
Travel/adventure			100%		1
Other: Please specify				100%	1
below				100%	I

A1: How important were the following factors in accepting a PC assignment?

A1_OTHER: How important were the following factors in accepting a PC assignment? Other (specify)

(
		PERCENT	NUMBER		
A1_OTHER		100%	71		
	Total	100%	71		

		PCV Responses	% Involved in Initiative	Total PCVs Responding
What prompted you to apply to PC	Returned Peace Corps Volunteer who spoke to your school or group about the Peace Corps	1	100%	
	Peace Corps recruiter	1	100%	
	Peace Corps campus or community information session	1	100%	
	Personal interest in the Peace Corps	1	100%	
	Returned Peace Corps Volunteer (e.g., someone you met or know personally			
	Article or book about the Peace Corps			
	Radio, TV, or print advertisement			
	Peace Corps material in the mail			
	Peace Corps website			
	Other: Please specify			
	Total			1

A2. What prompted you to apply to the PC? Mark all that apply.

Percents may total to more than 100% since Volunteers were asked to "Mark all that apply."

A2.OTHER.TEXT: What prompted you to apply to the PC?

Other (specify)

		PERCENT	NUMBER		
A2.OTHER.TEXT		100%	71		
	Total	100%	71		

B. Preparation for the Peace Corps

This section reports on Volunteers' assessment of the materials and information available before their service.

B1: How useful was the information on the PC website in preparing you for the realities of living and working as a Volunteer?

						Don't know (did	
						not access	
	Not at all 1	2	3	4	Extremely 5	information)	Total
B1	100%						1

B2: How useful were the PC materials about your country in helping you prepare for your

service?
001 1100 .

						Don't know (did	
						not access	
	Not at all 1	2	3	4	Extremely 5	information)	Total
B2		100%					1

B3: How useful were the materials you received from the PC about your primary assignment in helping you prepare for your service?

			-pg) • • P	1 1			
						Don't know (did	
						not access	
	Not at all 1	2	3	4	Extremely 5	information)	Total
B3		100%					1

B4: How useful were the materials you received from the PC regarding the need for flexibility in adapting to your work?

						Don't know (did	
						not access	
	Not at all 1	2	3	4	Extremely 5	information)	Total
B4		100%					1

B7: How prepared do you feel to meet the challenges of PC service?

	Not at all 1	2	3	4	Exceptionally 5	Total
B7					100%	1

C. Your Peace Corps Assignment

This section reports Volunteers' primary assignment work and secondary activities. The term "primary assignment" refers to the Volunteers' assignment which is part of an overall project plan designed by your host country partners and in-country Peace Corps staff.

		apply.		
		PCV Responses	% Involved in Initiative	Total PCVs Responding
\$C3PrmAct	HIV/AIDS	67	94%	
	Working with youth	42	59%	
	Working with NGO(s)	28	39%	
	Working with special groups (e.g., disabled, elderly, ethnic minorities, orphans)	23	32%	
	Income generation	22	31%	
	Girls' education	18	25%	
	WID/GAD	15	21%	
	Mobilize host country nationals (HCNs) to volunteer	14	20%	
	Child survival	12	17%	
	Information and communications technology (ICT)	11	15%	
	Nutrition education	10	14%	
	Library development	8	11%	
	Sports/fitness	8	11%	
	Rural development	8	11%	
	Business advertising	7	10%	
	English teaching	7	10%	
	Arts	6	8%	
	Other: Please specify	6	8%	

C3: Which of the following activities does your primary assignment/work include? Mark all that

World Wise Schoo Correspondence M		4	6%	
Literacy		2	3%	
Microenterprise de	velopment	2	3%	
Urban developmer development	ıt/municipal	2	3%	
Household food se	curity	1	1%	
Water and sanitation	on	1	1%	
Biodiversity conser	vation			
Community food se	ecurity			
(production/market	ing)			
Environment work				
Natural resources	management			
Total				71

Percents may total to more than 100% since Volunteers were asked to "Mark all that apply."

C3: Which of the following activities does your primary assignment/work include? Other

(specify)				-
	Column N %	Count	Row N %	
C3.OTHER.TEXT	ve to request.			
Total		71	100%	

C4: Hours Spent on Primary Assignment During Average Work Week

	None	1-10 hrs	11-20 hrs	21-30 hrs	31-40 hrs	More than 40 hrs	Total
C4Hrs6grp	1%	7%	14%	26%	37%	14%	70

2009 Annual Volunteer Survey: Botswana

C4: How many hours do you spend on your primary assignment during an average work

week?

	All Volunteers	Average	Lowest reported	Highest reported	Did not answer
C4	71	31.4	0	60	1

C5: Which of the following do your secondary activities (other than your primary assignment work) include? Mark all that apply.

		PCV Responses	% Involved in Initiative	Total PCVs Responding
\$C5SecAct	Working with youth	47	69%	
	HIV/AIDS	34	50%	
	Working with NGO(s)	26	38%	
	Girls' education	24	35%	
	Working with special groups (e.g., disabled, elderly, ethnic minorities, orphans)	24	35%	
	Income generation	23	34%	
	WID/GAD	22	32%	
	English teaching	18	26%	
	Sports/fitness	16	24%	
	Arts	12	18%	
	Mobilize host country nationals (HCNs) to volunteer	12	18%	
	Library development	11	16%	
	Child survival	10	15%	
	Literacy	10	15%	
	Nutrition education	10	15%	
	Information and communications technology (ICT)	9	13%	

World Wise Schools/ Correspondence Match	8	12%	
Business advertising	7	10%	
Rural development	7	10%	
Other: Please specify	6	9%	
Microenterprise development	5	7%	
Environment work	4	6%	
Community food security (production/marketing)	3	4%	
Urban development/municipal development	3	4%	
Household food security	1	1%	
Natural resources management	1	1%	
Biodiversity conservation			
Water and sanitation			
Total			68

Percents may total to more than 100% since Volunteers were asked to "Mark all that apply."

	Column N %	Count	Row N %
Open-ended results. Not res	ponsive to request.		
C5.OTHER.TEXT			
Tatal		74	4000/
Total		71	100%

C5: Which of the following do your secondary activities include? Other (specify)

	05. No occontially Activ	lilee	
		Percent	Number
C5.NONE	No	96%	68
	Yes, I have no secondary activities	4%	3
	Total	100%	71

C5: No Secondary Activities

C6: Hours Spent on Secondary Activities During Average Work Week

	None	1-10 hrs	11-20 hrs	21-30 hrs	31-40 hrs	More than 40 hrs	Total
C6Hrs6grp		54%	36%	7%	1%	1%	69

C6. How many hours do you spend on secondary activities during an average work week?

	All Volunteers	Average	Lowest reported	Highest reported	Did not answer
C6	71	12.8	1	45	2

C7: How personally satisfying is your --?

	Not at all 1	2	3	4	Exceptionally 5	Total
Primary assignment	6%	20%	32%	31%	11%	71
Secondary project/activities	3%	4%	14%	51%	28%	69

D. Training for Peace Corps Assignment

This section reports Volunteers' assessments of the effectiveness of their Pre-Service Training and In-Service Training at post. In-Service Training (IST) includes: Reconnect; Technical IST; Mid-Service and Close of Service conferences; project management/leadership conferences; and other post-sponsored training sessions.

	Not effective	Poor	Adequate	Effective	Very Effective	NA/No training	Total
Manage cultural differences	2%	7%	56%	29%	5%		41
Deal with adjustment issues	2%	8%	48%	35%	8%		40
Work with							
counterparts/community	2%	27%	49%	20%	2%		41
partners							
Use language needed in	2%	22%	39%	24%	12%		41
work and social interactions	270	22,0	0070	2170	12,0		
Perform technical aspects of	5%	38%	28%	28%	2%		40
your work	0,0	0070	_0,0	_0,0	_/0		
Work on your project goals	2%	15%	51%	32%			41
and objectives	_/~	,.	0170	0270			
Conduct a participatory							
community needs	2%	15%	32%	46%	5%		41
assessment (e.g., PACA)							
Monitor your project goals		30%	42%	25%	2%		40
and outcomes							-
Maintain your physical health		2%	15%	44%	37%	2%	41
Maintain your		7%	20%	49%	24%		41
mental/emotional health		7 70	2070	-378	2470		41
Maintain your personal safety			7%	29%	59%	5%	41
and security			1 /0	2970	5970	576	41

D1: (PCVs at post 18 months or less) How effective was your Pre-Service Training (PST) in preparing you to--

	Not effective	Poor	Adequate	Effective	Very Effective	NA/No training	Total
Manage cultural differences		12%	40%	36%	9%	3%	67
Deal with adjustment issues		6%	46%	38%	9%	1%	68
Build and strengthen working relationships with counterparts/community partners	4%	22%	35%	32%	4%	1%	68
Use language needed in work and social interactions	1%	18%	46%	27%	6%	1%	67
Perform technical aspects of your work	3%	19%	43%	32%	3%		68
Work on your project goals and objectives	3%	16%	41%	35%	3%	1%	68
Conduct a participatory community needs assessment (e.g.,PACA)		13%	50%	24%	6%	7%	68
Monitor project goals and outcomes		24%	36%	33%	4%	3%	67
Maintain your physical health		1%	28%	28%	33%	9%	67
Maintain your mental/emotional health		13%	28%	27%	28%	3%	67
Maintain your personal safety and security		1%	18%	21%	51%	9%	68

D5: How effective was your In-Service Training (IST) in preparing you to--

D8: Did you have this skill before joining the Peace Corps?

	No/ No answer	Yes	Total
Skills specific to my assignment	18	51	69
Assessing community needs	29	41	70
Organizing/implementing community activities	27	42	69
Building capacity of local organizations	42	27	69
Monitoring, reporting, and evaluating my work	20	50	70
Designing and implementing training sessions	31	39	70

	No/ No answer	Yes	Total
Skills specific to my assignment	5	63	68
Assessing community needs	3	66	69
Organizing/implementing community activities	4	64	68
Building capacity of local organizations	2	66	68
Monitoring, reporting, and evaluating my work	2	67	69
Designing and implementing training sessions	9	60	69

D8: Is the skill needed for your Peace Corps work?

D8: Have you had adequate Peace Corps training to acquire the skill?

	No/ No answer	Yes	Total
Skills specific to my assignment	19	32	51
Assessing community needs	8	51	59
Organizing/implementing community activities	26	33	59
Building capacity of local organizations	29	30	59
Monitoring, reporting, and evaluating my work	23	36	59
Designing and implementing training sessions	29	29	58

E. Volunteer Assignment Goals and Impact

This section reports Volunteers' self-assessments of their impact on the individuals and organizations in the communities in which they serve. At the end of this section, Volunteers' third goal activities, participation in Coverdell World Wise School/Correspondence Match (CWWS/CM) and use of Peace Corps resources to support their work are reported in questions.

	Not at all 1	2	3	4	Exceptionally 5	NA	Total
Meets the objectives of the project plan	1%	11%	36%	40%	9%	3%	70
Builds local capacity for sustainability	6%	18%	30%	39%	7%		71
Involves local people in planning and implementing activities	4%		34%	44%	17%		70
Complements other local development activities	1%	14%	35%	34%	13%	3%	71
Transfers skills to host country individuals and organizations	3%	11%	29%	43%	14%		70
Mobilizes host country nationals (HCNs) to volunteer	17%	28%	35%	17%	3%		71
Helps promote a better understanding of Americans on the part of the peoples served (goal 2)	3%	1%	30%	39%	27%		71
Helps promote a better understanding of other peoples on the part of Americans (goal 3)	1%	7%	29%	37%	26%		70

E1: To what extent does your Volunteer work assignment address the following?

E2: To what extent does your host community?
--

	Not at all 1	2	3	4	Exceptionally 5	NA	Total
Need the assistance that you provided	10%	10%	13%	33%	33%		30
Want the assistance that you provided		13%	20%	47%	20%		30

2009 Annual Volunteer Survey: Botswana

	None 1	2	3	4	Exceptional 5	NA	Total
Ability to access information (e.g., library, Internet, etc.)	10%	15%	31%	27%	14%	3%	71
Leadership skills	8%	7%	48%	31%	6%		71
Planning and management	3%	9%	40%	43%	6%		70
Problem solving/critical thinking	7%	11%	39%	38%	4%		71
Self-esteem	1%	13%	39%	29%	16%	3%	70
Technical skills	1%	17%	39%	35%	7%		71
Use of local resources	3%	27%	38%	23%	8%	1%	71
Use of external resources (e.g., grants, international NGOs)	7%	35%	15%	31%	8%	3%	71
Better understanding of Americans	1%	1%	23%	44%	30%	1%	71
Other: Please specify below	10%			5%	5%	81%	21

E3: How much impact does your assignment have on the capacities of your host counterparts/community partners?

E3: How much impact does your assignment have on the capacities of your host counterparts/community partners? Other

(specif	y)		
	Column N %	Count	Row N %
E3_OTHE Open-ended results. Not responsive to request.			
Total		71	100%

	None 1	2	3	4	Exceptional 5	NA	Total
Ability to access information (e.g., library, Internet, etc.)	10%	14%	28%	35%	13%		71
Leadership skills	3%	10%	30%	44%	14%		71
Planning and management	7%	11%	34%	39%	8%		71
Problem solving/critical thinking	1%	10%	36%	44%	9%		70
Self-esteem	3%	3%	27%	43%	23%	1%	70
Technical skills	8%	13%	37%	34%	7%	1%	71
Use of local resources	7%	18%	28%	34%	8%	4%	71
Use of external resources (e.g., grants, international NGOs)	21%	25%	31%	14%	6%	3%	71
Better understanding of Americans	1%	3%	18%	37%	39%	1%	71
Other: Please specify below	5%		5%	10%	5%	76%	21

E4: How much impact does your assignment have on the capacities of your host individuals with whom you work?

E4: How much impact does your assignment have on the capacities of your host individuals with whom you work? Other

(specify)

	Column N %	Count	Row N %
E4_OTHER Open-ended results. Not responsive to request.			
Tatal		74	4000/
Total		71	100%

2009 Annual Volunteer Survey: Botswana

	None 1	2	3	4	Exceptional 5	NA	Total
Identifying and prioritizing organizational needs	10%	14%	32%	35%	6%	3%	69
Leadership	6%	14%	39%	33%	6%	1%	69
Management	12%	12%	35%	33%	6%	3%	69
Monitoring and evaluation	10%	16%	35%	28%	9%	3%	69
Planning and implementing organizational activities	4%	9%	32%	39%	14%	1%	69
Teamwork/participatory decision-making	9%	10%	26%	39%	14%	1%	69
Use of local resources	6%	12%	39%	32%	9%	3%	69
Ability to mobilize, manage, and sustain local volunteers	13%	19%	40%	15%	9%	4%	68
Other: Please specify below	10%			5%	10%	76%	21

E5: To what extent does your assignment enhance the capacities of organizations with whom you work?

E5: To what extent does your assignment enhance the capacities of organizations with whom you work? Other (specify)

	Column N %	Count	Row N %
Open-ended results. Not responsive to request.			
Total		71	100%

	Not at all				Exceptionally		
	1	2	3	4	5	NA	Total
Your							
counterpart/communit	1%	19%	36%	39%	6%		70
y partner							
Another	<u> </u>	440/	200/	400/	4.00/	40/	70
institution/organization	6%	11%	29%	40%	10%	4%	70
Members of your host		4.00/	240/	400/	400/		70
community		16%	31%	40%	13%		70
Other: Please specify	C 0/			04.0/	440/	c.20/	10
below	5%			21%	11%	63%	19

E6: How effective have you been in transferring knowledge and skills to help the following persons or groups build their capacities?

E7: To what extent have HC individuals gained a better understanding of Americans? Includes

"Too early to tell."

						Too early to	
	Not at all	Minimally	Moderately	Considerably	Exceptionally	tell	Total
E7	0%	3%	27%	42%	28%	0%	71

E7: To what extent have HC individuals gained a better understanding of Americans? Excludes "Too early to tell."

				,		
	Not at all	Minimally	Moderately	Considerably	Exceptionally	Total
E7		3%	27%	42%	28%	71

		PCV Responses	% Doing This	Total PCVs Responding
\$E9Goal3Acts	Electronic updates	59	84%	
	Hosting American visitors	52	74%	
	Hard copy/paper update	39	56%	
	Personal website or blog	30	43%	
	Enrollment in the CWWS/CMS program	22	31%	
	Pen pal program/letter exchange	19	27%	
	While on home leave, spoke at a school or community group	9	13%	
	Other please specify	3	4%	
	Podcasted/created a slide show or video posted online	2	3%	
	Peace Corps Week activities			
	Total			

E9. In which of the following third goal activities have you participated during your PC service?

Percents may total to more than 100% since Volunteers were asked to "Mark all that apply."

E9: When asked about third goal activities, Volunteer answered "No

involvement in third goal activities."

	Have done third goal activities	No third goal activities	Total
Peace Corps' third goal is to "help promote a better understanding of other peoples on the part of Americans." In which of the following third goal activities, including your contact with family and friends, have you participated during your Peace Corps	100%		71

	I have not participated in CWWS/CM.	I have participated in CWWS/CM & would recommend it	I have participated in CWWS/CM and would NOT recommend it	Total
E10	68%	26%	6%	68

E10: Would you recommend participation in the CWWS CMS to other Volunteers?

E11: To what extent have Americans gained a better understanding of HCNs? Includes "Too early to tell."

	Not at all	Minimally	Moderately	Considerably	Exceptionally	Too early to tell	Total
E11	0%	3%	29%	50%	17%	1%	70

E11: To what extent have Americans gained a better understanding of HCNs? Excludes "Too early

	to tell."									
-	Not at all	Minimally	Moderately	Considerably	Exceptionally	Total				
E11		3%	29%	51%	17%	69				

E12: Which of the following resources have been useful to you in your third goal activities?

	Yes
Coverdell World Wise Schools staff (Useful)	12
Contact with other Peace Corps staff in Washington, D.C. (Useful)	4
Information at staging (Useful)	25
Information from your post sent to you before departure (Useful)	28
Internet (Useful)	59
Invitation kits (Useful)	30
Material in staging packet (Useful)	27
Peace Corps staff at post (e.g., World Wise School contact) (Useful)	21
Recruiting (Useful)	14
Resources available from Coverdell World Wise Schools (Useful)	9
Resources available on Peace Corps website (e.g., third goal section) (Useful)	23
Training on third goal (Useful)	9
Other: Please specify below (Useful)	5

	Yes
Coverdell World Wise Schools staff (Would be helpful)	13
Contact with other Peace Corps staff in Washington, D.C. (Would be helpful)	8
Information at staging (Would be helpful)	11
Information from your post sent to you before departure (Would be helpful)	12
Internet (Would be helpful)	8
Invitation kits (Would be helpful)	7
Material in staging packet (Would be helpful)	7
Peace Corps staff at post (e.g., World Wise School contact) (Would be helpful)	11
Recruiting (Would be helpful)	8
Resources available from Coverdell World Wise Schools(Would be helpful)	11
Resources available on Peace Corps website (e.g., third goal section) (Would be helpful)	9
Training on third goal (Would be helpful)	21

E12: Which of the following	resources would/will be hel	pful to you in y	your third goal activities?

		Column N %	Count	Row N %		
E12_OTHER	Open-ended results. Not responsive to r		Count	Row N %		
	Total		71	100%		

E12: Other useful/helpful resources? Other (specify)

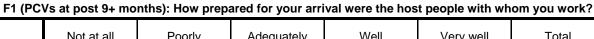
E13: Do you know about the Peace Corps Partnership Program (PCPP)?

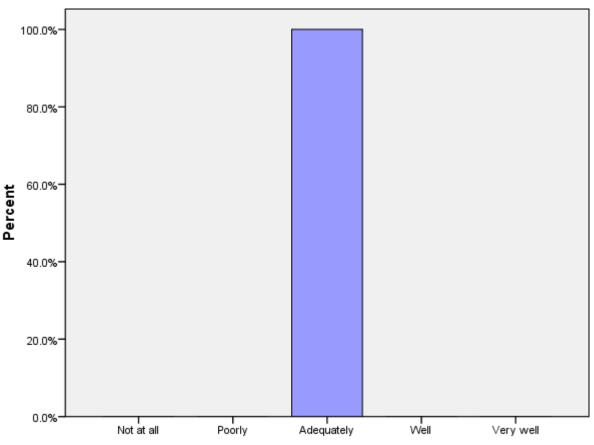
	No	Yes, but I haven't used it.	Yes, I have used it.	Total	
E13	27%	59%	14%	71	

F. Peace Corps Support

This section reports Volunteers' assessments of in-country Peace Corps.

	Not at all	Poorly	Adequately	Well	Very well	Total
F1			100%			1





F1: When you arrived at your community, how prepared for your arrival were the host people with whom you work?

	Not at all	Minimally	Adequately	Considerably	Exceptionally	Not Used	Total
F2	1%	4%	26%	43%	26%		70

F2: How satisfied are you with the health care you received from your PCMO(s)?

F3: How satisfied are you with the following support provided by in-country PC staff?

	Not at all 1	2	3	4	Completely 5	NA	Total
Administrative/logistical	1%	8%	20%	38%	32%		71
Cross-cultural	3%	10%	34%	40%	11%	1%	70
Emotional	3%	10%	28%	37%	17%	6%	71
Feedback on my work reports	1%	15%	23%	41%	18%	1%	71
Job assignment	6%	17%	31%	27%	20%		71
Language learning	6%	18%	39%	28%	8%		71
Medical	1%	4%	21%	38%	35%		71
Safety and security			4%	23%	71%	1%	70
Site selection/preparation	9%	17%	22%	32%	20%		69
Technical skills	8%	18%	41%	30%	3%		71

F4: How satisfied are you with the Peace Corps allocation of time and resources to mental

health/adjustment issues?

Not at all satisfied		2	3	4	Completely satisfied 5	Total
F4	4%	17%	36%	30%	13%	70

F5: What level of PC support have you received to help cope with stress from issues such as HIV/AIDS, food insecurity, etc. in your community? (Including PCVs w/no need for support)

	No support	Minimal support	Adequate support	Considerable support	Exceptional support	NA / I have no need for support	Total
F5	1%	21%	27%	20%	10%	21%	71

F5: What level of PC support have you received to help cope with stress from issues such as HIV/AIDS, food insecurity, etc. in your community? (Excluding PCVs w/no need for support)

	No support	Minimal support	Adequate support	Considerable support	Exceptional support	Total
F5	2%				12%	56

F6: How would you rate your interaction with the Country Director in terms of the following?

	Not adequate	Adequate	Total
Responsiveness to my issues	3%	97%	71
Informative content	0%	100%	70
My comfort level discussing issues	1%	99%	69
Adequacy of visits	10%	90%	69

F6b: How would you rate your interaction with the PTO/SRPTC in terms of the following?

	Not adequate	Adequate	Total
Responsiveness to my issues	18%	82%	62
Informative content	25%	75%	61
My comfort level discussing issues	24%	76%	59
Adequacy of visits	22%	78%	59

F6c: How would you rate your interaction with the APCD/Program Manager in terms of the following?

	Not adequate	Adequate	Total
Responsiveness to my issues	26%	74%	68
Informative content	26%	74%	68
My comfort level discussing issues	24%	76%	66
Adequacy of visits	25%	75%	67

	Not adequate	Adequate	Total
Responsiveness to my issues	3%	97%	68
Informative content	7%	93%	70
My comfort level discussing issues	9%	91%	68
Adequacy of visits	9%	91%	68

F6d: How would you rate your interaction with the PCMO in terms of the following?

F6e: How would you rate your interaction with the Safety and Security Coordinator in terms of the

following?						
	Not adequate	Adequate	Total			
Responsiveness to my issues	0%	100%	69			
Informative content	1%	99%	70			
My comfort level discussing issues	0%	100%	69			
Adequacy of visits	1%	99%	70			

F6f: How would you rate your interaction with the Training Manager in terms of the following?

	Not adequate	Adequate	Total
Responsiveness to my issues	31%	69%	67
Informative content	32%	68%	68
My comfort level discussing issues	27%	73%	67
Adequacy of visits	25%	75%	65

F6g: How would you rate your interaction with administrative staff in terms of the following?

	Not adequate	Adequate	Total
Responsiveness to my issues	4%	96%	71
Informative content	6%	94%	71
My comfort level discussing issues	3%	97%	69
Adequacy of visits	3%	97%	67

	Not adequate	Adequate	Total
Responsiveness to my issues	29%	71%	7
Informative content	67%	33%	3
My comfort level discussing issues	33%	67%	3
Adequacy of visits	33%	67%	3

F6h: How would you rate your interaction with other post staff (please specify) in terms of the following?

F7: To what extent is your CD aware of Volunteer issues and concerns through interactions

with Volunteers?

	Not at all	Minimally	Adequately	Considerably	Completely	Total
F7		6%	21%	44%	29%	70

F8: What is the most effective way you use to communicate with PC staff?

Most effective	Cellphone (voice)	41%	29
	Text messaging	24%	17
	Email/ Internet	17%	12
	In-person visits	14%	10
	Telephone at residence or work	3%	2
	Other. Please specify	1%	1
	Telephone not at residence or work		
	Letters		
	CB radio		
	Total	100%	71

Second most effective	Text messaging	38%	27
	Email/ Internet	30%	21
	Cellphone (voice)	27%	19
	Telephone at residence or work	3%	2
	Telephone not at residence or work	1%	1
	In-person visits	1%	1
	Other. Please specify		
	Letters		
	CB radio		
	Total	100%	71

F8: What is the second most effective way you use to communicate with PC staff?

F8: What is the third most effective way you use to communicate with PC staff?

(C11_THREE) Third most effective	Email/ Internet	34%	24
	Cellphone (voice)	20%	14
	Text messaging	15%	11
	Telephone at residence or work	14%	10
	In-person visits	10%	7
	Telephone not at residence or work	4%	3
	Letters	3%	2
	Other. Please specify		
	CB radio		
	Total	100%	71

F9: How do you rate the effectiveness of your communication resources for contacting in-country PC staff?

	Very poor	Poor	Adequate	Good	Excellent	Total
F9	1%	4%	14%	28%	52%	71

G. Your Safety and Security

This section reports on how safe and informed about their safety Volunteers feel. Their experiences with reported and unreported crimes are summarized.

	Not at All		Adequately			
	Safe	Often Safe	Safe	Usually Safe	Very Safe	Total
Where you live		4%	10%	29%	57%	70
Where you work		1%	3%	17%	79%	70
When you travel in-country		1%	14%	47%	37%	70
City where main Peace Corps office is located		3%	17%	54%	26%	70

G1: How safe do you feel ...?

	Never	Once	2-5 times	6-10 times	11-25 times	26+ times	Total
Age	69.5%	6.8%	6.8%	5.1%		11.9%	59
Anti-American	68.9%	6.6%	18.0%	3.3%	1.6%	1.6%	61
Disability	100.0%						59
Gender	68.4%	3.5%	7.0%		14.0%	7.0%	57
Racial/color	62.7%	5.1%	5.1%	6.8%	5.1%	15.3%	59
Religious	83.1%	3.4%	6.8%	1.7%		5.1%	59
Sexual (verbal)	48.2%	10.7%	12.5%	3.6%	7.1%	17.9%	56
Sexual (physical)	88.3%	6.7%	3.3%	1.7%			60
Sexual orientation	96.6%		3.4%				58

	Never	Once	2-5 times	6-10 times	11-25 times	26+ times	Total
Age	94.1%	5.9%					17
Anti-American	100.0%						14
Gender	93.3%	6.7%					15
Racial/color	85.0%		10.0%	5.0%			20
Religious	100.0%						10
Sexual (verbal)	79.3%	17.2%	3.4%				29
Sexual (physical)	50.0%	50.0%					6
Sexual orientation	100.0%						2

G2: Please indicate the number of times you reported discrimination/harassment events to PC.

G3: Please indicate the number of times you experienced the following types of crimes.

	Never	Once	2-5 times	6-10 times	11-25 times	26+ times	Total
Burglary	78.1%	14.1%	7.8%				64
Theft	54.7%	28.1%	17.2%				64
Robbery	90.3%	8.1%	1.6%				62
Physical assault	93.7%	4.8%	1.6%				63
Aggravated assault	100.0%						60
Sexual assault	96.7%	1.6%	1.6%				61
Rape	100.0%						61

G3: Please indicate the number of times you reported the following crimes to Peace Corps.

					-		
	Never	Once	2-5 times	6-10 times	11-25 times	26+ times	Total
Burglary	7.1%	71.4%	21.4%				14
Theft	42.3%	42.3%	15.4%				26
Robbery	16.7%	66.7%	16.7%				6
Physical assault		100.0%					3
Aggravated assault	100.0%						1
Sexual assault	100.0%						2

		PCV Responses	% Reason Not Rptd	Total PCVs Responding
\$NoRpBurg	I did not think the PC could help	2	50%	
	I felt it was too minor or common to report	2	50%	
	It might hurt my relationship with the community	2	50%	
	I believed it could result in changing sites			
	Concerns of a possible breach in confidentiality			
	Reporting might result in disciplinary action against me			
	Other			
	Total			

G4a: If you did not report your experience with burglary, please your reason(s) for not reporting.

*Percents may total to more than 100% since Volunteers were asked to "mark all that apply."

		PCV Responses	% Reason Not Rptd	Total PCVs Responding
\$NoRpTheft	I did not think the PC could help	9	69%	
	I felt it was too minor or common to report	9	69%	
	Reporting might result in disciplinary action against me	2	15%	
	It might hurt my relationship with the community	2	15%	
	Other	2	15%	
	I believed it could result in changing sites			
	Concerns of a possible breach in confidentiality			
	Total			13

G4b: If you did not report your experience with theft, please your reason(s) for not reporting.

*Percents may total to more than 100% since Volunteers were asked to "mark all that apply."

				Total PCVs
	_	PCV Responses	% Reason Not Rptd	Responding
\$NoRpRobb	I felt it was too minor or common to report	1	100%	
	I did not think the PC could help			
	I believed it could result in changing sites			
	Concerns of a possible breach in confidentiality			
	Reporting might result in disciplinary action against me			
	It might hurt my relationship with the community			
	Other			
	Total			

G4c: If you did not report your experience with robbery, please your reason(s) for not reporting.

		PCV Responses	% Reason Not Rptd	Total PCVs Responding
\$NoRpPhAs	I did not think the PC could help	2	100%	
	I believed it could result in changing sites	1	50%	
	I felt it was too minor or common to report	1	50%	
	Concerns of a possible breach in confidentiality			
	Reporting might result in disciplinary action against me			
	It might hurt my relationship with the community			
	Other			
	Total			

G4d: If you did not report your experience with physical assault, please your reason(s) for not reporting.

		PCV Responses	% Reason Not Rptd	Total PCVs Responding
\$NoRpAgAs	I believed it could result in changing sites	1	100%	
	Concerns of a possible breach in confidentiality	1	100%	
	Reporting might result in disciplinary action against me	1	100%	
	I did not think the PC could help			
	I felt it was too minor or common to report			
	It might hurt my relationship with the community			
	Other			
	Total			1

G4: If you did not report your experience with aggravated assault, please your reason(s) for not reporting.

			% Deces Net Date	Total PCVs
		PCV Responses	% Reason Not Rptd	Responding
\$NoRpSxAs	I believed it could result in changing sites	1	50%	
	Reporting might result in disciplinary action against me	1	50%	
	It might hurt my relationship with the community	1	50%	
	Other	1	50%	
	I did not think the PC could help			
	I felt it was too minor or common to report			
	Concerns of a possible breach in confidentiality			
	Total			

G4e: If you did not report your experience with sexual assault, please your reason(s) for not reporting.

		PCV Responses	% Reason Not Rptd	Total PCVs Responding
\$NoRpRape	I did not think the PC could help I believed it could result in changing			
	sites I felt it was too minor or common to report			
	Concerns of a possible breach in confidentiality			
	Reporting might result in disciplinary action against me			
	It might hurt my relationship with the community			
	Other Total			

G4f: If you did not report your experience with rape, please your reason(s) for not reporting.

H. Volunteers Working in HIV/AIDS

This section reports Volunteers' involvement in HIV/AIDS and their perceived effectiveness of their HIV/AIDS related activities.

H1: Which of the following best describes	your involvement in HIV/AIDS activities?
---	--

			Involved in		
		HIV/AIDS work is	HIV/AIDS efforts,		
	HIV/AIDS work is	part of my	not	Not involved in	
	my primary	secondary	primary/secondary	any HIV/AIDS	
	assignment.	activities.	work	related activities	Total
H1	94%	4%	1%		70

H2: How well has PC training prepared you to undertake your HIV/AIDS activities?

-	Not at all	Poorly	Adequately	Well	Very well	NA	Total
H2	4%	26%	33%	20%	16%		69

H3: In working with HC individuals or groups, how would you rate the effectiveness of your specific HIV/AIDS activities? (Including the "Don't Know" responses)

	Seldom effective	Sometimes effective	Often effective	Almost always effective	Don't know	Total
H3	14%	41%	37%	4%	3%	70

H3: In working with HC individuals or groups, how would you rate the effectiveness of your specific HIV/AIDS activities? (Excluding the "Don't Know" responses)

	Seldom effective	Sometimes effective	Often effective	Almost always effective	Total
H3	15%	43%	38%	4%	68

I. Your Life in the Peace Corps

This section reports on Volunteers' descriptions of and adjustments to their living conditions, including stress factors and how Volunteers cope with stress.

-	Never lived with a host country	Yes, I lived with a host country individual or family		Yes, both during PST and later in	
	individual or family	only	during PST).	my community.	Total
11		72%	1%	26%	69

I1: Have you lived with a host country individual or family?

I2: How often do you interact with HCNs in community/family social events?

		Several times a		Several times a	M dil	Less than once a	
	Daily	week	Weekly	month	Monthly	month	Total
12	26%	23%	10%	14%	9%	17%	69

I3: How well can you communicate in the language used by most people in your community?

	Not at all	Poorly	Adequately	Well	Very well	Total
13		39%	49%	10%	1%	69

I4: Do you have the following at your worksite?

		Sometimes or	
	Never	more often	Total
Electricity	6%	94%	69
Running water	4%	96%	68

I4: Do you have the following at your residence?

	Never	Sometimes or more often	Total
Electricity	5%	95%	65
Running water	5%	95%	64

I5: How well do your PC experiences match the expectations you had before you became a Volunteer?

	Not at all	Minimally	Moderately	Considerably	Exceptionally	Total
15	6%	20%	36%	32%	6%	69

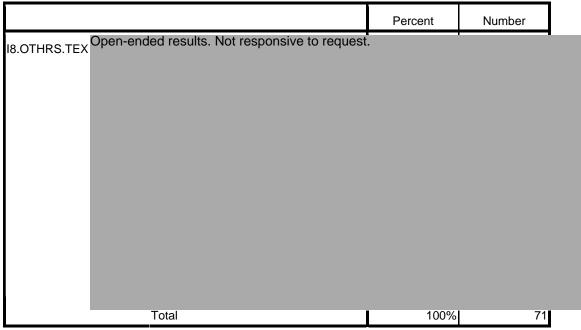
17: To what extent do the following create stress and/or emotional health issues for you?

	Not at all stressful 1	2	3	4	Exceptionally stressful 5	NA	Total
Cultural issues	3%	26%	41%	26%	4%		69
Dealing with violence in country (e.g., civil unrest, domestic violence, corporal punishment)	17%	30%	23%	12%	12%	6%	69
Health/medical problems	35%	41%	19%	4%			68
Issues including family, friends, loved ones in U.S.	19%	26%	32%	20%	3%		69
Isolation/loneliness	25%	29%	28%	14%	4%		69
Local language	10%	30%	36%	19%	4%		69
Primary assignment	9%	20%	32%	28%	12%		69
Romantic relationships in- country	32%	26%	16%	10%	1%	14%	69
Interactions with other Volunteers	41%	29%	22%	7%	1%		69
Interactions with PC Staff	37%	31%	24%	9%			68
Safety and security	48%	36%	13%	3%			69
Other: Please specify below		9%	18%	9%	9%	55%	11

For internal use only; do not distribute without Peace Corps authorization.

	_	PCV Responses	% Using This Stress Reducer	Total PCVs Responding
\$I8LessStress	Pursue personal hobbies	53	77%	
	Do sports	49	71%	
	Talk with PCVs outside my community	48	70%	
	Talk with friends and family in US	47	68%	
	Talk with PCVs in my community	42	61%	
	Leave the community for a time	40	58%	
	Talk with co-workers or friends (not PCVs)	39	57%	
	Get involved in other projects	36	52%	
	Meditate	24	35%	
	Do other activity (specify)	16	23%	
	Talk with PC in-country staff	15	22%	
	Pray	15	22%	
	Talk with my host family	7	10%	
	Talk with Office of Special Services staff			
	Total			69

18: Please mark all of the typical ways in which you cope with stress.



18: Others I talk with to reduce stress

		Percent	Number
18.OTHRACT.TEXT2	Open-ended results. Not responsive to request.		
IO.OTTIKACI.TEXT2			
		I	
	Total	100%	71

I8: Other activities to reduce stress

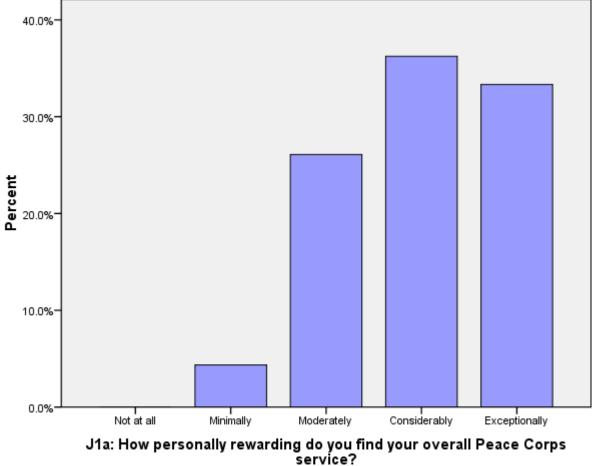
18: When asked about ways of coping with stress, Volunteers who answered "No stress"

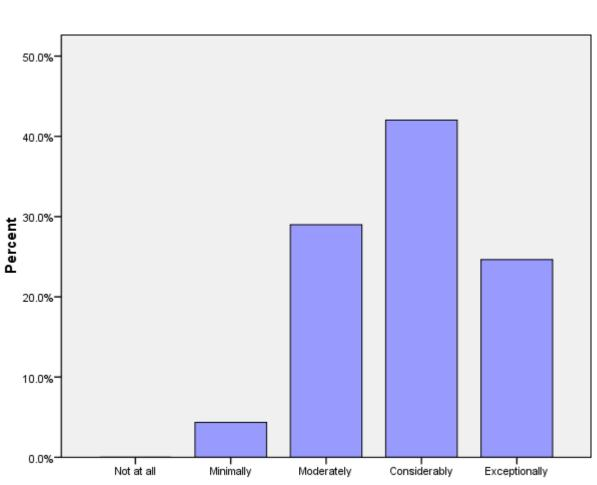
	No	Yes, I have no stress	Total
18.NOSTRESS	100%		71

J. Overall Assessment of Peace Corps Service

This section reports Volunteers' level of satisfaction with their Peace Corps service and their expectations about completing their service.

	J1a: How personally rewarding do you find your overall Peace Corps service?										
	Not at all	Minimally	Moderately	Considerably	Exceptionally	Total					
J1A		4%	26%	36%	33%	69					





J1b: How personally rewarding do you find your community involvement?

29%

Considerably

42%

Exceptionally

25%

Total

69

Moderately

Not at all

J1B

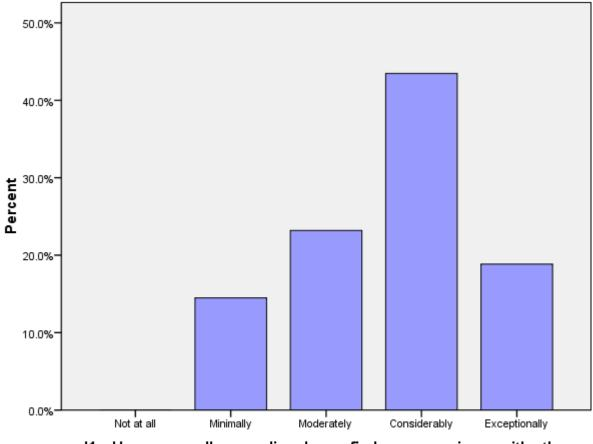
Minimally

4%

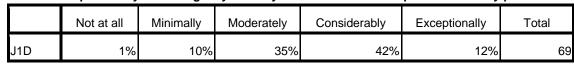
J1b: How personally rewarding do you find your community involvement?



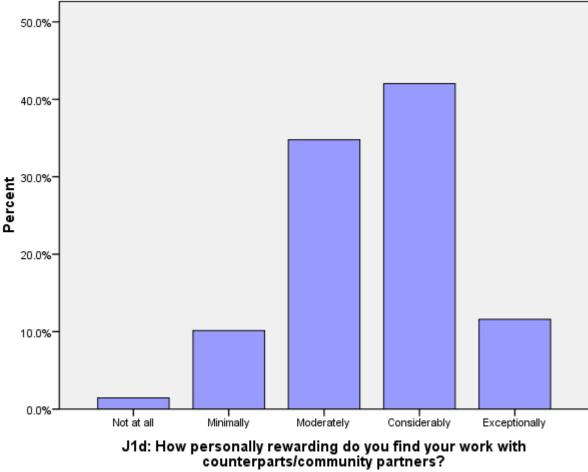
J1c: How personally rewarding do you find your experience with other Volunteers?




J1c: How personally rewarding do you find your experience with other Volunteers?

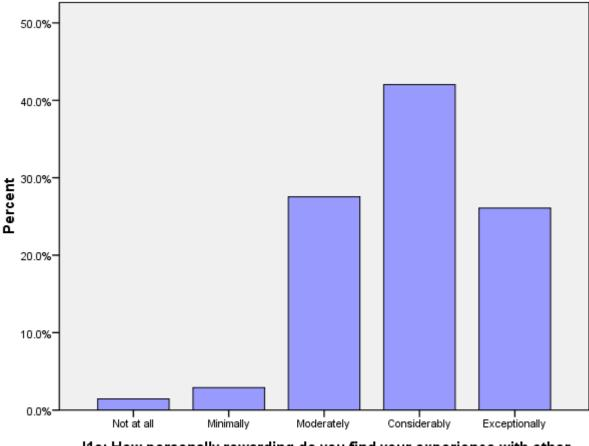


J1d: How personally rewarding do you find your work with counterparts/community partners?





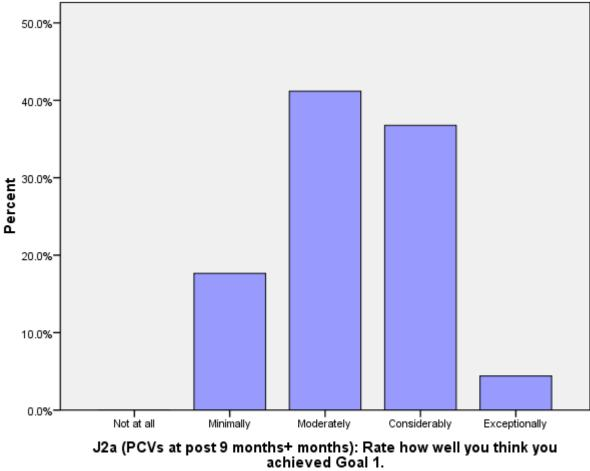
J1e: How personally rewarding do you find your experience with other HCNs?



J1e: How personally rewarding do you find your experience with other HCNs?

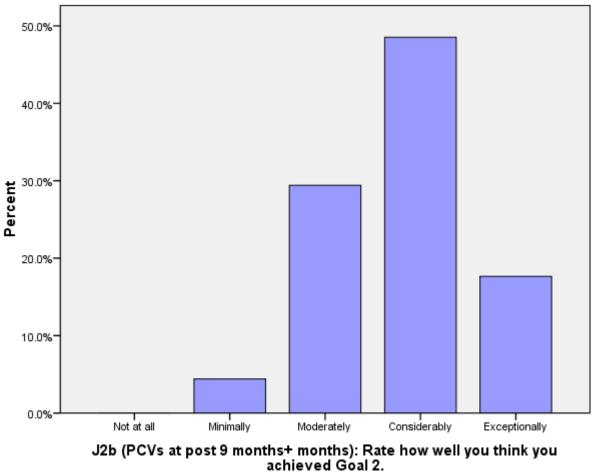
	Not at all	Minimally	Moderately	Considerably	Exceptionally	Total
J2A		18%	41%	37%	4%	68

J2a (PCVs at post 9 months+ months): Please rate how well you think you achieved Goal 1.



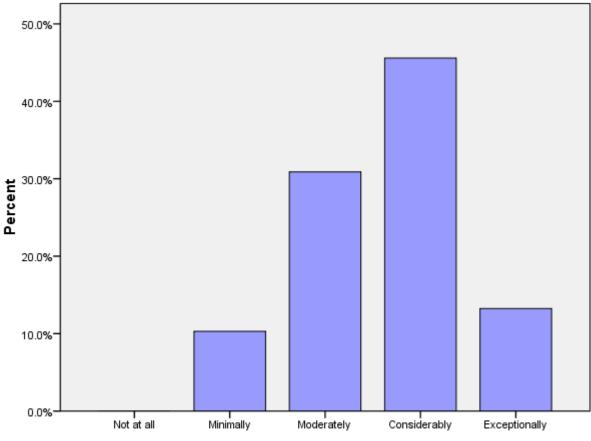
	Not at all	Minimally	Moderately	Considerably	Exceptionally	Total
J2B		4%	29%	49%	18%	68

J2b: (PCVs at post 9 months+ months): Please rate how well you think you achieved Goal 2.



	Not at all	Minimally	Moderately	Considerably	Exceptionally	Total
J2C		10%	31%	46%	13%	68

J2c (PCVs at post 9 months+ months): Please rate how well you think you achieved Goal 3.



J2c (PCVs at post 9 months+ months): Please rate how well you think you achieved Goal 3.

	No	Not likely	Possibly	Probably	Definitely	Total
J3	1%	3%	9%	22%	65%	69

J3: Today, would you make the same decision to join the Peace Corps?

J4: Would you recommend Peace Corps service to others you think are qualified?

	No	Not likely	Possibly	Probably	Definitely	Total
J4	1%	1%	20%	17%	59%	69

J5: Do you intend to complete your Peace Corps service?

	No	Not sure	Yes	Might extend	Total
J5	1%		81%	18%	68

J6: Would your host country benefit most if the Peace Corps program was---?

			Refocused/redesig			
	Discontinued	Reduced	ned	Maintained as is	Expanded	Total
J6	6%	3%	68%	12%	12%	69

K. Activities After Peace Corps Service

This section reports on Volunteers' plans for after they have completed their Peace Corps Service.

Government					
In the U.S.	In your host country	In another country	Ν		
67%	0%	33%	6		

* Percent of cases was used. Percentages will be greater than 100 since Volunteers were asked to select all that applied.

K1b: What are your plans after your Peace Corps service? Work in the private sector.

Private Sector					
In the U.S.	In your host country	In another country	Ν		
44%	22%	33%	9		

* Percent of cases was used. Percentages will be greater than 100 since Volunteers were asked to select all that applied.

K1c: What are your plans after your Peace Corps service? Work for an NGO.

NGO					
In the U.S.	In your host country	In another country	Ν		
62%	31%	31%	13		

Rtd. What are your plans after your reace corps service: Work for r o Response.					
Peace Corps Response					
In the U.S.	In your host country	In another country	Ν		
0%	0%	100%	3		

K1d: What are your plans after your Peace Corps service? Work for PC Response.

* Percent of cases was used. Percentages will be greater than 100 since Volunteers were asked to select all that applied.

K1e: What are your plans after your Peace Corps service? Continue to participate in volunteer activities.

Volunteer Activities				
In the U.S.	In your host country	In another country	Ν	
53%	27%	27%	15	

* Percent of cases was used. Percentages will be greater than 100 since Volunteers were asked to select all that applied.

K1f: What are your plans after your Peace Corps service? Graduate school/academic credentialing.

Graduate School					
In the U.S.	In your host country	In another country	Ν		
100%	0%	0%	8		

* Percent of cases was used. Percentages will be greater than 100 since Volunteers were asked to select all that applied.

K1g: What are your plans after your Peace Corps service? Travel.

Travel					
In the U.S.	In your host country	In another country	Ν		
57%	7%	64%	14		

K1h: What are your plans after your Peace Corps service? Other.

Other					
In the U.S.	In your host country	In another country	Ν		
11 110 0.0.	oounity	in another country	14		
40%	60%	20%	5		

* Percent of cases was used. Percentages will be greater than 100 since

Volunteers were asked to select all that applied.

K2:How prepared do you feel to share your Peace Corps experience and knowledge of your host

	Not at all	Minimally	Moderately	Considerably	Total
How prepared do you feel to	3%	3%	21%	72%	
share your Peace Corps					
experience and knowledge of					
your host country with others in					29
the United States when you					
return?					

K3: How well do you feel Peace Corps has prepared you for life in the U. S. after you return?

	Not at all	Minimally	Moderately	Considerably	Exceptionally	Total
How well do you feel Peace	0%	14%	41%	31%	14%	
Corps has prepared you for life						
in the U.S. after your return?						29

K6: Have your life/career goals changed because of your Peace

Corps service?

	No	Yes	Total
Have your life/career goals	58%	42%	
changed because of your			
Peace Corps service?			26

	Not informed	Somewhat informed	Well informed	N
Peace Corps Response	3%	48%	48%	29
Peace Corps' Fellows/USA program	14%	48%	38%	29
Noncompetitive eligibility	7%	38%	55%	29
RPCV Career Center in Washington, D.C.	14%	59%	28%	29
Returned Volunteer Services	3%	72%	24%	29

K7: How well informed are you about the following opportunities for returned Volunteers:

K8: How did you first learn about the Fellows/USA program?

Learn about Fellows/USA	PC Website	46%	
program	At COS Conference	33%	
	From staff in the host country's PC office	25%	
	From a recruiter	21%	
	At PST	12%	
	At IST	12%	
	Word of mouth	8%	
	Mid-service mailing from PC	4%	
	Hotline	0%	
	University website	0%	
	At post's information resource center	0%	
	Other	0%	
	Ν		24

K9 Resources	RPCV Handbook	43%	
	Access to free job bulletins	43%	
	Career Resource Manual	39%	
	Applying to federal government with RPCV noncompetitive eligibility	32%	
	Electronic newsletter with job postings and career advice	32%	
	List of RPCVs willing to talk to me about their careers	25%	
	RPCV career conferences	25%	
	Connection with RPCVs through a mentoring program	25%	
	RPCV job search webinars	21%	
	Guide to speaking about my PC service to others (third goal)	18%	
	NOT SURE	18%	
	Self-assessment software (SIGI 3)	7%	
	Other	7%	
	Ν		28

K9: Which of the following resources do you think will be helpful as you exit Peace Corps service?

K10 Third Goal	Continue with volunteerism and service learning	79%	
	Speak to a group of adults about my experience	68%	
	Speak to school age children about my experience	64%	
	Join a RPCV group	54%	
	Write stories from my PC service on my own	54%	
	Participate in PC Week	7%	
	Write stories from my PC service in conjunction with CWWS	7%	
	Obtain and use PC third goal resources	4%	
	Other	4%	
	NOT SURE	4%	
	Ν		28

K10: Which of the following third goal (helping promote a better understanding of peoples on the part of Americans) activities do you plan to do when you return to the U. S.?