

Peace Corps Volunteer 2009 Annual Volunteer Survey

Burkina Faso October 8, 2009

Office of Strategic Information, Research and Planning

Table of Contents

Introduction to the 2009 Annual Volunteer Survey Report	3
Overview of the Post's 2009 Volunteer Survey Respondents	4
A. Applying to the Peace Corps	6
B. Preparation for the Peace Corps	8
C. Your Peace Corps Assignment	<u>9</u>
D. Training for Peace Corps Assignment	14
E. Volunteer Assignment Goals and Impact	17
F. Peace Corps Support	26
G. Your Safety and Security	32
H. Volunteers Working in HIV/AIDS	41
I. Your Life in the Peace Corps	42
J. Overall Assessment of Peace Corps Service	46
K. Activities After Peace Corps Service	55

Introduction to the 2009 Annual Volunteer Survey Report

This country report contains the tables and charts from the Volunteers in your country who completed the 2009 Annual Volunteer Survey (AVS). The results provide a picture of the activities, experiences and views of Peace Corps Volunteers in 2009. The results show areas where Volunteers' needs are met and identify areas where improvements may be needed. The survey was fielded from May through August 2009.

A core set of questions was asked of all Volunteers. For the first time, Volunteers were also asked a series of questions relevant to their time in country:

- Volunteers in country 8 or less months were asked about applying to and preparing for the Peace Corps.
- Volunteers in country 18 or less months were asked about the effectiveness of their preservice training (PST).
- Volunteers in country 19 or more months were asked about their post-service plans, as well as the Peace Corps' resources for their post-service transition.

Tables and graphs are labeled by survey section and the survey question. The tables show the <u>percent</u> of post respondents that selected each choice and the <u>total number</u> of post respondents that answered the question. The number of responses for each question will vary, depending on:

- whether the question was asked of all Volunteers or only the Volunteers in-country a certain number of months and
- how many of the Volunteers who were "eligible" to answer the question did respond.

Most survey questions asked respondents to select only one from a set of choices. The percentages for the "select one" responses add up to 100 percent. Other questions asked Volunteers to "mark all that apply" in situations, for example, where it is likely that respondents are involved in more than one secondary activity. The percentages of the "mark all that apply" responses will total more than 100 percent; each percentage equals the number of respondents selecting that choice divided by the number of respondents who answered the question.

Posts are encouraged to compare these 2009 results with the 2006 and 2008 survey results to note trends and changes over time. Because questions are revised from one survey to the next, a crosswalk between the 2008 and 2009 questions is posted on the OSIRP intranet page under 2009 AVS Reports "Reference Documents." The earlier 2008 survey global, regional and post reports are also posted on the OSIRP Intranet page.

Volunteers' extensive narrative responses to the 29 open-ended questions on the survey are in the post's 2009 Annual Volunteer Survey Open Ended Reponses report. All Volunteers' narrative responses to key questions will be analyzed for global themes and presented in a later report.

The number of surveys for each post includes surveys submitted online by Volunteers and completed paper surveys sent to the Peace Corps headquarters for hand-entry into the online survey system. The final count may include mostly completed partial surveys added to the final dataset after the survey closed.

Overview of the Post's 2009 Volunteer Survey Respondents

This overview presents basic information about the characteristics of Volunteers who completed the 2009 Annual Volunteer Survey at post.

Completed Surveys by Months in Country

	8 months or less		9 to 18 months		19 months or more		Total	
	Number	Percent	Number	Percent	Number	Percent	Number	Percent
Months3grp	11	14%	32	41%	36	46%	79	100%

L1: What is your age?

	20-29	30-49	50+	Total	
AGE3grp	87%	12%	1%	78	

L2: What is your gender?

	Female	Male	Total	
GENDER	61%	39%	77	

Completed surveys by project.

-		
	Count	Column N %
Community Health Development Project	29	37%
Girls' Education and Empowerment	15	19%
Secondary Education - Math/Science	23	29%
Small Enterprise Development Project	11	14%
Other. Please specify	1	1%
Total	79	100%

C2: Which best describes the focus of your primary assignment/work?

		Percent	Number
C2	Health extension	32%	25
	Math/science teaching	27%	21
	Community development	10%	8
	Other education	9%	7
	Business education/advising	8%	6
	Youth development	5%	4
	HIV/AIDS	3%	2
	Information & communications technology (ICT)	3%	2
	Other: Please specify	1%	1
	Agroforestry	1%	1
	NGO development	1%	1
	Agriculture/fish/livestock	1%	1
	Urban & regional planning/municipal development		
	Water sanitation		
	Forestry/parks		
	Environmental education		
	Teacher training		
	English teaching		
	Total	100%	79

C2.TEXT: Which of the following initiatives does your primary work include? Other (specify)

	<u> </u>		· · · · · · · · · · · · · · · · · · ·	_
		PERCENT	NUMBER	
C2.TEXT	Open-ended results. Not responsive to request.			
				_
	Total	100%	79	

A. Applying to the Peace Corps

This section reports Volunteers' motivations in applying and accepting a Peace Corps assignment

A1: How important were the following factors in accepting a PC assignment?

	Not Important	Somewhat important	Important	NA	Total
Different culture	1 2 32		100%		11
Work experience		18%			11
Help others			100%		11
International experience		9%	91%		11
Language		45%	55%		11
Personal growth		18%	82%		11
U. S. job market	45%	45%	9%		11
Serve my country	45%	55%			11
Travel/adventure		27%	73%		11
Other: Please specify below	14%			86%	7

A1_OTHER: How important were the following factors in accepting a PC assignment? Other (specify)

	· · · · · · · · · · · · · · · · · · ·	-p	
		PERCENT	NUMBER
A1_OTHER		100%	79
	Total	100%	79

A2. What prompted you to apply to the PC? Mark all that apply.

	zz. What prompted you to apply to	PCV Responses	% Involved in Initiative	Total PCVs Responding
What prompted you to apply to PC	Personal interest in the Peace Corps	9	82%	
	Returned Peace Corps Volunteer (e.g., someone you met or know personally	4	36%	
	Peace Corps website	3	27%	
	Other: Please specify	3	27%	
	Returned Peace Corps Volunteer who spoke to your school or group about the Peace Corps	2	18%	
	Article or book about the Peace Corps	2	18%	
	Peace Corps recruiter	1	9%	
	Peace Corps campus or community information session	1	9%	
	Radio, TV, or print advertisement Peace Corps material in the mail			
	Total			11

Percents may total to more than 100% since Volunteers were asked to "Mark all that apply."

A2.OTHER.TEXT: What prompted you to apply to the PC? Other (specify)

	, ,	(1 77	
	·	PERCENT	NUMBER
A2.OTHER.TEXT	Open-ended results. Not responsive to request.		
	Total	100%	79

B. Preparation for the Peace Corps

This section reports on Volunteers' assessment of the materials and information available before their service.

B1: How useful was the information on the PC website in preparing you for the realities of living and working as a Volunteer?

	Not at all 1	2	3	4	Extremely 5	Don't know (did not access information)	Total
B1		9%	55%	27%	9%	,	11

B2: How useful were the PC materials about your country in helping you prepare for your service?

-	Not at all 1	2	3	4	Extremely 5	Don't know (did not access information)	Total
B2	9%	18%	27%	45%			11

B3: How useful were the materials you received from the PC about your primary assignment in helping you prepare for your service?

						Don't know (did not	
	Not at all 1	2	3	4	Extremely 5	access information)	Total
В3	9%	45%	18%	27%			11

B4: How useful were the materials you received from the PC regarding the need for flexibility in adapting to your work?

						Don't know (did not	
	Not at all 1	2	3	4	Extremely 5	access information)	Total
B4		18%	64%	18%			11

B7: How prepared do you feel to meet the challenges of PC service?

	Not at all 1	2	3	4	Exceptionally 5	Total
B7			82%	18%		11

C. Your Peace Corps Assignment

This section reports Volunteers' primary assignment work and secondary activities. The term "primary assignment" refers to the Volunteers' assignment which is part of an overall project plan designed by your host country partners and in-country Peace Corps staff.


C3: Which of the following activities does your primary assignment/work include? Mark all that apply.

		арріу.		
		PCV Responses	% Involved in Initiative	Total PCVs Responding
\$C3PrmAct	Working with youth	46	59%	
	HIV/AIDS	44	56%	
	Girls' education	40	51%	
	Nutrition education	32	41%	
	Income generation	19	24%	
	English teaching	16	21%	
	Literacy	15	19%	
	Child survival	14	18%	
	Water and sanitation	14	18%	
	WID/GAD	12	15%	
	Information and communications technology (ICT)	10	13%	
	Microenterprise development	10	13%	
	World Wise Schools/ Correspondence Match	10	13%	
	Arts	9	12%	
	Community food security (production/marketing)	9	12%	
	Household food security	9	12%	
	Rural development	9	12%	
	Working with NGO(s)	9	12%	
	Business advertising	8	10%	
	Environment work	8	10%	

Mobilize host country nationals (HCNs) to volunteer	8	10%	
Sports/fitness	6	8%	
Working with special groups (e.g., disabled, elderly, ethnic minorities, orphans)	5	6%	
Other: Please specify	5	6%	
Biodiversity conservation	4	5%	
Library development	4	5%	
Natural resources management	4	5%	
Urban development/municipal development	1	1%	
Total			78

Percents may total to more than 100% since Volunteers were asked to "Mark all that apply."

C3: Which of the following activities does your primary assignment/work include? Other (specify)



C4: Hours Spent on Primary Assignment During Average Work Week

	None	1-10 hrs	11-20 hrs	21-30 hrs	31-40 hrs	More than 40 hrs	Total
C4Hrs6grp		18%	40%	33%	6%	3%	78

C4: How many hours do you spend on your primary assignment during an average work week?

	All Volunteers	Average	Lowest reported	Highest reported	Did not answer
C4	79	21.1	5	50	1


C5: Which of the following do your secondary activities (other than your primary assignment work) include? Mark all that apply.

		PCV Responses	% Involved in Initiative	Total PCVs Responding
\$C5SecAct	English teaching	40	53%	
	Working with youth	31	41%	
	Girls' education	26	34%	
	HIV/AIDS	26	34%	
	Income generation	22	29%	
	Environment work	21	28%	
	Nutrition education	21	28%	
	World Wise Schools/ Correspondence Match	16	21%	
	WID/GAD	14	18%	
	Working with NGO(s)	12	16%	
	Arts	11	14%	
	Literacy	11	14%	
	Community food security (production/marketing)	10	13%	
	Household food security	10	13%	
	Sports/fitness	10	13%	
	Mobilize host country nationals (HCNs) to volunteer	9	12%	
	Microenterprise development	8	11%	
	Water and sanitation	8	11%	

	_			
	tion and nications technology	6	8%	
Library	development	6	8%	
(e.g., di	g with special groups sabled, elderly, ethnic es, orphans)	6	8%	
Busines	s advertising	5	7%	
Natural	resources management	5	7%	
Rural de	evelopment	5	7%	
Other:	Please specify	4	5%	
Biodive	rsity conservation	3	4%	
Child su	ırvival	3	4%	
Urban d develop	levelopment/municipal ment	3	4%	
Total				76

Percents may total to more than 100% since Volunteers were asked to "Mark all that apply."

C5: Which of the following do your secondary activities include? Other (specify)



C5: No Secondary Activities

		Percent	Number
C5.NONE	No	99%	78
	Yes, I have no secondary activities	1%	1
	Total	100%	79

C6: Hours Spent on Secondary Activities During Average Work Week

	None	1-10 hrs	11-20 hrs	21-30 hrs	31-40 hrs	More than 40 hrs	Total
C6Hrs6grp		78%	17%	5%			77

C6. How many hours do you spend on secondary activities during an average work week?

	All Volunteers	Average	Lowest reported	Highest reported	Did not answer
C6	79	8.9	2	30	2

C7: How personally satisfying is your --?

	Not at all 1	2	3	4	Exceptionally 5	Total
Primary assignment	3%	14%	28%	46%	10%	79
Secondary project/activities	3%	4%	33%	53%	8%	78

D. Training for Peace Corps Assignment

This section reports Volunteers' assessments of the effectiveness of their Pre-Service Training and In-Service Training at post. In-Service Training (IST) includes: Reconnect; Technical IST; Mid-Service and Close of Service conferences; project management/leadership conferences; and other post-sponsored training sessions.

D1: (PCVs at post 18 months or less) How effective was your Pre-Service Training (PST) in preparing you to--

	Not effective	Poor	Adequate	Effective	Very Effective	NA/No training	Total
Manage cultural differences			28%	44%	28%		43
Deal with adjustment issues		2%	35%	42%	21%		43
Work with							
counterparts/community	2%	26%	51%	19%	2%		43
partners							
Use language needed in		14%	28%	40%	19%		43
work and social interactions		1170	2070	1070	1070		10
Perform technical aspects of	5%	23%	37%	16%	19%		43
your work	0,0	2070	0.70	1070	1070		.0
Work on your project goals	5%	26%	40%	21%	9%		43
and objectives	070	2070	1070	2170	070		10
Conduct a participatory							
community needs		5%	35%	47%	14%		43
assessment (e.g., PACA)							
Monitor your project goals	5%	12%	51%	26%	7%		43
and outcomes	0,0	1270	0170	2070	1 70		.0
Maintain your physical health			12%	19%	67%	2%	43
Maintain your			23%	37%	40%		43
mental/emotional health			23%	31 %	4070		43
Maintain your personal safety			14%	16%	70%		43
and security			1 + 70	1070	7078		43

D5: How effective was your In-Service Training (IST) in preparing you to--

	Not effective	Poor	Adequate	Effective	Very Effective	NA/No training	Total
Manage cultural differences		7%	33%	37%	11%	12%	75
Deal with adjustment issues		5%	35%	43%	8%	9%	75
Build and strengthen working relationships with counterparts/community partners		14%	41%	36%	7%	3%	74
Use language needed in work and social interactions	3%	9%	40%	31%	8%	9%	75
Perform technical aspects of your work		13%	29%	40%	16%	1%	75
Work on your project goals and objectives		8%	25%	55%	9%	3%	75
Conduct a participatory community needs assessment (e.g.,PACA)	1%	9%	27%	19%	11%	33%	75
Monitor project goals and outcomes		12%	33%	40%	9%	5%	75
Maintain your physical health		1%	24%	35%	25%	15%	75
Maintain your mental/emotional health		4%	29%	31%	21%	15%	75
Maintain your personal safety and security		1%	16%	45%	29%	8%	75

D8: Did you have this skill before joining the Peace Corps?

		-	
	No/ No answer	Yes	Total
Skills specific to my assignment	42	37	79
Assessing community needs	64	15	79
Organizing/implementing community activities	40	39	79
Building capacity of local organizations	62	17	79
Monitoring, reporting, and evaluating my work	16	63	79
Designing and implementing training sessions	48	31	79

D8: Is the skill needed for your Peace Corps work?

	No/ No answer	Yes	Total
Skills specific to my assignment	6	73	79
Assessing community needs	10	69	79
Organizing/implementing community activities	7	72	79
Building capacity of local organizations	13	66	79
Monitoring, reporting, and evaluating my work	7	72	79
Designing and implementing training sessions	14	65	79

D8: Have you had adequate Peace Corps training to acquire the skill?

	No/ No answer	Yes	Total
Skills specific to my assignment	18	51	69
Assessing community needs	8	66	74
Organizing/implementing community activities	17	54	71
Building capacity of local organizations	39	32	71
Monitoring, reporting, and evaluating my work	12	53	65
Designing and implementing training sessions	25	48	73

E. Volunteer Assignment Goals and Impact

This section reports Volunteers' self-assessments of their impact on the individuals and organizations in the communities in which they serve. At the end of this section, Volunteers' third goal activities, participation in Coverdell World Wise School/Correspondence Match (CWWS/CM) and use of Peace Corps resources to support their work are reported in questions.

E1: To what extent does your Volunteer work assignment address the following?

	Not at all 1	2	3	4	Exceptionally 5	NA	Total
Meets the objectives of the project plan	1%	6%	38%	42%	10%	1%	78
Builds local capacity for sustainability	6%	19%	46%	19%	8%	1%	78
Involves local people in planning and implementing activities	5%	9%	31%	37%	14%	4%	78
Complements other local development activities	8%	17%	27%	31%	12%	6%	78
Transfers skills to host country individuals and organizations	1%	10%	45%	29%	13%	1%	77
Mobilizes host country nationals (HCNs) to volunteer	16%	29%	34%	17%		5%	77
Helps promote a better understanding of Americans on the part of the peoples served (goal 2)	3%	6%	19%	40%	31%	1%	78
Helps promote a better understanding of other peoples on the part of Americans (goal 3)	6%	6%	24%	37%	24%	1%	78

E2: To what extent does your host community--?

	Not at all 1	2	3	4	Exceptionally 5	NA	Total
Need the assistance that you provided	3%	8%	25%	44%	19%		36
Want the assistance that you provided	8%	6%	28%	33%	25%		36

E3: How much impact does your assignment have on the capacities of your host counterparts/community partners?

	None 1	2	3	4	Exceptional 5	NA	Total
Ability to access information (e.g., library, Internet, etc.)	31%	19%	23%	18%	4%	5%	78
Leadership skills	8%	19%	51%	16%	3%	4%	77
Planning and management	6%	27%	30%	30%	3%	4%	77
Problem solving/critical thinking	6%	26%	34%	26%	5%	3%	77
Self-esteem	8%	22%	28%	33%	5%	4%	76
Technical skills	10%	23%	31%	29%	5%	1%	77
Use of local resources	7%	14%	34%	34%	8%	3%	76
Use of external resources (e.g., grants, international NGOs)	23%	27%	25%	16%	8%	1%	77
Better understanding of Americans	1%	4%	13%	40%	40%	1%	77
Other: Please specify below	6%					94%	31

E3: How much impact does your assignment have on the capacities of your host counterparts/community partners? Other (specify)

	Column N %	Count	Row N %
Open-ended results. Not respons E3_OTHER	ive to request.		
Total		79	100%

E4: How much impact does your assignment have on the capacities of your host individuals with whom you work?

with whom you work?							
	None 1	2	2	4	Exceptional	NA	Total
	None 1	2	3	4	5	NA	Total
Ability to access	222/	4507	9994	2224	904	201	70
information (e.g., library, Internet, etc.)	22%	15%	26%	23%	8%	6%	78
Leadership skills	6%	19%	35%	31%	9%		78
Planning and management	8%	26%	35%	24%	6%	1%	78
Problem solving/critical thinking	8%	18%	33%	24%	17%		78
Self-esteem	4%	6%	36%	35%	19%		78
Technical skills	4%	21%	37%	28%	10%		78
Use of local resources	6%	17%	33%	35%	8%	1%	78
Use of external resources (e.g., grants, international NGOs)	28%	27%	22%	12%	8%	4%	78
Better understanding of Americans	1%	4%	13%	36%	46%		78
Other: Please specify below	10%	3%		6%		81%	31


E4: How much impact does your assignment have on the capacities of your host individuals with whom you work? Other (specify)

		Column N %	Count	Row N %		
E4_OTHER Open-ended results. Not responsive to request.						
	Total		79	100%		

E5: To what extent does your assignment enhance the capacities of organizations with whom you work?

	None 1	2	3	4	Exceptional 5	NA	Total
Identifying and prioritizing organizational needs	12%	23%	39%	16%	3%	8%	77
Leadership	14%	21%	40%	18%		6%	77
Management	11%	28%	37%	17%	1%	7%	76
Monitoring and evaluation	16%	28%	36%	13%	1%	7%	76
Planning and implementing organizational activities	6%	14%	45%	25%	4%	5%	77
Teamwork/participatory decision-making	8%	16%	51%	15%	4%	7%	75
Use of local resources	8%	10%	49%	23%	4%	5%	77
Ability to mobilize, manage, and sustain local volunteers	22%	32%	31%	6%	3%	5%	77
Other: Please specify below	11%					89%	27

E5: To what extent does your assignment enhance the capacities of organizations with whom you work? Other (specify)



E6: How effective have you been in transferring knowledge and skills to help the following persons or groups build their capacities?

	Not at all 1	2	3	4	Exceptionally 5	NA	Total
Your counterpart/community partner	8%	24%	33%	24%	8%	3%	78
Another institution/organization	14%	14%	47%	17%	4%	4%	78
Members of your host community	3%	12%	38%	36%	10%	1%	78
Other: Please specify below	8%			4%	4%	84%	25

E7: To what extent have HC individuals gained a better understanding of Americans? Includes "Too early to tell."

	Not at all	Minimally	Moderately	Considerably	Exceptionally	Too early to tell	Total
E7	0%	3%	24%	54%	18%	1%	79

E7: To what extent have HC individuals gained a better understanding of Americans? Excludes "Too early to tell."

	Not at all	Minimally	Moderately	Considerably	Exceptionally	Total
E7		3%	24%	55%	18%	78

E9. In which of the following third goal activities have you participated during your PC service?

		PCV Responses	% Doing This	Total PCVs Responding
\$E9Goal3Acts	Electronic updates	73	94%	
	Hard copy/paper update	42	54%	
	Hosting American visitors	40	51%	
	Personal website or blog	40	51%	
	Enrollment in the CWWS/CMS program	36	46%	
	Pen pal program/letter exchange	17	22%	
	While on home leave, spoke at a school or community group	13	17%	
	Podcasted/created a slide show or video posted online	3	4%	
	Other please specify	2	3%	
	Peace Corps Week activities			
	Total			78

Percents may total to more than 100% since Volunteers were asked to "Mark all that apply."

E9: When asked about third goal activities, Volunteer answered "No involvement in third goal activities."

	Have done third goal activities	No third goal activities	Total
Peace Corps' third goal is to "help promote a better understanding of other peoples on the part of Americans." In which of the following third goal activities, including your contact with family and friends, have you participated during your Peace Corps	100%		79

E10: Would you recommend participation in the CWWS CMS to other Volunteers?

	I have not participated in	I have participated in CWWS/CM & would	I have participated in CWWS/CM and would	
	CWWS/CM.	recommend it	NOT recommend it	Total
E10	52%	43%	5%	75

E11: To what extent have Americans gained a better understanding of HCNs? Includes "Too early to tell."

	Not at all	Minimally	Moderately	Considerably	Exceptionally	Too early to tell	Total
E11	1%	4%	18%	45%	31%	1%	78

E11: To what extent have Americans gained a better understanding of HCNs? Excludes "Too early to tell."

	Not at all	Minimally	Moderately	Considerably	Exceptionally	Total
E11	1%	4%	18%	45%	31%	77

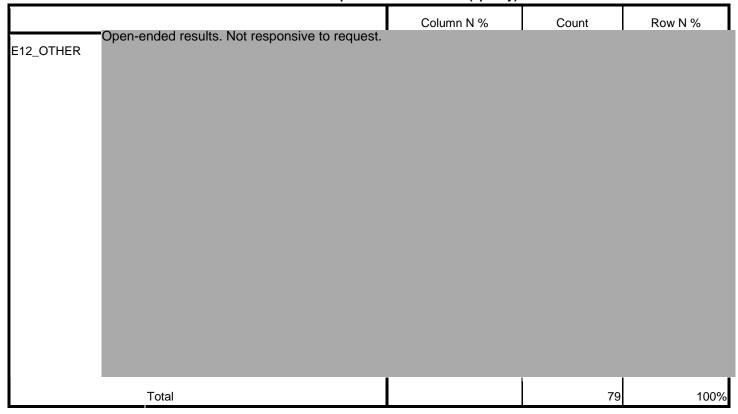
E12: Which of the following resources have been useful to you in your third goal activities?

	Yes
Coverdell World Wise Schools staff (Useful)	17
Contact with other Peace Corps staff in Washington, D.C. (Useful)	6
Information at staging (Useful)	38
Information from your post sent to you before departure (Useful)	44
Internet (Useful)	70
Invitation kits (Useful)	40
Material in staging packet (Useful)	40
Peace Corps staff at post (e.g., World Wise School contact) (Useful)	15
Recruiting (Useful)	20
Resources available from Coverdell World Wise Schools (Useful)	8
Resources available on Peace Corps website (e.g., third goal section) (Useful)	25
Training on third goal (Useful)	10
Other: Please specify below (Useful)	4

E12: Which of the following resources would/will be helpful to you in your third goal activities?

	Yes
Coverdell World Wise Schools staff (Would be helpful)	21
Contact with other Peace Corps staff in Washington, D.C. (Would be helpful)	21
Information at staging (Would be helpful)	11
Information from your post sent to you before departure (Would be helpful)	14
Internet (Would be helpful)	12
Invitation kits (Would be helpful)	7
Material in staging packet (Would be helpful)	9
Peace Corps staff at post (e.g., World Wise School contact) (Would be helpful)	11
Recruiting (Would be helpful)	6
Resources available from Coverdell World Wise Schools(Would be helpful)	15
Resources available on Peace Corps website (e.g., third goal section) (Would be helpful)	19
Training on third goal (Would be helpful)	23
Other: Please specify below (Would/will be helpful)	1

E12: Other useful/helpful resources? Other (specify)



E13: Do you know about the Peace Corps Partnership Program (PCPP)?

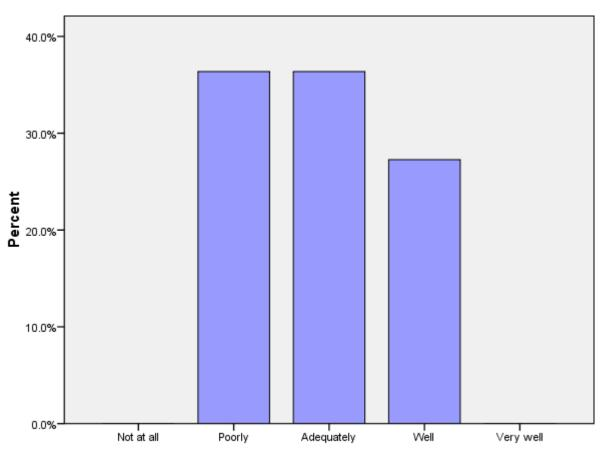
	No	Yes, but I haven't used it.	Yes, I have used it.	Total
E13	6%	81%	13%	78

F. Peace Corps Support

This section reports Volunteers' assessments of in-country Peace Corps.

F1 (PCVs at post 9+ months): How prepared for your arrival were the host people with whom you work?

-	Not at all	Poorly	Adequately	Well	Very well	Total
F1		36%	36%	27%		11



F1: When you arrived at your community, how prepared for your arrival were the host people with whom you work?

F2: How satisfied are you with the health care you received from your PCMO(s)?

	Not at all	Minimally	Adequately	Considerably	Exceptionally	Not Used	Total
F2		4%	19%	20%	54%	3%	79

F3: How satisfied are you with the following support provided by in-country PC staff?

	Not at all 1	2	3	4	Completely 5	NA	Total
Administrative/logistical	1%	9%	28%	38%	24%		79
Cross-cultural		6%	20%	42%	32%		79
Emotional	5%	10%	28%	29%	22%	6%	79
Feedback on my work reports	8%	20%	34%	23%	13%	3%	79
Job assignment	5%	11%	35%	29%	19%		79
Language learning	5%	14%	25%	35%	20%		79
Medical		8%	13%	33%	46%	1%	79
Safety and security		3%	13%	30%	54%		79
Site selection/preparation	5%	11%	29%	33%	22%		79
Technical skills	8%	13%	37%	33%	10%		79

F4: How satisfied are you with the Peace Corps allocation of time and resources to mental

health/adjustment issues?

	Not at all satisfied				Completely	
	1	2	3	4	satisfied 5	Total
F4	1%	14%	23%	39%	23%	79

F5: What level of PC support have you received to help cope with stress from issues such as HIV/AIDS, food insecurity, etc. in your community? (Including PCVs w/no need for support)

	No support	Minimal support	Adequate support	Considerable support	Exceptional support	NA / I have no need for support	Total
F5	1%	18%	22%	16%	4%	39%	79

F5: What level of PC support have you received to help cope with stress from issues such as HIV/AIDS, food insecurity, etc. in your community? (Excluding PCVs w/no need for support)

	No support	Minimal support	Adequate support	Considerable support	Exceptional support	Total
F5	2%	29%	35%	27%	6%	48

F6: How would you rate your interaction with the Country Director in terms of the following?

	Not adequate	Adequate	Total
Responsiveness to my issues	9%	91%	79
Informative content	10%	90%	78
My comfort level discussing issues	29%	71%	76
Adequacy of visits	24%	76%	75

F6b: How would you rate your interaction with the PTO/SRPTC in terms of the following?

	Not adequate	Adequate	Total
Responsiveness to my issues	12%	88%	66
Informative content	15%	85%	68
My comfort level discussing issues	22%	78%	65
Adequacy of visits	22%	78%	60

F6c: How would you rate your interaction with the APCD/Program Manager in terms of the following?

	Not adequate	Adequate	Total
Responsiveness to my issues	19%	81%	78
Informative content	15%	85%	78
My comfort level discussing issues	17%	83%	75
Adequacy of visits	12%	88%	74

F6d: How would you rate your interaction with the PCMO in terms of the following?

	Not adequate	Adequate	Total
Responsiveness to my issues	6%	94%	78
Informative content	4%	96%	78
My comfort level discussing issues	7%	93%	76
Adequacy of visits	8%	92%	74

F6e: How would you rate your interaction with the Safety and Security Coordinator in terms of the following?

	Not adequate	Adequate	Total
Responsiveness to my issues	1%	99%	78
Informative content	3%	97%	78
My comfort level discussing issues	8%	92%	76
Adequacy of visits	10%	90%	71

F6f: How would you rate your interaction with the Training Manager in terms of the following?

	Not adequate	Adequate	Total
Responsiveness to my issues	18%	82%	76
Informative content	17%	83%	76
My comfort level discussing issues	28%	72%	74
Adequacy of visits	22%	78%	68

F6g: How would you rate your interaction with administrative staff in terms of the following?

	Not adequate	Adequate	Total
Responsiveness to my issues	10%	90%	78
Informative content	12%	88%	77
My comfort level discussing issues	12%	88%	74
Adequacy of visits	16%	84%	69

F6h: How would you rate your interaction with other post staff (please specify) in terms of the following?

	Not adequate	Adequate	Total
Responsiveness to my issues	20%	80%	5
Informative content	12%	88%	8
My comfort level discussing issues	12%	88%	8
Adequacy of visits	20%	80%	5

F7: To what extent is your CD aware of Volunteer issues and concerns through interactions with Volunteers?

	Not at all	Minimally	Adequately	Considerably	Completely	Total
F7	3%	11%	35%	43%	8%	79

F8: What is the most effective way you use to communicate with PC staff?

Most effective	Text messaging	58%	46
	Cellphone (voice)	18%	14
	In-person visits	15%	12
	Email/ Internet	6%	5
	Telephone not at residence or work	1%	1
	Telephone at residence or work	1%	1
	Other. Please specify		
	Letters		
	CB radio		
	Total	100%	79

F8: What is the second most effective way you use to communicate with PC staff?

Second most effective	Cellphone (voice)	38%	30
	Text messaging	23%	18
	Email/ Internet	22%	17
	In-person visits	14%	11
	Telephone at residence or work	4%	3
	Other. Please specify		
	Telephone not at residence or work		
	Letters		
	CB radio		
	Total	100%	79

F8: What is the third most effective way you use to communicate with PC staff?

	,,		
(C11_THREE) Third most effective	Email/ Internet	47%	37
	Cellphone (voice)	20%	16
	In-person visits	15%	12
	Text messaging	13%	10
	Other. Please specify	3%	2
	Telephone at residence or work	1%	1
	Letters	1%	1
	Telephone not at residence or work		
	CB radio		
	Total	100%	79

F9: How do you rate the effectiveness of your communication resources for contacting in-country PC staff?

	Very poor	Poor	Adequate	Good	Good Excellent	
F9		5%	37%	39%	19%	79

G. Your Safety and Security

This section reports on how safe and informed about their safety Volunteers feel. Their experiences with reported and unreported crimes are summarized.

G1: How safe do you feel ...?

	N	0, 0,	Adequately		·	T
	Not at All Safe	Often Safe	Safe	Usually Safe	Very Safe	Total
Where you live		4%	10%	19%	67%	79
Where you work			6%	14%	80%	79
When you travel in-country		3%	39%	39%	19%	79
City where main Peace Corps office is located		9%	39%	37%	15%	79

G2: Please indicate the number of times you experienced the following types of discrimination/harassment.

	Never	Once	2-5 times	6-10 times	11-25 times	26+ times	Total
Age	88.5%	3.3%	3.3%	4.9%			61
Anti-American	77.0%	8.2%	13.1%	1.6%			61
Disability	100.0%						60
Gender	65.6%	4.9%	11.5%	4.9%		13.1%	61
Racial/color	58.1%	9.7%	6.5%	1.6%	6.5%	17.7%	62
Religious	95.0%	3.3%	1.7%				60
Sexual (verbal)	73.3%	6.7%	13.3%	1.7%	1.7%	3.3%	60
Sexual (physical)	90.0%	6.7%	3.3%				60
Sexual orientation	100.0%						60

G2: Please indicate the number of times you reported discrimination/harassment events to PC.

	Never	Once	2-5 times	6-10 times	11-25 times	26+ times	Total
Age	87.5%	12.5%					8
Anti-American	100.0%						16
Disability	100.0%						1
Gender	95.5%		4.5%				22
Racial/color	100.0%						27
Religious	100.0%						3
Sexual (verbal)	77.8%	16.7%	5.6%				18
Sexual (physical)	71.4%	28.6%					7
Sexual orientation	100.0%						1

G3: Please indicate the number of times you experienced the following types of crimes.

co. I loade maidate the number of times you experienced the following types of crimics.							
	Never	Once	2-5 times	6-10 times	11-25 times	26+ times	Total
Burglary	87.9%	9.1%	3.0%				66
Theft	70.8%	15.4%	13.8%				65
Robbery	96.8%	3.2%					62
Physical assault	91.9%	6.5%	1.6%				62
Aggravated assault	98.4%	1.6%					62
Sexual assault	95.2%	3.2%	1.6%				62
Rape	100.0%						62

G3: Please indicate the number of times you reported the following crimes to Peace Corps.

			-				
	Never	Once	2-5 times	6-10 times	11-25 times	26+ times	Total
Burglary	12.5%	75.0%	12.5%				8
Theft	52.9%	41.2%	5.9%				17
Robbery	66.7%	33.3%					3
Physical assault	83.3%	16.7%					6
Aggravated assault	33.3%	66.7%					3
Sexual assault	75.0%	25.0%					4
Rape	100.0%						1

G4a: If you did not report your experience with burglary, please your reason(s) for not reporting.

				Total PCVs
		PCV Responses	% Reason Not Rptd	Responding
\$NoRpBurg	It might hurt my relationship with the community	2	67%	
	I did not think the PC could help	1	33%	
	I felt it was too minor or common to report	1	33%	
	I believed it could result in changing sites			
	Concerns of a possible breach in confidentiality			
	Reporting might result in disciplinary action against me			
	Other			
	Total			3

^{*}Percents may total to more than 100% since Volunteers were asked to "mark all that apply."

G4b: If you did not report your experience with theft, please your reason(s) for not reporting.

		PCV Responses	% Reason Not Rptd	Total PCVs Responding
\$NoRpTheft	I did not think the PC could help	8	80%	
	I felt it was too minor or common to report	8	80%	
	It might hurt my relationship with the community	2	20%	
	Other	2	20%	
	I believed it could result in changing sites			
	Concerns of a possible breach in confidentiality			
	Reporting might result in disciplinary action against me			
	Total			10

^{*}Percents may total to more than 100% since Volunteers were asked to "mark all that apply."

G4c: If you did not report your experience with robbery, please your reason(s) for not reporting.

		PCV Responses	% Reason Not Rptd	Total PCVs Responding
\$NoRpRobb	I felt it was too minor or common to report	1	100%	
	I did not think the PC could help			
	I believed it could result in changing sites			
	Concerns of a possible breach in confidentiality			
	Reporting might result in disciplinary action against me			
	It might hurt my relationship with the community			
	Other			
	Total			1

^{*}Percents may total to more than 100% since Volunteers were asked to "mark all that apply."

G4d: If you did not report your experience with physical assault, please your reason(s) for not reporting.

		PCV Responses	% Reason Not Rptd	Total PCVs Responding
\$NoRpPhAs	I did not think the PC could help	2	67%	
	Other	2	67%	
	I felt it was too minor or common to report	1	33%	
	I believed it could result in changing sites			
	Concerns of a possible breach in confidentiality			
	Reporting might result in disciplinary action against me			
	It might hurt my relationship with the community			
	Total			3

^{*}Percents may total to more than 100% since Volunteers were asked to "mark all that apply."

G4: If you did not report your experience with aggravated assault, please your reason(s) for not reporting.

		PCV Responses	% Reason Not Rptd	Total PCVs Responding
\$NoRpAgAs	I did not think the PC could help I believed it could result in changing sites I felt it was too minor or common to report			
	Concerns of a possible breach in confidentiality Reporting might result in disciplinary			
	action against me It might hurt my relationship with the community			
	Other Total			

^{*}Percents may total to more than 100% since Volunteers were asked to "mark all that apply."

G4e: If you did not report your experience with sexual assault, please your reason(s) for not reporting.

		PCV Responses	% Reason Not Rptd	Total PCVs Responding
\$NoRpSxAs	I felt it was too minor or common to report	2	50%	
	I did not think the PC could help	1	25%	
	Reporting might result in disciplinary action against me	1	25%	
	I believed it could result in changing sites			
	Concerns of a possible breach in confidentiality			
	It might hurt my relationship with the community			
	Other			
	Total			

^{*}Percents may total to more than 100% since Volunteers were asked to "mark all that apply."

G4f: If you did not report your experience with rape, please your reason(s) for not reporting.

		PCV Responses	% Reason Not Rptd	Total PCVs Responding
\$NoRpRape	I did not think the PC could help			
	I believed it could result in changing sites			
	I felt it was too minor or common to report			
	Concerns of a possible breach in confidentiality			
	Reporting might result in disciplinary action against me			
	It might hurt my relationship with the community			
	Other			
	Total			

^{*}Percents may total to more than 100% since Volunteers were asked to "mark all that apply."

H. Volunteers Working in HIV/AIDS

This section reports Volunteers' involvement in HIV/AIDS and their perceived effectiveness of their HIV/AIDS related activities.

H1: Which of the following best describes your involvement in HIV/AIDS activities?

	HIV/AIDS work is my primary	HIV/AIDS work is part of my secondary	Involved in HIV/AIDS efforts, not primary/secondary	Not involved in any HIV/AIDS	
	assignment.	activities.	work	related activities	Total
H1	20%	42%	30%	8%	79

H2: How well has PC training prepared you to undertake your HIV/AIDS activities?

	Not at all	Poorly	Adequately	Well	Very well	NA	Total
H2		8%	45%	34%	12%		73

H3: In working with HC individuals or groups, how would you rate the effectiveness of your specific HIV/AIDS activities? (Including the "Don't Know" responses)

	Seldom effective	Sometimes effective	Often effective	Almost always	Don't know	Total
H3	4%			14%		73

H3: In working with HC individuals or groups, how would you rate the effectiveness of your specific HIV/AIDS activities? (Excluding the "Don't Know" responses)

	Seldom effective	Sometimes effective	Often effective	Almost always effective	Total
НЗ	4%	31%	49%	15%	67

I. Your Life in the Peace Corps

This section reports on Volunteers' descriptions of and adjustments to their living conditions, including stress factors and how Volunteers cope with stress.

I1: Have you lived with a host country individual or family?

		Yes, I lived with a				
	Never lived with a	host country	Yes, in my	Yes, both during		
	host country	individual or family	community (not	PST and later in		
	individual or family	only	during PST).	my community.	Total	
l1		67%	1%	32%		78

12: How often do you interact with HCNs in community/family social events?

	Daily	Several times a week	Weekly	Several times a month	Monthly	Less than once a month	Total
12	32%	27%	19%	12%	9%	1%	78

I3: How well can you communicate in the language used by most people in your community?

	Not at all	Poorly	Adequately	Well	Very well	Total
13		40%	38%	16%	6%	77

I4: Do you have the following at your worksite?

	Never	Sometimes or more often	Total
Electricity	71%	29%	77
Running water	83%	17%	77

14: Do you have the following at your residence?

	Never	Sometimes or more often	Total
Electricity	71%	29%	73
Running water	85%	15%	73

I5: How well do your PC experiences match the expectations you had before you became a Volunteer?

	Not at all	Minimally	Moderately	Considerably	Exceptionally	Total
15	3%	10%	34%	42%	12%	77

17: To what extent do the following create stress and/or emotional health issues for you?

	Not at all				Exceptionally		
	stressful 1	2	3	4	stressful 5	NA	Total
Cultural issues	3%	36%	27%	29%	5%		77
Dealing with violence in country (e.g., civil unrest, domestic violence, corporal punishment)	42%	33%	13%	3%		9%	76
Health/medical problems	19%	35%	30%	10%		5%	77
Issues including family, friends, loved ones in U.S.	18%	32%	26%	17%	5%	1%	77
Isolation/loneliness	21%	21%	30%	16%	10%	3%	77
Local language	8%	27%	31%	25%	9%		77
Primary assignment	4%	34%	34%	20%	8%		76
Romantic relationships in- country	38%	21%	5%	5%	3%	29%	77
Interactions with other Volunteers	44%	44%	5%	4%	3%		77
Interactions with PC Staff	32%	38%	23%	6%			77
Safety and security	45%	37%	13%	4%	1%		76
Other: Please specify below		10%	10%		20%	60%	10

18: Please mark all of the typical ways in which you cope with stress.


		PCV Responses	% Using This Stress Reducer	Total PCVs Responding
\$I8LessStress	Leave the community for a time	68	88%	
	Talk with PCVs outside my community	67	87%	
	Talk with friends and family in US	66	86%	
	Pursue personal hobbies	61	79%	in the state of th
	Do sports	51	66%	in the state of th
	Talk with co-workers or friends (not PCVs)	44	57%	
	Get involved in other projects	39	51%	Tr.
	Talk with PCVs in my community	35	45%	
	Pray	25	32%	Tr.
	Talk with PC in-country staff	19	25%	10
	Meditate	17	22%	Tr.
	Talk with my host family	13	17%	10
	Do other activity (specify)	5	6%	Tr.
	Talk with Office of Special Services staff			
	Total			7

^{*}Percents total to more than 100% since Volunteers were asked to "mark all that apply."

18: Others I talk with to reduce stress

_	Percent	Number	
Open-ended r request.	esults. Not re	esponsive to	
Total	100%	79	

18: Other activities to reduce stress



18: When asked about ways of coping with stress, Volunteers who answered "No stress"

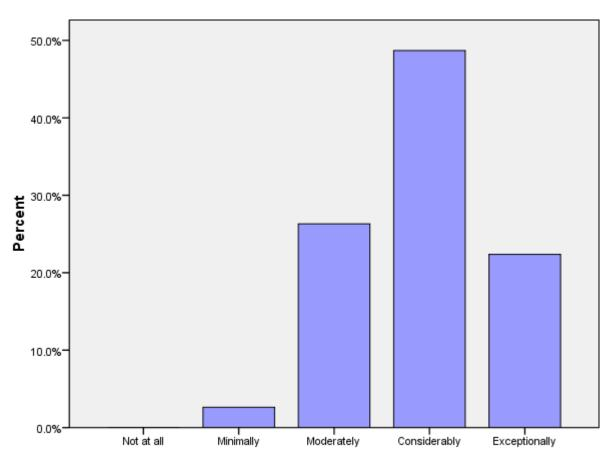
	No	Yes, I have no stress	Total
I8.NOSTRESS	100%		79

J. Overall Assessment of Peace Corps Service

This section reports Volunteers' level of satisfaction with their Peace Corps service and their expectations about completing their service.

J1a: How personally rewarding do you find your overall Peace Corps service?

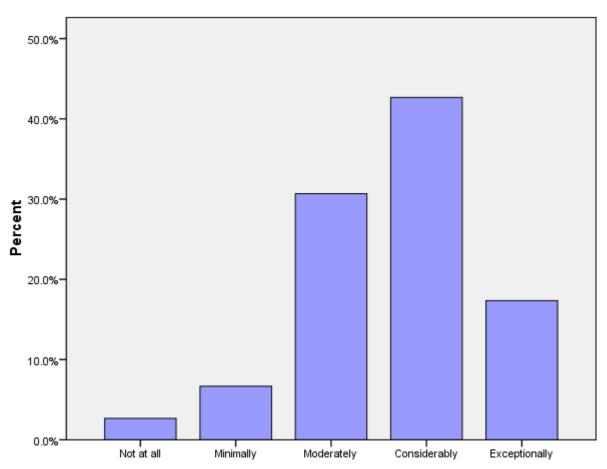
	Not at all	Minimally	Moderately	Considerably	Exceptionally	Total
J1A		3%	26%	49%	22%	76



J1a: How personally rewarding do you find your overall Peace Corps service?

J1b: How personally rewarding do you find your community involvement?

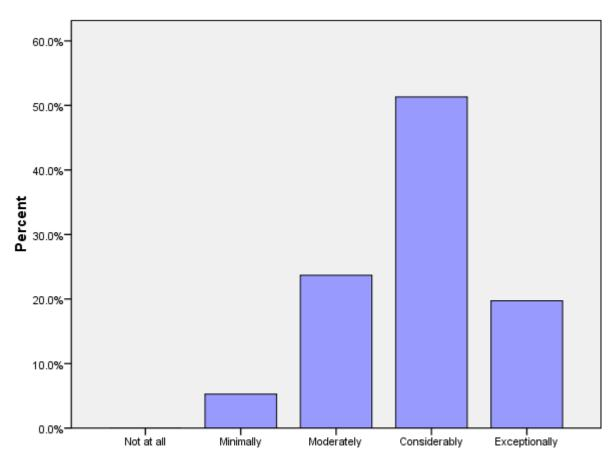
	Not at all	Minimally	Moderately	Considerably	Exceptionally	Total
J1B	3%	7%	31%	43%	17%	75



J1b: How personally rewarding do you find your community involvement?

J1c: How personally rewarding do you find your experience with other Volunteers?

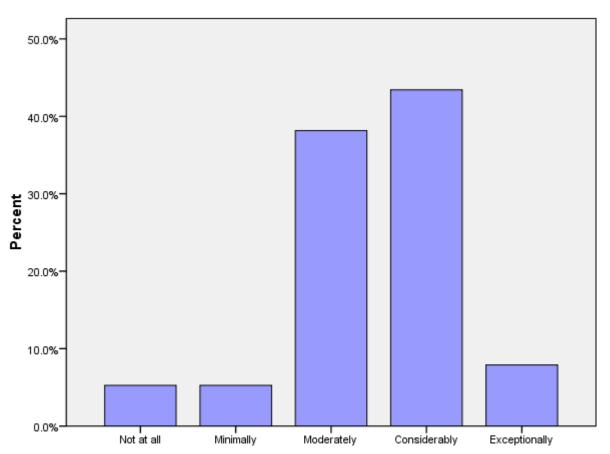
	Not at all	Minimally	Moderately	Considerably	Exceptionally	Total
J1C		5%	24%	51%	20%	76



J1c: How personally rewarding do you find your experience with other Volunteers?

J1d: How personally rewarding do you find your work with counterparts/community partners?

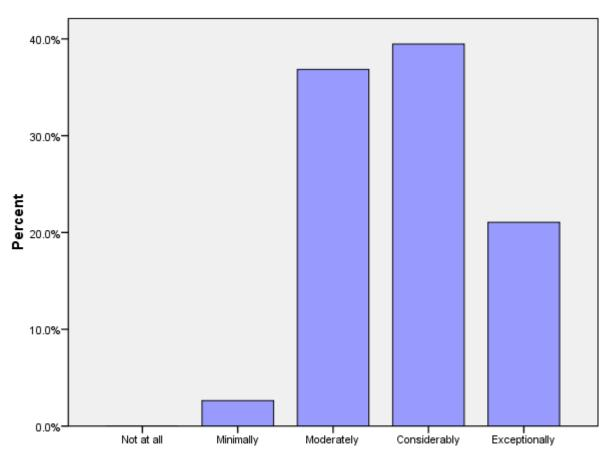
	Not at all	Minimally	Moderately	Considerably	Exceptionally	Total
J1D	5%	5%	38%	43%	8%	76



J1d: How personally rewarding do you find your work with counterparts/community partners?

J1e: How personally rewarding do you find your experience with other HCNs?

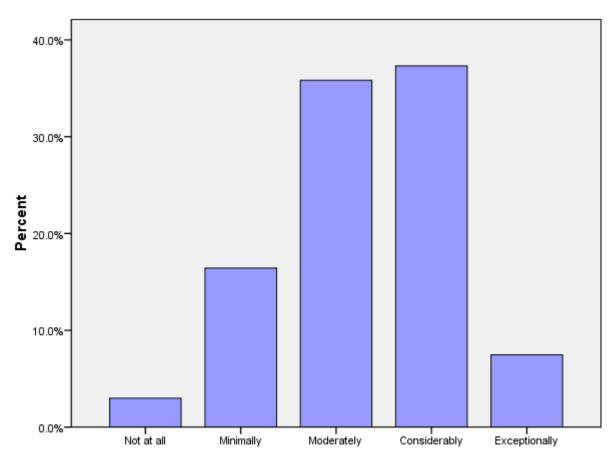
	Not at all	Minimally	Moderately	Considerably	Exceptionally	Total
J1E		3%	37%	39%	21%	76



J1e: How personally rewarding do you find your experience with other HCNs?

J2a (PCVs at post 9 months+ months): Please rate how well you think you achieved Goal 1.

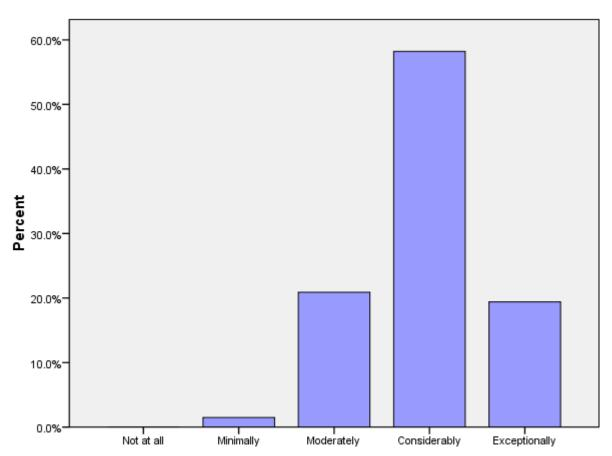
	Not at all	Minimally	Moderately	Considerably	Exceptionally	Total
J2A	3%	16%	36%	37%	7%	67



J2a (PCVs at post 9 months+ months): Rate how well you think you achieved Goal 1.

J2b: (PCVs at post 9 months+ months): Please rate how well you think you achieved Goal 2.

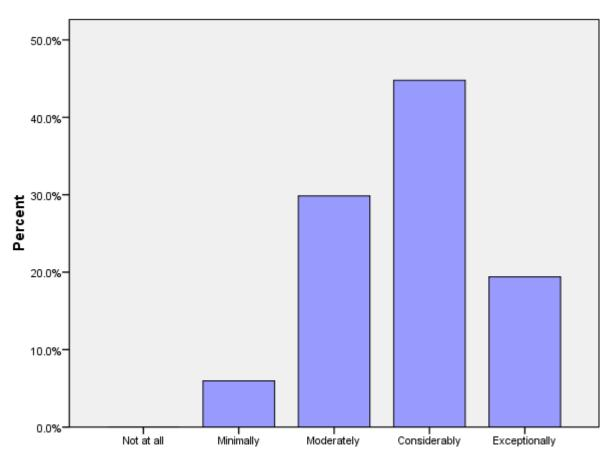
	Not at all	Minimally	Moderately	Considerably	Exceptionally	Total
J2B		1%	21%	58%	19%	67



J2b (PCVs at post 9 months+ months): Rate how well you think you achieved Goal 2.

J2c (PCVs at post 9 months+ months): Please rate how well you think you achieved Goal 3.

	Not at all	Minimally	Moderately	Considerably	Exceptionally	Total
J2C		6%	30%	45%	19%	67



J2c (PCVs at post 9 months+ months): Please rate how well you think you achieved Goal 3.

J3: Today, would you make the same decision to join the Peace Corps?

	No	Not likely	Possibly	Probably	Definitely	Total
J3		1%	6%	21%	71%	77

J4: Would you recommend Peace Corps service to others you think are qualified?

		No	Not likely	Possibly	Probably	Definitely	Total
J	14	1%	3%	16%	18%	62%	77

J5: Do you intend to complete your Peace Corps service?

	No	Not sure	Yes	Might extend	Total
J5	3%		68%	30%	77

J6: Would your host country benefit most if the Peace Corps program was---?

				Refocused/redesig			
		Discontinued	Reduced	ned	Maintained as is	Expanded	Total
I	J6	1%		32%	14%	52%	77

K. Activities After Peace Corps Service

This section reports on Volunteers' plans for after they have completed their Peace Corps Service.

K1a: What are your plans after your Peace Corps service? Work in government.

Government						
In the U.S.	In your host country	In another country	N			
100%	0%	0%	4			

^{*} Percent of cases was used. Percentages will be greater than 100 since Volunteers were asked to select all that applied.

K1b: What are your plans after your Peace Corps service? Work in the private sector.

Private Sector						
In the U.S.	In your host country	In another country	N			
86%	0%	36%	14			

^{*} Percent of cases was used. Percentages will be greater than 100 since Volunteers were asked to select all that applied.

K1c: What are your plans after your Peace Corps service? Work for an NGO.

NGO						
In the U.S.	In your host country	In another country	N			
100%	0%	75%	4			

^{*} Percent of cases was used. Percentages will be greater than 100 since Volunteers were asked to select all that applied.

K1d: What are your plans after your Peace Corps service? Work for PC Response.

Peace Corps Response						
In the U.S.	In your host country	In another country	N			
20%	0%	80%	5			

^{*} Percent of cases was used. Percentages will be greater than 100 since Volunteers were asked to select all that applied.

K1e: What are your plans after your Peace Corps service? Continue to participate in volunteer activities.

Volunteer Activities						
In the U.S.	In your host country	In another country	N			
94%	6%	39%	18			

^{*} Percent of cases was used. Percentages will be greater than 100 since Volunteers were asked to select all that applied.

K1f: What are your plans after your Peace Corps service? Graduate school/academic credentialing.

Graduate School						
In the U.S.	In your host country	In another country	N			
100%	0%	0%	19			

^{*} Percent of cases was used. Percentages will be greater than 100 since Volunteers were asked to select all that applied.

K1g: What are your plans after your Peace Corps service? Travel.

	Tra	vel	
In the U.S.	In your host country	In another country	N
71%	24%	67%	21

^{*} Percent of cases was used. Percentages will be greater than 100 since Volunteers were asked to select all that applied.

K1h: What are your plans after your Peace Corps service? Other.

Other			
In the U.S.	In your host country	In another country	N
100%	12%	25%	8

^{*} Percent of cases was used. Percentages will be greater than 100 since Volunteers were asked to select all that applied.

K2:How prepared do you feel to share your Peace Corps experience and knowledge of your host country with others in the United States when you return?

	Not at all	Minimally	Moderately	Considerably	Total
How prepared do you feel to	0%	3%	22%	75%	
share your Peace Corps					
experience and knowledge of					
your host country with others in					36
the United States when you					
return?					

K3: How well do you feel Peace Corps has prepared you for life in the U. S. after you return?

	Not at all	Minimally	Moderately	Considerably	Exceptionally	Total
How well do you feel Peace	3%	17%	49%	17%	14%	
Corps has prepared you for life						
in the U. S. after your return?						35

K6: Have your life/career goals changed because of your Peace Corps service?

The same of the sa				
	No	Yes	Total	
Have your life/career goals changed	47%	53%		
because of your Peace Corps service?			32	

K7: How well informed are you about the following opportunities for returned Volunteers:

	Not informed	Somewhat informed	Well informed	N
Peace Corps Response	17%	81%	3%	36
Peace Corps' Fellows/USA program	0%	69%	31%	36
Noncompetitive eligibility	19%	72%	8%	36
RPCV Career Center in Washington, D.C.	50%	42%	8%	36
Returned Volunteer Services	40%	54%	6%	35

K8: How did you first learn about the Fellows/USA program?

	you mot lourn about the rollower		
Learn about Fellows/USA	PC Website	50%	
program	Word of mouth	36%	
	At COS Conference	33%	
	From a recruiter	22%	
	At IST	22%	
	At PST	17%	
	University website	6%	
	Mid-service mailing from PC	3%	
	At post's information resource center	3%	
	From staff in the host country's PC office	3%	
	Other	3%	
	Hotline	0%	
	N		36

^{*} Percent of cases was used. Percentages will be greater than 100 since Volunteers were asked to select all that applied.

K9: Which of the following resources do you think will be helpful as you exit Peace Corps service?

K9 Resources	Electronic newsletter with job postings and career advice	62%	
	Career Resource Manual	56%	
	RPCV Handbook	50%	
	Access to free job bulletins	50%	
	RPCV career conferences	47%	
	RPCV job search webinars	47%	
	List of RPCVs willing to talk to me about their careers	44%	
	Applying to federal government with RPCV noncompetitive eligibility	38%	
	Guide to speaking about my PC service to others (third goal)	32%	
	Connection with RPCVs through a mentoring program	18%	
	Self-assessment software (SIGI 3)	12%	
	NOT SURE	12%	
	Other	6%	
	N		34

^{*} Percent of cases was used. Percentages will be greater than 100 since Volunteers were asked to select all that applied.

K10: Which of the following third goal (helping promote a better understanding of peoples on the part of Americans) activities do you plan to do when you return to the U. S.?

	-increans, activities do you plan to do i		
K10 Third Goal	Continue with volunteerism and service learning	83%	
	Speak to school age children about my experience	64%	
	Speak to a group of adults about my experience	61%	
	Join a RPCV group	50%	
	Write stories from my PC service on my own	39%	
	Participate in PC Week	22%	
	NOT SURE	17%	
	Obtain and use PC third goal resources	11%	
	Other	3%	
	Write stories from my PC service in conjunction with CWWS	0%	
	N		36

^{*} Percent of cases was used. Percentages will be greater than 100 since Volunteers were asked to select all that applied.