

# Peace Corps Volunteer 2009 Annual Volunteer Survey

Kenya October 8, 2009

Office of Strategic Information, Research and Planning

# **Table of Contents**

Introduction to the 2009 Annual Volunteer Survey Report	3
Overview of the Post's 2009 Volunteer Survey Respondents	4
A. Applying to the Peace Corps	7
B. Preparation for the Peace Corps	10
C. Your Peace Corps Assignment	11
D. Training for Peace Corps Assignment	16
E. Volunteer Assignment Goals and Impact	19
F. Peace Corps Support	27
G. Your Safety and Security	33
H. Volunteers Working in HIV/AIDS	42
I. Your Life in the Peace Corps	43
J. Overall Assessment of Peace Corps Service	47
K. Activities After Peace Corps Service	

# Introduction to the 2009 Annual Volunteer Survey Report

This country report contains the tables and charts from the Volunteers in your country who completed the 2009 Annual Volunteer Survey (AVS). The results provide a picture of the activities, experiences and views of Peace Corps Volunteers in 2009. The results show areas where Volunteers' needs are met and identify areas where improvements may be needed. The survey was fielded from May through August 2009.

A core set of questions was asked of all Volunteers. For the first time, Volunteers were also asked a series of questions relevant to their time in country:

- Volunteers in country 8 or less months were asked about applying to and preparing for the Peace Corps.
- Volunteers in country 18 or less months were asked about the effectiveness of their preservice training (PST).
- Volunteers in country 19 or more months were asked about their post-service plans, as well as the Peace Corps' resources for their post-service transition.

Tables and graphs are labeled by survey section and the survey question. The tables show the <u>percent</u> of post respondents that selected each choice and the <u>total number</u> of post respondents that answered the question. The number of responses for each question will vary, depending on:

- whether the question was asked of all Volunteers or only the Volunteers in-country a certain number of months and
- how many of the Volunteers who were "eligible" to answer the question did respond.

Most survey questions asked respondents to select only one from a set of choices. The percentages for the "select one" responses add up to 100 percent. Other questions asked Volunteers to "mark all that apply" in situations, for example, where it is likely that respondents are involved in more than one secondary activity. The percentages of the "mark all that apply" responses will total more than 100 percent; each percentage equals the number of respondents selecting that choice divided by the number of respondents who answered the question.

Posts are encouraged to compare these 2009 results with the 2006 and 2008 survey results to note trends and changes over time. Because questions are revised from one survey to the next, a crosswalk between the 2008 and 2009 questions is posted on the OSIRP intranet page under 2009 AVS Reports "Reference Documents." The earlier 2008 survey global, regional and post reports are also posted on the OSIRP Intranet page.

Volunteers' extensive narrative responses to the 29 open-ended questions on the survey are in the post's 2009 Annual Volunteer Survey Open Ended Reponses report. All Volunteers' narrative responses to key questions will be analyzed for global themes and presented in a later report.

The number of surveys for each post includes surveys submitted online by Volunteers and completed paper surveys sent to the Peace Corps headquarters for hand-entry into the online survey system. The final count may include mostly completed partial surveys added to the final dataset after the survey closed.

# **Overview of the Post's 2009 Volunteer Survey Respondents**

This overview presents basic information about the characteristics of Volunteers who completed the 2009 Annual Volunteer Survey at post.

#### **Completed Surveys by Months in Country**

	8 months or less		9 to 18 months		19 months or more		Total	
	Number	Percent	Number	Percent	Number	Percent	Number	Percent
Months3grp	27	69%	7	18%	5	13%	39	100%

## L1: What is your age?

	20-29	30-49	50+	Total	
AGE3grp	71%	18%	11%	38	

## L2: What is your gender?

	Female	Male	Total
GENDER	53%	47%	38

#### Completed surveys by project.

	Count	Column N %
Deaf Education	7	18%
Health - Water/Sanitation	3	8%
Secondary Education Math and Science	12	31%
Small Enterprise Development Project	15	38%
Other. Please specify	2	5%
Total	39	100%

C2: Which best describes the focus of your primary assignment/work?

		Percent	Number
C2	Math/science teaching	28%	11
	Business education/advising	18%	7
	Other: Please specify	15%	6
	Other education	8%	3
	Community development	8%	3
	Health extension	5%	2
	Information & communications technology (ICT)	5%	2
Agriculture/fish/li	Agriculture/fish/livestock	5%	2
	HIV/AIDS	3%	1
	English teaching	3%	1
	NGO development	3%	1
	Urban & regional planning/municipal development		
	Youth development		
	Water sanitation		
	Forestry/parks		
	Environmental education		
	Teacher training		
	Agroforestry		
	Total	100%	39

# C2.TEXT: Which of the following initiatives does your primary work include? Other (specify)

		PERCENT	NUMBER	
C2.TEXT	Open-ended results. Not responsive to request.			
	Total	100%	39	


# A. Applying to the Peace Corps

This section reports Volunteers' motivations in applying and accepting a Peace Corps assignment.

A1: How important were the following factors in accepting a PC assignment?

	Not Important	Somewhat important	Important	NA	Total
Different culture	4%	15%	81%		27
Work experience	19%	37%	44%		27
Help others		11%	89%		27
International experience	4%	19%	78%		27
Language	19%	41%	41%		27
Personal growth		4%	96%		27
U. S. job market	48%	37%	15%		27
Serve my country	31%	38%	31%		26
Travel/adventure		37%	63%		27
Other: Please specify below	10%		10%	80%	10

A1\_OTHER: How important were the following factors in accepting a PC assignment? Other (specify)



A2. What prompted you to apply to the PC? Mark all that apply.

		PCV Responses	% Involved in Initiative	Total PCVs Responding
What prompted you to apply to PC	Personal interest in the Peace Corps	21	78%	
	Peace Corps website	14	52%	
	Returned Peace Corps Volunteer (e.g., someone you met or know personally	12	44%	
	Peace Corps campus or community information session	7	26%	
	Other: Please specify	6	22%	
	Peace Corps recruiter	5	19%	
	Article or book about the Peace Corps	4	15%	
	Returned Peace Corps Volunteer who spoke to your school or group about the Peace Corps	3	11%	
	Radio, TV, or print advertisement	1	4%	
	Peace Corps material in the mail			
	Total			27

Percents may total to more than 100% since Volunteers were asked to "Mark all that apply."

# A2.OTHER.TEXT: What prompted you to apply to the PC? Other (specify)

	3333333	PERCENT	NUMBER
A2.OTHER.TEXT	Open-ended results. Not responsive to request.		
	Total	100%	39

# **B.** Preparation for the Peace Corps

This section reports on Volunteers' assessment of the materials and information available before their service.

B1: How useful was the information on the PC website in preparing you for the realities of living and working as a Volunteer?

						Don't know (did not	
	Not at all 1	2	3	4	Extremely 5	access information)	Total
B1		23%	27%	42%	4%	4%	26

#### B2: How useful were the PC materials about your country in helping you prepare for your service?

	Not at all 1	2	3	4	Extremely 5	Don't know (did not access information)	Total
B2	4%	19%	30%	41%	7%		27

# B3: How useful were the materials you received from the PC about your primary assignment in helping you prepare for your service?

	Not at all 1	2	3	4	Extremely 5	Don't know (did not access information)	Total
В3		33%	37%	30%			27

#### B4: How useful were the materials you received from the PC regarding the need for flexibility in adapting to your work?

	Not at all 1	2	3	4	Extremely 5	Don't know (did not access information)	Total
B4		19%	26%	41%	11%	4%	27

#### B7: How prepared do you feel to meet the challenges of PC service?

-	Not at all 1	2	3	4	Exceptionally 5	Total
B7			31%	46%	23%	26

# C. Your Peace Corps Assignment

This section reports Volunteers' primary assignment work and secondary activities. The term "primary assignment" refers to the Volunteers' assignment which is part of an overall project plan designed by your host country partners and in-country Peace Corps staff.

C3: Which of the following activities does your primary assignment/work include? Mark all that apply.

		PCV Responses	% Involved in Initiative	Total PCVs Responding
\$C3PrmAct	Working with youth	24	62%	. 3
	HIV/AIDS	20	51%	
	Business advertising	16	41%	
	Income generation	16	41%	
	Girls' education	14	36%	
	Sports/fitness	13	33%	
	World Wise Schools/ Correspondence Match	12	31%	
	Information and communications technology (ICT)	10	26%	
	English teaching	9	23%	
	Working with special groups (e.g., disabled, elderly, ethnic minorities, orphans)	9	23%	
	Environment work	8	21%	
	Nutrition education	8	21%	
	Literacy	7	18%	
	Working with NGO(s)	7	18%	
	Microenterprise development	6	15%	Tr.
	Rural development	6	15%	
	Arts	5	13%	
	Library development	5	13%	
	Natural resources management	5	13%	

Biodiversity conservation	4	10%	
Community food security (production/marketing)	3	8%	
Other: Please specify	3	8%	
Mobilize host country nationals (HCNs) to volunteer	2	5%	
Water and sanitation	2	5%	
Child survival	1	3%	
Household food security	1	3%	
Urban development/municipal development	1	3%	
WID/GAD	1	3%	
Total			39

Percents may total to more than 100% since Volunteers were asked to "Mark all that apply."

## C3: Which of the following activities does your primary assignment/work include? Other (specify)

	<u> </u>	, ,	\ \ \ \ \ \ \ \ \ \ \ \ \ \ \ \ \ \ \	
		Column N %	Count	Row N %
C3.OTHER.TEXT	Open-ended results. Not responsive to reque	st.		
	Total		39	100%

## C4: Hours Spent on Primary Assignment During Average Work Week

	None	1-10 hrs	11-20 hrs	21-30 hrs	31-40 hrs	More than 40 hrs	Total
C4Hrs6grp		5%	13%	21%	23%	38%	39

# C4: How many hours do you spend on your primary assignment during an average work

#### week?

	All Volunteers	Average	Lowest reported	Highest reported	Did not answer
C4	39	38.5	8	70	0


C5: Which of the following do your secondary activities (other than your primary assignment work) include? Mark all that apply.

				Total PCVs
	_	PCV Responses	% Involved in Initiative	Responding
\$C5SecAct	Working with youth	24	65%	
	HIV/AIDS	21	57%	
	Income generation	11	30%	
	Business advertising	10	27%	
	Working with special groups (e.g., disabled, elderly, ethnic minorities, orphans)	10	27%	
	Working with NGO(s)	10	27%	
	Environment work	9	24%	
	Information and communications technology (ICT)	9	24%	
	Literacy	8	22%	
	Microenterprise development	8	22%	
	Sports/fitness	8	22%	
	Library development	7	19%	
	Other: Please specify	7	19%	
	Arts	6	16%	
	Child survival	6	16%	
	Girls' education	6	16%	
	Nutrition education	6	16%	
	Mobilize host country nationals (HCNs) to volunteer	5	14%	
	Water and sanitation	5	14%	
	Natural resources management	4	11%	
	Rural development	4	11%	
	World Wise Schools/ Correspondence Match	4	11%	
	English teaching	3	8%	

Community food security (production/marketing)	2	5%	
Urban development/municipal development	2	5%	
WID/GAD	2	5%	
Biodiversity conservation	1	3%	
Household food security			
Total			37

Percents may total to more than 100% since Volunteers were asked to "Mark all that apply."

C5: Which of the following do your secondary activities include? Other (specify)



**C5: No Secondary Activities** 

	-	Percent	Number
C5.NONE	No	95%	37
	Yes, I have no secondary activities	5%	2
	Total	100%	39

## C6: Hours Spent on Secondary Activities During Average Work Week

	None	1-10 hrs	11-20 hrs	21-30 hrs	31-40 hrs	More than 40 hrs	Total
C6Hrs6grp		62%	22%	8%	3%	5%	37

## C6. How many hours do you spend on secondary activities during an average work week?

	All Volunteers	Average	Lowest reported	Highest reported	Did not answer
C6	39	13.8	2	60	2

# C7: How personally satisfying is your--?

	Not at all 1	2	3	4	Exceptionally 5	Total
Primary assignment	3%	21%	28%	21%	28%	39
Secondary project/activities	3%	3%	18%	37%	39%	38

# **D. Training for Peace Corps Assignment**

This section reports Volunteers' assessments of the effectiveness of their Pre-Service Training and In-Service Training at post. In-Service Training (IST) includes: Reconnect; Technical IST; Mid-Service and Close of Service conferences; project management/leadership conferences; and other post-sponsored training sessions.

D1: (PCVs at post 18 months or less) How effective was your Pre-Service Training (PST) in preparing you to-

	Not effective	Poor	Adequate	Effective	Very Effective	NA/No training	Total
Manage cultural differences		3%	24%	47%	26%		34
Deal with adjustment issues		9%	26%	38%	24%	3%	34
Work with							
counterparts/community		32%	38%	18%	9%	3%	34
partners							
Use language needed in		32%	35%	24%	9%		34
work and social interactions							
Perform technical aspects of	18%	35%	26%	21%			34
your work							
Work on your project goals	9%	24%	38%	21%	3%	6%	34
and objectives		,,	5575	,,	370	0,0	•
Conduct a participatory							
community needs	6%	18%	41%	21%	9%	6%	34
assessment (e.g., PACA)							
Monitor your project goals	6%	35%	32%	21%	3%	3%	34
and outcomes	0,0	00 70	0270	2170	370	370	01
Maintain your physical health			6%	24%	71%		34
Maintain your		20/	100/	250/	470/	20/	24
mental/emotional health		3%	12%	35%	47%	3%	34
Maintain your personal safety			00/	440/	<b>500</b> /		0.4
and security			6%	41%	53%		34

D5: How effective was your In-Service Training (IST) in preparing you to-

	Not effective	Poor	Adequate	Effective	Very Effective	NA/No training	Total
Manage cultural differences		8%	35%	32%	8%	16%	37
Deal with adjustment issues		5%	38%	41%	11%	5%	37
Build and strengthen working relationships with counterparts/community partners		11%	30%	35%	5%	19%	37
Use language needed in work and social interactions	5%	16%	27%	16%		35%	37
Perform technical aspects of your work	3%	22%	28%	22%	17%	8%	36
Work on your project goals and objectives	3%	22%	30%	27%	11%	8%	37
Conduct a participatory community needs assessment (e.g.,PACA)	8%	8%	41%	8%	3%	32%	37
Monitor project goals and outcomes	3%	19%	41%	19%	5%	14%	37
Maintain your physical health			24%	30%	43%	3%	37
Maintain your mental/emotional health		3%	22%	38%	35%	3%	37
Maintain your personal safety and security			24%	41%	32%	3%	37

# D8: Did you have this skill before joining the Peace Corps?

	No/ No answer	Yes	Total
Skills specific to my assignment	10	29	39
Assessing community needs	28	11	39
Organizing/implementing community activities	23	15	38
Building capacity of local organizations	28	11	39
Monitoring, reporting, and evaluating my work	12	27	39
Designing and implementing training sessions	24	15	39

## D8: Is the skill needed for your Peace Corps work?

	No/ No answer	Yes	Total
Skills specific to my assignment	2	30	32
Assessing community needs	5	34	39
Organizing/implementing community activities	8	30	38
Building capacity of local organizations	17	22	39
Monitoring, reporting, and evaluating my work	5	34	39
Designing and implementing training sessions	11	28	39

## D8: Have you had adequate Peace Corps training to acquire the skill?

	No/ No answer	Yes	Total
Skills specific to my assignment	15	15	30
Assessing community needs	12	25	37
Organizing/implementing community activities	14	19	33
Building capacity of local organizations	21	13	34
Monitoring, reporting, and evaluating my work	13	21	34
Designing and implementing training sessions	22	12	34

# E. Volunteer Assignment Goals and Impact

This section reports Volunteers' self-assessments of their impact on the individuals and organizations in the communities in which they serve. At the end of this section, Volunteers' third goal activities, participation in Coverdell World Wise School/Correspondence Match (CWWS/CM) and use of Peace Corps resources to support their work are reported in questions.

E1: To what extent does your Volunteer work assignment address the following?

	Not at all 1	2	3	4	Exceptionally 5	NA	Total
Meets the objectives of the project plan		10%	28%	44%	15%	3%	39
Builds local capacity for sustainability	8%	23%	36%	15%	15%	3%	39
Involves local people in planning and implementing activities	15%	15%	26%	23%	15%	5%	39
Complements other local development activities	13%	18%	33%	23%	5%	8%	39
Transfers skills to host country individuals and organizations	5%	13%	33%	36%	13%		39
Mobilizes host country nationals (HCNs) to volunteer	24%	24%	26%	11%	3%	13%	38
Helps promote a better understanding of Americans on the part of the peoples served (goal 2)	5%	3%	18%	41%	31%	3%	39
Helps promote a better understanding of other peoples on the part of Americans (goal 3)	5%		23%	31%	38%	3%	39


E2: To what extent does your host community--?

					-		
	Not at all 1	2	3	4	Exceptionally 5	NA	Total
Need the assistance that you provided		20%	20%	40%	20%		5
Want the assistance that you provided			40%	20%	40%		5

E3: How much impact does your assignment have on the capacities of your host counterparts/community partners?

	None 1	2	3	4	Exceptional 5	NA	Total
Ability to access information (e.g., library, Internet, etc.)	21%	24%	18%	32%	3%	3%	38
Leadership skills	18%	13%	36%	26%	5%	3%	39
Planning and management	10%	21%	23%	38%	8%		39
Problem solving/critical thinking	10%	13%	31%	33%	10%	3%	39
Self-esteem	8%	16%	32%	26%	11%	8%	38
Technical skills	15%	18%	31%	28%	8%		39
Use of local resources	13%	10%	36%	23%	13%	5%	39
Use of external resources (e.g., grants, international NGOs)	21%	13%	44%	10%	5%	8%	39
Better understanding of Americans		5%	15%	41%	36%	3%	39
Other: Please specify below			12%		12%	75%	8

E3: How much impact does your assignment have on the capacities of your host counterparts/community partners? Other (specify)



E4: How much impact does your assignment have on the capacities of your host individuals with whom you work?

	None 1	2	3	4	Exceptional 5	NA	Total
Ability to access information (e.g., library, Internet, etc.)	13%	16%	32%	34%	3%	3%	38
Leadership skills	13%	11%	24%	24%	24%	5%	38
Planning and management	8%	22%	19%	41%	11%		37
Problem solving/critical thinking	3%	8%	29%	29%	29%	3%	38
Self-esteem	3%	11%	22%	32%	27%	5%	37
Technical skills	8%	13%	29%	37%	13%		38
Use of local resources	13%	11%	32%	29%	13%	3%	38
Use of external resources (e.g., grants, international NGOs)	24%	27%	27%	3%		19%	37
Better understanding of Americans			21%	37%	39%	3%	38
Other: Please specify below					10%	90%	10


E4: How much impact does your assignment have on the capacities of your host individuals with whom you work? Other (specify)

		Column N %	Count	Row N %	
E4_OTHER	Open-ended results. Not respons	sive to request.			
	Total		39	100%	

E5: To what extent does your assignment enhance the capacities of organizations with whom you work?

	None 1	2	3	4	Exceptional 5	NA	Total
Identifying and prioritizing organizational needs	10%	23%	23%	23%	8%	13%	39
Leadership	21%	13%	26%	21%	5%	15%	39
Management	15%	21%	28%	21%	3%	13%	39
Monitoring and evaluation	18%	15%	33%	21%	3%	10%	39
Planning and implementing organizational activities	10%	13%	23%	36%	5%	13%	39
Teamwork/participatory decision-making	15%	15%	31%	26%	5%	8%	39
Use of local resources	15%	15%	26%	21%	10%	13%	39
Ability to mobilize, manage, and sustain local volunteers	23%	15%	23%	13%	5%	21%	39
Other: Please specify below	22%					78%	9

E5: To what extent does your assignment enhance the capacities of organizations with whom you work? Other (specify)



# E6: How effective have you been in transferring knowledge and skills to help the following persons or groups build their capacities?

	Not at all 1	2	3	4	Exceptionally 5	NA	Total
Your counterpart/community partner	8%	18%	33%	38%	3%		39
Another institution/organization	10%	15%	44%	18%		13%	39
Members of your host community		13%	23%	46%	13%	5%	39
Other: Please specify below			14%	14%		71%	7

## E7: To what extent have HC individuals gained a better understanding of Americans? Includes "Too early to tell."

	Not at all	Minimally	Moderately	Considerably	Exceptionally	Too early to tell	Total
E7	0%	5%	26%	54%	15%	0%	39

# E7: To what extent have HC individuals gained a better understanding of Americans? Excludes "Too early to tell."

	Not at all	Minimally	Moderately	Considerably	Exceptionally	Total
E7		5%	26%	54%	15%	39

E9. In which of the following third goal activities have you participated during your PC service?

		PCV Responses	% Doing This	Total PCVs Responding
\$E9Goal3Acts	Electronic updates	36	92%	
	Personal website or blog	25	64%	
	Hosting American visitors	21	54%	
	Hard copy/paper update	19	49%	
	Enrollment in the CWWS/CMS program	16	41%	
	Pen pal program/letter exchange	13	33%	
	While on home leave, spoke at a school or community group	7	18%	
	Podcasted/created a slide show or video posted online	3	8%	
	Other please specify	2	5%	
	Peace Corps Week activities			
	Total			39

Percents may total to more than 100% since Volunteers were asked to "Mark all that apply."

E9: When asked about third goal activities, Volunteer answered "No involvement in third goal activities."

	Have done third goal activities	No third goal activities	Total
Peace Corps' third goal is to "help promote a better understanding of other peoples on the part of Americans." In which of the following third goal activities, including your contact with family and friends, have you participated during your Peace Corps	100%		39

#### E10: Would you recommend participation in the CWWS CMS to other Volunteers?

	I have not participated in CWWS/CM.	I have participated in CWWS/CM & would recommend it	I have participated in CWWS/CM and would NOT recommend it	Total
E10	64%	36%		39

## E11: To what extent have Americans gained a better understanding of HCNs? Includes "Too early to tell."

	Not at all	Minimally	Moderately	Considerably	Exceptionally	Too early to tell	Total
E11	0%	3%	26%	51%	15%	5%	39

# E11: To what extent have Americans gained a better understanding of HCNs? Excludes "Too early to tell."

	Not at all	Minimally	Moderately	Considerably	Exceptionally	Total
E11		3%	27%	54%	16%	37

#### E12: Which of the following resources have been useful to you in your third goal activities?

	Yes
Coverdell World Wise Schools staff (Useful)	8
Contact with other Peace Corps staff in Washington, D.C. (Useful)	8
Information at staging (Useful)	13
Information from your post sent to you before departure (Useful)	17
Internet (Useful)	31
Invitation kits (Useful)	18
Material in staging packet (Useful)	20
Peace Corps staff at post (e.g., World Wise School contact) (Useful)	10
Recruiting (Useful)	11
Resources available from Coverdell World Wise Schools (Useful)	7
Resources available on Peace Corps website (e.g., third goal section) (Useful)	10
Training on third goal (Useful)	7

E12: Which of the following resources would/will be helpful to you in your third goal activities?

	Yes
Coverdell World Wise Schools staff (Would be helpful)	11
Contact with other Peace Corps staff in Washington, D.C. (Would be helpful)	7
Information at staging (Would be helpful)	7
Information from your post sent to you before departure (Would be helpful)	10
Internet (Would be helpful)	7
Invitation kits (Would be helpful)	6
Material in staging packet (Would be helpful)	7
Peace Corps staff at post (e.g., World Wise School contact) (Would be helpful)	10
Recruiting (Would be helpful)	5
Resources available from Coverdell World Wise Schools(Would be helpful)	10
Resources available on Peace Corps website (e.g., third goal section) (Would be helpful)	10
Training on third goal (Would be helpful)	14

E12: Other useful/helpful resources? Other (specify)

		•		• • • • • • • • • • • • • • • • • • • •
		Column N %	Count	Row N %
E12_OTHER		100%	39	
-	Total		39	100%

E13: Do you know about the Peace Corps Partnership Program (PCPP)?

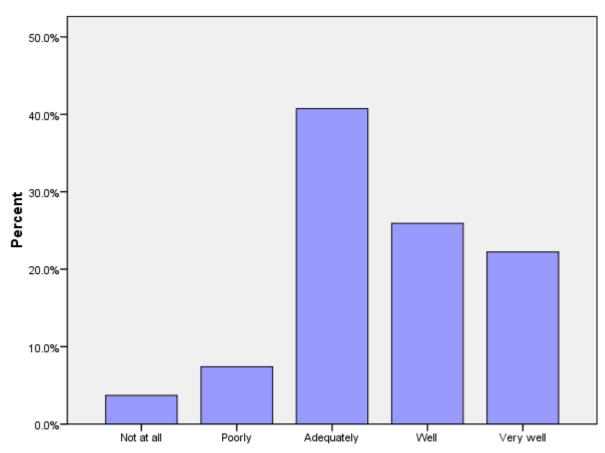
	No	Yes, but I haven't used it.	Yes, I have used it.	Total
E13	26%	64%	10%	39

# F. Peace Corps Support

This section reports Volunteers' assessments of in-country Peace Corps.

F1 (PCVs at post 9+ months): How prepared for your arrival were the host people with whom you work?

	Not at all	Poorly	Adequately	Well	Very well	Total
F1	4%	7%	41%	26%	22%	27



F1: When you arrived at your community, how prepared for your arrival were the host people with whom you work?

#### F2: How satisfied are you with the health care you received from your PCMO(s)?

	Not at all	Minimally	Adequately	Considerably	Exceptionally	Not Used	Total
F2				26%	74%		39

#### F3: How satisfied are you with the following support provided by in-country PC staff?

	Not at all 1	2	3	4	Completely 5	NA	Total
Administrative/logistical		18%	33%	36%	13%		39
Cross-cultural	3%	8%	44%	31%	15%		39
Emotional		13%	26%	33%	23%	5%	39
Feedback on my work reports	18%	16%	29%	18%	8%	11%	38
Job assignment	3%	10%	36%	36%	15%		39
Language learning		36%	36%	21%	8%		39
Medical			3%	18%	79%		39
Safety and security			8%	46%	46%		39
Site selection/preparation	5%	8%	21%	46%	21%		39
Technical skills	8%	24%	42%	26%			38

# F4: How satisfied are you with the Peace Corps allocation of time and resources to mental

#### health/adjustment issues?

	Not at all satisfied				Completely	
	1	2	3	4	satisfied 5	Total
F4	3%	8%	36%	33%	21%	39

# F5: What level of PC support have you received to help cope with stress from issues such as HIV/AIDS, food insecurity, etc. in your community? (Including PCVs w/no need for support)

				Considerable	Exceptional	NA / I have no	
	No support	Minimal support	Adequate support	support	support	need for support	Total
F5	5%	13%	18%	10%	8%	46%	39

# F5: What level of PC support have you received to help cope with stress from issues such as HIV/AIDS, food insecurity, etc. in your community? (Excluding PCVs w/no need for support)

	No support	Minimal support	Adequate support	Considerable support	Exceptional support	Total
F5	10%	24%	33%	19%	14%	21

## F6: How would you rate your interaction with the Country Director in terms of the following?

	Not adequate	Adequate	Total
Responsiveness to my issues	0%	100%	39
Informative content	0%	100%	39
My comfort level discussing issues	3%	97%	39
Adequacy of visits	37%	63%	38

## F6b: How would you rate your interaction with the PTO/SRPTC in terms of the following?

	Not adequate	Adequate	Total
Responsiveness to my issues	20%	80%	35
Informative content	15%	85%	34
My comfort level discussing issues	21%	79%	34
Adequacy of visits	33%	67%	33

# F6c: How would you rate your interaction with the APCD/Program Manager in terms of the following?

	Not adequate	Adequate	Total
Responsiveness to my issues	18%	82%	38
Informative content	18%	82%	38
My comfort level discussing issues	8%	92%	38
Adequacy of visits	14%	86%	37

F6d: How would you rate your interaction with the PCMO in terms of the following?

	Not adequate	Adequate	Total
Responsiveness to my issues	0%	100%	38
Informative content	0%	100%	35
My comfort level discussing issues	0%	100%	38
Adequacy of visits	6%	94%	34

## F6e: How would you rate your interaction with the Safety and Security Coordinator in terms of the following?

	Not adequate	Adequate	Total
Responsiveness to my issues	0%	100%	38
Informative content	0%	100%	36
My comfort level discussing issues	3%	97%	37
Adequacy of visits	18%	82%	33

#### F6f: How would you rate your interaction with the Training Manager in terms of the following?

	Not adequate	Adequate	Total
Responsiveness to my issues	8%	92%	37
Informative content	11%	89%	36
My comfort level discussing issues	8%	92%	37
Adequacy of visits	15%	85%	33

## F6g: How would you rate your interaction with administrative staff in terms of the following?

	Not adequate	Adequate	Total
Responsiveness to my issues	3%	97%	36
Informative content	11%	89%	36
My comfort level discussing issues	8%	92%	38
Adequacy of visits	9%	91%	32

## F6h: How would you rate your interaction with other post staff (please specify) in terms of the following?

	Not adequate	Adequate	Total
Responsiveness to my issues	0%	100%	1
Informative content	0%	100%	2
My comfort level discussing issues	0%	100%	3
Adequacy of visits	0%	100%	3

## F7: To what extent is your CD aware of Volunteer issues and concerns through interactions with Volunteers?

	Not at all	Not at all Minimally		Adequately Considerably		Total
F7		3%	26%	53%	18%	38

## F8: What is the most effective way you use to communicate with PC staff?

Most effective	Text messaging	42%	16
	Cellphone (voice)	37%	14
	Email/ Internet	16%	6
	In-person visits	5%	2
	Other. Please specify		
	Telephone not at residence or work		
	Telephone at residence or work		
	Letters		
	CB radio		
	Total	100%	38

F8: What is the second most effective way you use to communicate with PC staff?

			To the state of th
Second most effective	Text messaging	34%	13
	Email/ Internet	34%	13
	Cellphone (voice)	29%	11
	Letters	3%	1
	Other. Please specify		
	Telephone not at residence or work		
	Telephone at residence or work		
	In-person visits		
	CB radio		
	Total	100%	38

F8: What is the third most effective way you use to communicate with PC staff?

(C11_THREE) Third most effective	Email/ Internet	38%	14
	In-person visits	22%	8
	Cellphone (voice)	16%	6
	Text messaging	11%	4
	Telephone not at residence or work	5%	2
	Letters	5%	2
	Telephone at residence or work	3%	1
	Other. Please specify		
	CB radio		
	Total	100%	37

# F9: How do you rate the effectiveness of your communication resources for contacting in-country PC staff?

	Very poor	Poor	Adequate	Good	Good Excellent	
F9		3%	18%	55%	24%	38

# **G. Your Safety and Security**

This section reports on how safe and informed about their safety Volunteers feel. Their experiences with reported and unreported crimes are summarized.

G1: How safe do you feel ...?

	Not at All		Adequately			
	Safe	Often Safe	Safe	Usually Safe	Very Safe	Total
Where you live			5%	34%	61%	38
Where you work			3%	24%	74%	38
When you travel in-country	3%	11%	45%	32%	11%	38
City where main Peace Corps office is located	13%	21%	39%	16%	11%	38

## G2: Please indicate the number of times you experienced the following types of discrimination/harassment.

	Never	Once	2-5 times	6-10 times	11-25 times	26+ times	Total
Age	88.9%		11.1%				27
Anti-American	75.0%	10.7%	10.7%	3.6%			28
Disability	92.9%		3.6%	3.6%			28
Gender	57.1%	3.6%	25.0%	7.1%	3.6%	3.6%	28
Racial/color	60.0%	6.7%	6.7%	10.0%		16.7%	30
Religious	76.9%		23.1%				26
Sexual (verbal)	75.0%	3.6%	14.3%		3.6%	3.6%	28
Sexual (physical)	88.9%	3.7%	3.7%		3.7%		27
Sexual orientation	100.0%						26

## G2: Please indicate the number of times you reported discrimination/harassment events to PC.

	Never	Once	2-5 times	6-10 times	11-25 times	26+ times	Total
Age	100.0%						4
Anti-American	100.0%						7
Disability	100.0%						3
Gender	92.3%		7.7%				13
Racial/color	84.6%		7.7%			7.7%	13
Religious	100.0%						8
Sexual (verbal)	87.5%					12.5%	8
Sexual (physical)	80.0%	20.0%					5
Sexual orientation	100.0%						2

## G3: Please indicate the number of times you experienced the following types of crimes.

					0 71		
	Never	Once	2-5 times	6-10 times	11-25 times	26+ times	Total
Burglary	92.9%	7.1%					28
Theft	73.3%	16.7%	10.0%				30
Robbery	93.1%	6.9%					29
Physical assault	93.5%	6.5%					31
Aggravated assault	96.7%	3.3%					30
Sexual assault	100.0%						29
Rape	100.0%						29

## G3: Please indicate the number of times you reported the following crimes to Peace Corps.

	Never	Once	2-5 times	6-10 times	11-25 times	26+ times	Total
Burglary	50.0%	50.0%					2
Theft	50.0%	25.0%	25.0%				8
Robbery	33.3%	66.7%					3
Physical assault		100.0%					1
Aggravated assault	100.0%						1

## G4a: If you did not report your experience with burglary, please your reason(s) for not reporting.

		PCV Responses	% Reason Not Rptd	Total PCVs Responding
\$NoRpBurg	Other	1	100%	
	I did not think the PC could help			
	I believed it could result in changing sites			
	I felt it was too minor or common to report			
	Concerns of a possible breach in confidentiality			
	Reporting might result in disciplinary action against me			
	It might hurt my relationship with the community			
	Total			1

<sup>\*</sup>Percents may total to more than 100% since Volunteers were asked to "mark all that apply."

G4b: If you did not report your experience with theft, please your reason(s) for not reporting.

		PCV Responses	% Reason Not Rptd	Total PCVs Responding
\$NoRpTheft	I felt it was too minor or common to report	4	80%	
	I did not think the PC could help	3	60%	
	It might hurt my relationship with the community	1	20%	
	I believed it could result in changing sites			
	Concerns of a possible breach in confidentiality			
	Reporting might result in disciplinary action against me			
	Other			
	Total			5

<sup>\*</sup>Percents may total to more than 100% since Volunteers were asked to "mark all that apply."

### G4c: If you did not report your experience with robbery, please your reason(s) for not reporting.

		• • • • • • • • • • • • • • • • • • • •	( )	
		PCV Responses	% Reason Not Rptd	Total PCVs Responding
\$NoRpRobb	I did not think the PC could help	1	100%	
	I felt it was too minor or common to report	1	100%	
	I believed it could result in changing sites			
	Concerns of a possible breach in confidentiality			
	Reporting might result in disciplinary action against me			
	It might hurt my relationship with the community			
	Other		5	5
	Total			1

<sup>\*</sup>Percents may total to more than 100% since Volunteers were asked to "mark all that apply."

G4d: If you did not report your experience with physical assault, please your reason(s) for not reporting.

		PCV Responses	% Reason Not Rptd	Total PCVs Responding
\$NoRpPhAs	I felt it was too minor or common to report	1	100%	
	Other	1	100%	
	I did not think the PC could help			
	I believed it could result in changing sites			
	Concerns of a possible breach in confidentiality			
	Reporting might result in disciplinary action against me			
	It might hurt my relationship with the community			
	Total			1

<sup>\*</sup>Percents may total to more than 100% since Volunteers were asked to "mark all that apply."

G4: If you did not report your experience with aggravated assault, please your reason(s) for not reporting.

		oporang.		
		PCV Responses	% Reason Not Rptd	Total PCVs Responding
\$NoRpAgAs	I did not think the PC could help I believed it could result in changing sites I felt it was too minor or common to report Concerns of a possible breach in confidentiality Reporting might result in disciplinary action against me It might hurt my relationship		Rptd 100%	Responding
	with the community Other Total			4

<sup>\*</sup>Percents may total to more than 100% since Volunteers were asked to "mark all that apply."

G4e: If you did not report your experience with sexual assault, please your reason(s) for not reporting.

		PCV Responses	% Reason Not	Total PCVs Responding
\$NoRpSxAs	I did not think the PC could help I believed it could result in changing sites I felt it was too minor or common to report Concerns of a possible breach in confidentiality Reporting might result in disciplinary action against me It might hurt my relationship with the community Other Total			

<sup>\*</sup>Percents may total to more than 100% since Volunteers were asked to "mark all that apply."

G4f: If you did not report your experience with rape, please your reason(s) for not reporting.

		PCV Responses	% Reason Not Rptd	Total PCVs Responding
\$NoRpRape	I did not think the PC could help			
	I believed it could result in changing sites			
	I felt it was too minor or common to report		5	
	Concerns of a possible breach in confidentiality			
	Reporting might result in disciplinary action against me			
	It might hurt my relationship with the community			
	Other			
	Total			

<sup>\*</sup>Percents may total to more than 100% since Volunteers were asked to "mark all that apply."

## **H. Volunteers Working in HIV/AIDS**

This section reports Volunteers' involvement in HIV/AIDS and their perceived effectiveness of their HIV/AIDS related activities.

H1: Which of the following best describes your involvement in HIV/AIDS activities?

		HIV/AIDS work is my primary	HIV/AIDS work is part of my secondary	Involved in HIV/AIDS efforts, not primary/secondary	Not involved in any HIV/AIDS	
ŀ		assignment.	activities.	work	related activities	Total
ŀ	H1	26%	39%	26%	8%	38

#### H2: How well has PC training prepared you to undertake your HIV/AIDS activities?

	Not at all	Poorly	Adequately	Well	Very well	NA	Total
H2		11%	31%	49%	9%		35

# H3: In working with HC individuals or groups, how would you rate the effectiveness of your specific HIV/AIDS activities? (Including the "Don't Know" responses)

	Seldom effective	Sometimes effective	Often effective	Almost always effective	Don't know	Total
НЗ	3%	29%	46%	3%	20%	35

# H3: In working with HC individuals or groups, how would you rate the effectiveness of your specific HIV/AIDS activities? (Excluding the "Don't Know" responses)

	Seldom effective	Sometimes effective	Often effective	Almost always effective	Total
НЗ	4%	36%	57%	4%	28

## I. Your Life in the Peace Corps

This section reports on Volunteers' descriptions of and adjustments to their living conditions, including stress factors and how Volunteers cope with stress.

#### I1: Have you lived with a host country individual or family?

	Never lived with a host country	Yes, I lived with a host country individual or family	Yes, in my	Yes, both during PST and later in	
	individual or family	-	during PST).	my community.	Total
11		76%		24%	38

#### 12: How often do you interact with HCNs in community/family social events?

	Daily	Several times a week	Weekly	Several times a month	Monthly	Less than once a month	Total
12	37%	18%	8%	13%	11%	13%	38

# 13: How well can you communicate in the language used by most people in your community?

	Not at all	Poorly	Adequately	Well	Very well	Total
13	11%	29%	47%	13%		38

#### 14: Do you have the following at your worksite?

	Never	Sometimes or more often	Total
Electricity	21%	79%	38
Running water	24%	76%	37

### 14: Do you have the following at your residence?

	Never	Sometimes or more often	Total
Electricity	16%	84%	37
Running water	35%	65%	37

### 15: How well do your PC experiences match the expectations you had before you became a Volunteer?

	Not at all	Minimally	Moderately	Considerably	Exceptionally	Total
15	3%	8%	45%	37%	8%	38

### 17: To what extent do the following create stress and/or emotional health issues for you?

	Not at all stressful 1	2	3	4	Exceptionally stressful 5	NA	Total
Cultural issues	21%	26%	29%	16%	8%		38
Dealing with violence in country (e.g., civil unrest, domestic violence, corporal punishment)	13%	29%	32%	21%	3%	3%	38
Health/medical problems	32%	43%	24%				37
Issues including family, friends, loved ones in U.S.	18%	34%	21%	21%	5%		38
Isolation/loneliness	24%	16%	39%	13%	8%		38
Local language	11%	32%	32%	18%	5%	3%	38
Primary assignment	13%	24%	24%	24%	16%		38
Romantic relationships in- country	26%	21%	13%	5%		34%	38
Interactions with other Volunteers	76%	18%		3%		3%	38
Interactions with PC Staff	39%	37%	13%	8%		3%	38
Safety and security	32%	39%	26%	3%			38
Other: Please specify below			14%	14%	29%	43%	7

### 18: Please mark all of the typical ways in which you cope with stress.


		PCV Responses	% Using This Stress Reducer	Total PCVs Responding
\$I8LessStress	Talk with friends and family in US	30	83%	
	Pursue personal hobbies	27	75%	
	Leave the community for a time	27	75%	
	Talk with PCVs outside my community	26	72%	
	Talk with co-workers or friends (not PCVs)	23	64%	
	Do sports	22	61%	
	Get involved in other projects	20	56%	
	Talk with PCVs in my community	14	39%	
	Meditate	13	36%	
	Pray	8	22%	
	Talk with PC in-country staff	5	14%	
	Do other activity (specify)	5	14%	
	Talk with my host family	3	8%	
	Talk with Office of Special Services staff			
	Total			36

<sup>\*</sup>Percents total to more than 100% since Volunteers were asked to "mark all that apply."

#### 18: Others I talk with to reduce stress

	•	Percent	Number
I8.OTHRS.TEXT	Open-ended results. Not responsive to request.		
	Total	100%	39

#### 18: Other activities to reduce stress



# 18: When asked about ways of coping with stress, Volunteers who answered "No stress"

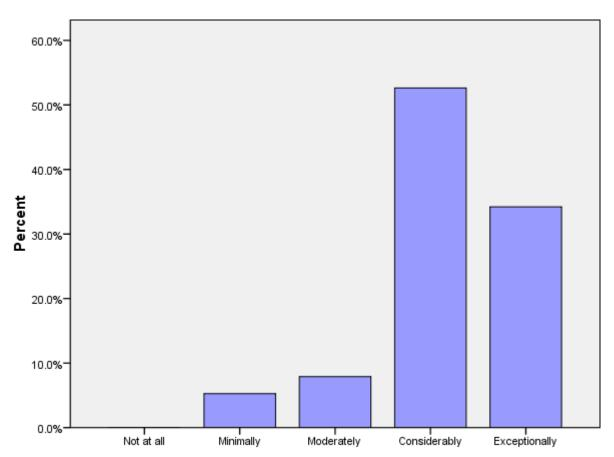
	No	Yes, I have no	Total
	INU	311633	Total
I8.NOSTRESS	95%	5%	39

## J. Overall Assessment of Peace Corps Service

This section reports Volunteers' level of satisfaction with their Peace Corps service and their expectations about completing their service.

J1a: How personally rewarding do you find your overall Peace Corps service?

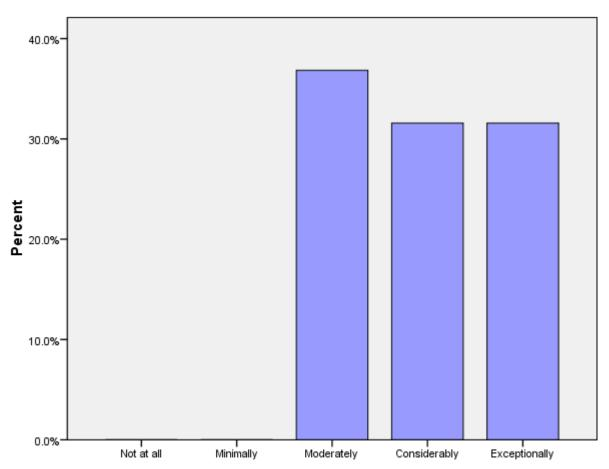
	Not at all	Minimally	Moderately	Considerably	Exceptionally	Total
J1A		5%	8%	53%	34%	38



J1a: How personally rewarding do you find your overall Peace Corps service?

J1b: How personally rewarding do you find your community involvement?

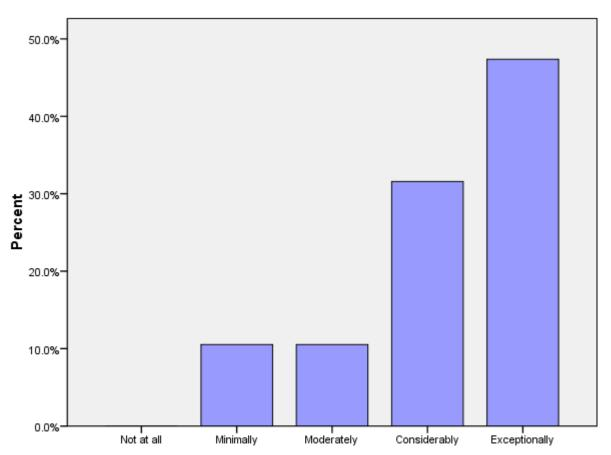
	Not at all	Minimally	Moderately	Considerably	Exceptionally	Total
J1B			37%	32%	32%	38



J1b: How personally rewarding do you find your community involvement?

J1c: How personally rewarding do you find your experience with other Volunteers?

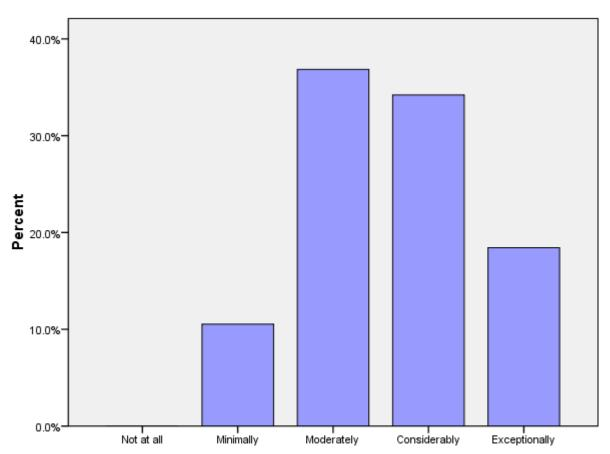
	Not at all	Minimally	Moderately	Considerably	Exceptionally	Total
J1C		11%	11%	32%	47%	38



J1c: How personally rewarding do you find your experience with other Volunteers?

J1d: How personally rewarding do you find your work with counterparts/community partners?

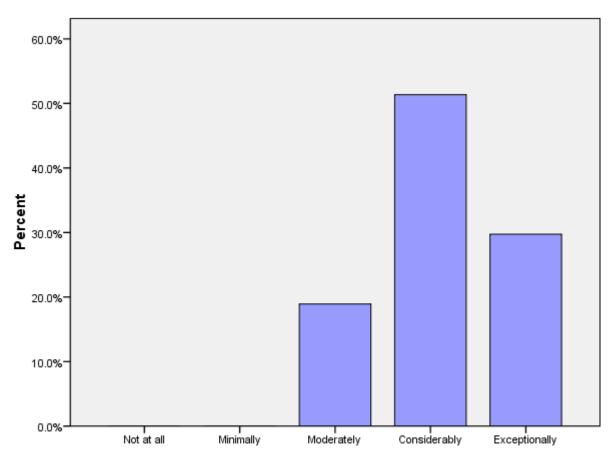
	Not at all	Minimally	Moderately	Considerably	Exceptionally	Total
J1D		11%	37%	34%	18%	38



J1d: How personally rewarding do you find your work with counterparts/community partners?

J1e: How personally rewarding do you find your experience with other HCNs?

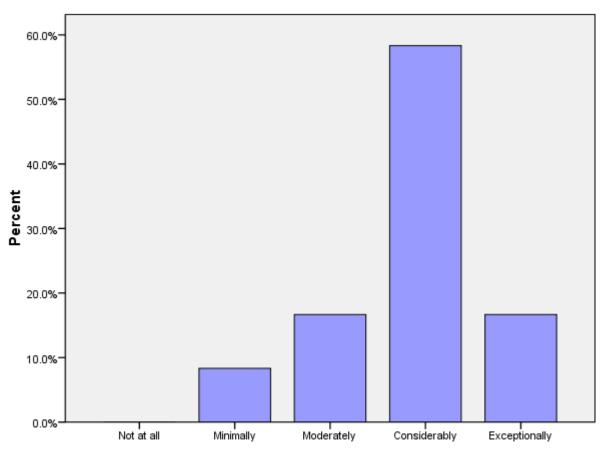
		Not at all	Minimally	Moderately	Considerably	Exceptionally	Total
,	J1E			19%	51%	30%	37



J1e: How personally rewarding do you find your experience with other HCNs?

J2a (PCVs at post 9 months+ months): Please rate how well you think you achieved Goal 1.

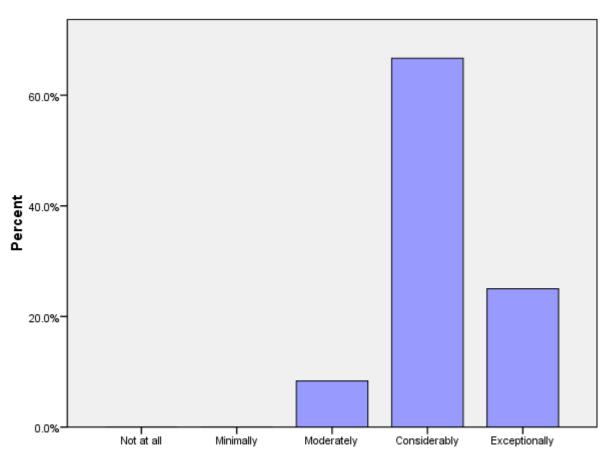
	Not at all	Minimally	Moderately	Considerably	Exceptionally	Total
J2A		8%	17%	58%	17%	12



J2a (PCVs at post 9 months+ months): Rate how well you think you achieved Goal 1.

J2b: (PCVs at post 9 months+ months): Please rate how well you think you achieved Goal 2.

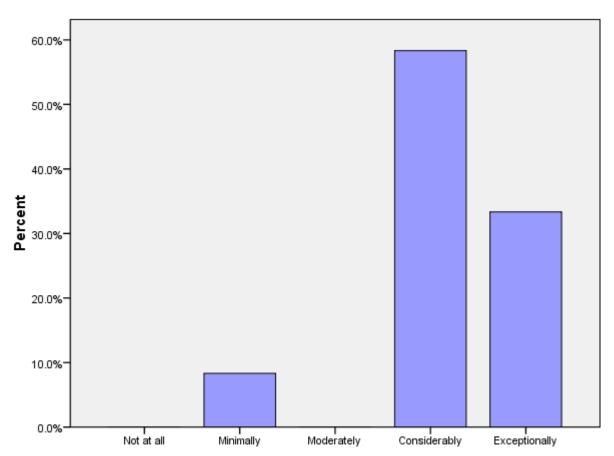
	Not at all	Minimally	Moderately	Considerably	Exceptionally	Total
J2B			8%	67%	25%	12



J2b (PCVs at post 9 months+ months): Rate how well you think you achieved Goal 2.

J2c (PCVs at post 9 months+ months): Please rate how well you think you achieved Goal 3.

	Not at all	Minimally	Moderately	Considerably	Exceptionally	Total
J2C		8%		58%	33%	12



J2c (PCVs at post 9 months+ months): Please rate how well you think you achieved Goal 3.

### J3: Today, would you make the same decision to join the Peace Corps?

	No	Not likely	Possibly	Probably	Definitely	Total
J3			8%	21%	71%	38

### J4: Would you recommend Peace Corps service to others you think are qualified?

	No	Not likely	Possibly	Probably	Definitely	Total
J4		3%	5%	16%	76%	38

### J5: Do you intend to complete your Peace Corps service?

-	No	Not sure	Yes	Might extend	Total
J5		5%	68%	26%	38

### J6: Would your host country benefit most if the Peace Corps program was---?

I				Refocused/redesig			
L		Discontinued	Reduced	ned	Maintained as is	Expanded	Total
,	J6			37%	21%	42%	38

### K. Activities After Peace Corps Service

This section reports on Volunteers' plans for after they have completed their Peace Corps Service.

# K1a: What are your plans after your Peace Corps service? Work in government.

Government						
	In your host					
In the U.S.	country	In another country	N			
100%	0%	0%	1			

 $<sup>^{\</sup>star}$  Percent of cases was used. Percentages will be greater than 100 since

Volunteers were asked to select all that applied.

#### K1b: What are your plans after your Peace Corps service? Work in the private sector.

Private Sector						
In the U.S.	In your host country	In another country	N			
100%	0%	0%	1			

<sup>\*</sup> Percent of cases was used. Percentages will be greater than 100 since Volunteers were asked to select all that applied.

#### K1c: What are your plans after your Peace Corps service? Work for an NGO.

NGO					
In the U.S.	In your host country	In another country	N		
100%	0%	0%	1		

<sup>\*</sup> Percent of cases was used. Percentages will be greater than 100 since Volunteers were asked to select all that applied.

#### K1d: What are your plans after your Peace Corps service? Work for PC Response.

Peace Corps Response						
In the U.S.	In your host country	In another country	N			
50%	0%	50%	2			

<sup>\*</sup> Percent of cases was used. Percentages will be greater than 100 since Volunteers were asked to select all that applied.

#### K1e: What are your plans after your Peace Corps service? Continue to participate in volunteer activities.

Volunteer Activities					
In the U.S.	In your host country	In another country	N		
100%	0%	0%	2		

<sup>\*</sup> Percent of cases was used. Percentages will be greater than 100 since Volunteers were asked to select all that applied.

#### K1f: What are your plans after your Peace Corps service? Graduate school/academic credentialing.

Graduate School				
In the U.S.	In your host country	N		
100%	0%	0%	2	

<sup>\*</sup> Percent of cases was used. Percentages will be greater than 100 since Volunteers were asked to select all that applied.

#### K1g: What are your plans after your Peace Corps service? Travel.

	Tra	ivel	
In the U.S.	In your host country	In another country	N
100%	0%	0%	3

<sup>\*</sup> Percent of cases was used. Percentages will be greater than 100 since Volunteers were asked to select all that applied.

#### K1h: What are your plans after your Peace Corps service? Other.

	<u> </u>		
	Otl	her	
In the U.S.	In your host country	In another country	N
0%	0%	0%	0

<sup>\*</sup> Percent of cases was used. Percentages will be greater than 100 since Volunteers were asked to select all that applied.

# K2:How prepared do you feel to share your Peace Corps experience and knowledge of your host country with others in the United States when you return?

	Not at all	Minimally	Moderately	Considerably	Total
How prepared do you feel to share your	0%	0%	25%	75%	
Peace Corps experience and					
knowledge of your host country with					
others in the United States when you					4
return?					

### K3: How well do you feel Peace Corps has prepared you for life in the U. S. after you return?

	Not at all	Minimally	Moderately	Considerably	Exceptionally	Total
How well do you feel Peace	0%	25%	25%	50%	0%	
Corps has prepared you for life in						
the U. S. after your return?						4

#### K6: Have your life/career goals changed because of your Peace Corps service?

	No	Yes	Total
Have your life/career goals changed because of your	50%	50%	
Peace Corps service?			4

#### K7: How well informed are you about the following opportunities for returned Volunteers:

	Not informed	Somewhat informed	Well informed	N
Peace Corps Response	0%	67%	33%	3
Peace Corps' Fellows/USA program	0%	50%	50%	4
Noncompetitive eligibility	0%	50%	50%	4
RPCV Career Center in Washington, D.C.	25%	25%	50%	4
Returned Volunteer Services	25%	50%	25%	4

### K8: How did you first learn about the Fellows/USA program?

Learn about Fellows/USA program	At COS Conference	50%	
	PC Website	50%	
	From a recruiter	25%	
	Hotline	25%	
	Word of mouth	25%	
	Other	25%	
	At PST	0%	
	At IST	0%	
	Mid-service mailing from PC	0%	
	University website	0%	
	At post's information resource center	0%	
	From staff in the host country's PC office	0%	
	N		4

<sup>\*</sup> Percent of cases was used. Percentages will be greater than 100 since Volunteers were asked to select all that applied.

K9: Which of the following resources do you think will be helpful as you exit Peace Corps service?

K9 Resources	Career Resource Manual	67%
	List of RPCVs willing to talk to me about their careers	67%
	Electronic newsletter with job postings and career advice	67%
	RPCV career conferences	67%
	Access to free job bulletins	67%
	RPCV Handbook	33%
	Applying to federal government with RPCV noncompetitive eligibility	33%
	Guide to speaking about my PC service to others (third goal)	33%
	RPCV job search webinars	33%
	Self-assessment software (SIGI 3)	33%
	NOT SURE	33%
	Connection with RPCVs through a mentoring program	0%
	Other	0%
	N	3

<sup>\*</sup> Percent of cases was used. Percentages will be greater than 100 since Volunteers were asked to select all that applied.

K10: Which of the following third goal (helping promote a better understanding of peoples on the part of Americans) activities do you plan to do when you return to the U. S.?

K10 Third Goal	Continue with volunteerism and service learning	100%	
	Speak to school age children about my experience	75%	
	Join a RPCV group	75%	
	Speak to a group of adults about my experience	50%	
	Write stories from my PC service on my own	50%	
	Obtain and use PC third goal resources	50%	
	Participate in PC Week	25%	
	Write stories from my PC service in conjunction with CWWS	0%	
	Other	0%	
	NOT SURE	0%	
	N		4

<sup>\*</sup> Percent of cases was used. Percentages will be greater than 100 since Volunteers were asked to select all that applied.