

Peace Corps Volunteer 2009 Annual Volunteer Survey

Mali October 8, 2009

Office of Strategic Information, Research and Planning

Table of Contents

Introduction to the 2009 Annual Volunteer Survey Report	3
Overview of the Post's 2009 Volunteer Survey Respondents	4
A. Applying to the Peace Corps	6
B. Preparation for the Peace Corps	8
C. Your Peace Corps Assignment	9
D. Training for Peace Corps Assignment	14
E. Volunteer Assignment Goals and Impact	17
F. Peace Corps Support	25
G. Your Safety and Security	31
H. Volunteers Working in HIV/AIDS	40
I. Your Life in the Peace Corps	41
J. Overall Assessment of Peace Corps Service	46
K. Activities After Peace Corps Service	55

Introduction to the 2009 Annual Volunteer Survey Report

This country report contains the tables and charts from the Volunteers in your country who completed the 2009 Annual Volunteer Survey (AVS). The results provide a picture of the activities, experiences and views of Peace Corps Volunteers in 2009. The results show areas where Volunteers' needs are met and identify areas where improvements may be needed. The survey was fielded from May through August 2009.

A core set of questions was asked of all Volunteers. For the first time, Volunteers were also asked a series of questions relevant to their time in country:

- Volunteers in country 8 or less months were asked about applying to and preparing for the Peace Corps.
- Volunteers in country 18 or less months were asked about the effectiveness of their preservice training (PST).
- Volunteers in country 19 or more months were asked about their post-service plans, as well as the Peace Corps' resources for their post-service transition.

Tables and graphs are labeled by survey section and the survey question. The tables show the <u>percent</u> of post respondents that selected each choice and the <u>total number</u> of post respondents that answered the question. The number of responses for each question will vary, depending on:

- whether the question was asked of all Volunteers or only the Volunteers in-country a certain number of months and
- how many of the Volunteers who were "eligible" to answer the question did respond.

Most survey questions asked respondents to select only one from a set of choices. The percentages for the "select one" responses add up to 100 percent. Other questions asked Volunteers to "mark all that apply" in situations, for example, where it is likely that respondents are involved in more than one secondary activity. The percentages of the "mark all that apply" responses will total more than 100 percent; each percentage equals the number of respondents selecting that choice divided by the number of respondents who answered the question.

Posts are encouraged to compare these 2009 results with the 2006 and 2008 survey results to note trends and changes over time. Because questions are revised from one survey to the next, a crosswalk between the 2008 and 2009 questions is posted on the OSIRP intranet page under 2009 AVS Reports "Reference Documents." The earlier 2008 survey global, regional and post reports are also posted on the OSIRP Intranet page.

Volunteers' extensive narrative responses to the 29 open-ended questions on the survey are in the post's 2009 Annual Volunteer Survey Open Ended Reponses report. All Volunteers' narrative responses to key questions will be analyzed for global themes and presented in a later report.

The number of surveys for each post includes surveys submitted online by Volunteers and completed paper surveys sent to the Peace Corps headquarters for hand-entry into the online survey system. The final count may include mostly completed partial surveys added to the final dataset after the survey closed.

Overview of the Post's 2009 Volunteer Survey Respondents

This overview presents basic information about the characteristics of Volunteers who completed the 2009 Annual Volunteer Survey at post.

Completed Surveys by Months in Country

	8 months or less		9 to 18 months		19 months or more		Total	
	Number	Percent	Number	Percent	Number	Percent	Number	Percent
Months3grp	1	2%	30	46%	34	52%	65	100%

L1: What is your age?

	20-29	30-49	50+	Total
AGE3grp	89%	7%	5%	61

L2: What is your gender?

	Female	Male	Total	
GENDER	69%	31%	62	

Completed surveys by project.

	Count	Column N %
Health Education	19	
Natural Resources Management	15	23%
Small Enterprise Development Project	17	27%
Water and Sanitation	9	14%
Other. Please specify	4	6%
Total	64	100%

C2: Which best describes the focus of your primary assignment/work?

		Percent	Number
C2	Health extension	29%	19
	Water sanitation	14%	9
	Business education/advising	11%	7
	Agroforestry	11%	7
	Agriculture/fish/livestock	8%	5
	Other: Please specify	6%	4
	NGO development	5%	3
	Community development	5%	3
	Environmental education	3%	2
	Information & communications technology (ICT)	3%	2
	Urban & regional planning/municipal development	2%	1
	Other education	2%	1
	Math/science teaching	2%	1
	English teaching	2%	1
	Youth development		
	HIV/AIDS		
	Forestry/parks		
	Teacher training		
	Total	100%	65

C2.TEXT: Which of the following initiatives does your primary work include? Other (specify)

	, ,		\ 1 3 /	
		PERCENT	NUMBER	
C2.TEXT	Open-ended results. Non-responsive to request.			
		_	<u>.</u>	
	Total	100%	65	

A. Applying to the Peace Corps

This section reports Volunteers' motivations in applying and accepting a Peace Corps assignment.

A1: How important were the following factors in accepting a PC assignment?

		Somewhat			
	Not Important	important	Important	NA	Total
Different culture			100%		1
Work experience			100%		1
Help others			100%		1
International experience			100%		1
Language		100%			1
Personal growth			100%		1
U. S. job market		100%			1
Serve my country		100%			1
Travel/adventure			100%		1

A1_OTHER: How important were the following factors in accepting a PC assignment? Other

(specify)

		PERCENT	NUMBER
A1_OTHER		100%	65
	Total	100%	65

A2. What prompted you to apply to the PC? Mark all that apply.

		PCV Responses	% Involved in Initiative	Total PCVs Responding
What prompted you to apply to PC	Returned Peace Corps Volunteer (e.g., someone you met or know personally	1	100%	
	Personal interest in the Peace Corps	1	100%	
	Returned Peace Corps Volunteer who spoke to your school or group about the Peace Corps			
	Peace Corps recruiter			
	Peace Corps campus or community information session			
	Article or book about the Peace Corps			
	Radio, TV, or print advertisement			
	Peace Corps material in the mail			
	Peace Corps website			
	Other: Please specify			
	Total			1

Percents may total to more than 100% since Volunteers were asked to "Mark all that apply."

A2.OTHER.TEXT: What prompted you to apply to the PC?

Other (specify)

(- 3)				
		PERCENT	NUMBER	
A2.OTHER.TEXT		100%	65	
	Total	100%	65	

B. Preparation for the Peace Corps

This section reports on Volunteers' assessment of the materials and information available before their service.

B1: How useful was the information on the PC website in preparing you for the realities of living and working as a Volunteer?

						Don't know (did not	
	Not at all 1	2	3	4	Extremely 5	access information)	Total
B1			100%				1

B2: How useful were the PC materials about your country in helping you prepare for your service?

	Not at all 1	2	3	4	Extremely 5	Don't know (did not access information)	Total
B2				100%			1

B3: How useful were the materials you received from the PC about your primary assignment in helping you prepare for your service?

<u>-</u>						Don't know (did not	
	Not at all 1	2	3	4	Extremely 5	access information)	Total
В3			100%				1

B4: How useful were the materials you received from the PC regarding the need for flexibility in adapting to your work?

						Don't know (did not	
	Not at all 1	2	3	4	Extremely 5	access information)	Total
B4			100%				1

B7: How prepared do you feel to meet the challenges of PC service?

	Not at all 1	2	3	4	Exceptionally 5	Total
B7				100%		1

C. Your Peace Corps Assignment

This section reports Volunteers' primary assignment work and secondary activities. The term "primary assignment" refers to the Volunteers' assignment which is part of an overall project plan designed by your host country partners and in-country Peace Corps staff.

C3: Which of the following activities does your primary assignment/work include? Mark all that apply.

		PCV Responses	% Involved in Initiative	Total PCVs Responding
\$C3PrmAct	Nutrition education	23	35%	
	Child survival	20	31%	
	Income generation	20	31%	
	Water and sanitation	18	28%	
	Natural resources management	15	23%	
	HIV/AIDS	14	22%	
	Environment work	12	18%	
	Business advertising	11	17%	
	Biodiversity conservation	8	12%	
	Household food security	8	12%	
	Information and communications technology (ICT)	8	12%	
	Microenterprise development	8	12%	
	Working with youth	8	12%	
	Community food security (production/marketing)	7	11%	
	Rural development	6	9%	
	Working with NGO(s)	6	9%	
	World Wise Schools/ Correspondence Match	6	9%	
	Girls' education	4	6%	
	Arts	3	5%	
	Literacy	3	5%	

Mobilize host country nationals (HCNs) to volunteer	3	5%	
Other: Please specify	3	5%	
English teaching	2	3%	
Urban development/municipal development	2	3%	
Library development	1	2%	
WID/GAD	1	2%	
Working with special groups (e.g., disabled, elderly, ethnic minorities, orphans)	1	2%	
Sports/fitness			
Total			65

Percents may total to more than 100% since Volunteers were asked to "Mark all that apply."

C3: Which of the following activities does your primary assignment/work include? Other (specify)

		Column N %	Count	Row N %
C3.OTHER.TEXT	Open-ended results. Non-responsive to requ	iest.		
	Total		65	100%

C4: Hours Spent on Primary Assignment During Average Work Week

	None	1-10 hrs	11-20 hrs	21-30 hrs	31-40 hrs	More than 40 hrs	Total
C4Hrs6grp	3%	36%	38%	16%	6%	2%	64

C4: How many hours do you spend on your primary assignment during an average work week?

	All Volunteers	Average	Lowest reported	Highest reported	Did not answer
C4	65	17.0	0	50	1


C5: Which of the following do your secondary activities (other than your primary assignment work) include? Mark all that apply.

		DOV/ Decrees	O/ Insural sa disa lasiti di	Total PCVs
		PCV Responses	% Involved in Initiative	Responding
\$C5SecAct	Income generation	19	31%	
	World Wise Schools/ Correspondence Match	18	30%	
	English teaching	16	26%	
	Working with youth	15	25%	
	Water and sanitation	11	18%	
	Environment work	10	16%	
	HIV/AIDS	10	16%	
	Girls' education	7	11%	
	Literacy	7	11%	
	Natural resources management	7	11%	
	Nutrition education	7	11%	
	Information and communications technology (ICT)	6	10%	
	Sports/fitness	6	10%	
	Working with NGO(s)	6	10%	
	Library development	5	8%	
	WID/GAD	5	8%	
	Arts	4	7%	
	Mobilize host country nationals (HCNs) to volunteer	4	7%	

			i
Other: Please specify	4	7%	
Business advertising	3	5%	
Community food security (production/marketing)	3	5%	
Household food security	3	5%	
Microenterprise development	3	5%	
Rural development	3	5%	
Biodiversity conservation	2	3%	
Child survival	2	3%	
Urban development/municipal development	2	3%	
Working with special groups (e.g., disabled, elderly, ethnic minorities, orphans)	2	3%	
Total			61

Percents may total to more than 100% since Volunteers were asked to "Mark all that apply."

C5: Which of the following do your secondary activities include? Other (specify)



C5: No Secondary Activities

		Percent	Number
C5.NONE	No	94%	61
	Yes, I have no secondary activities	6%	4
	Total	100%	65

C6: Hours Spent on Secondary Activities During Average Work Week

	None	1-10 hrs	11-20 hrs	21-30 hrs	31-40 hrs	More than 40 hrs	Total
C6Hrs6grp		77%	21%		2%		61

C6. How many hours do you spend on secondary activities during an average work week?

	All Volunteers Average		Lowest reported	Highest reported	Did not answer	
C6	65	9.3	1	35	4	

C7: How personally satisfying is your --?

	Not at all 1	2	3	4	Exceptionally 5	Total
Primary assignment	3%	14%	17%	52%	14%	64
Secondary project/activities	2%	6%	32%	52%	8%	63

D. Training for Peace Corps Assignment

This section reports Volunteers' assessments of the effectiveness of their Pre-Service Training and In-Service Training at post. In-Service Training (IST) includes: Reconnect; Technical IST; Mid-Service and Close of Service conferences; project management/leadership conferences; and other post-sponsored training sessions.

D1: (PCVs at post 18 months or less) How effective was your Pre-Service Training (PST) in preparing you to-

	Not effective	Poor	Adequate	Effective	Very Effective	NA/No training	Total
Manage cultural differences			23%	39%	39%		31
Deal with adjustment issues			29%	52%	19%		31
Work with							
counterparts/community		19%	58%	13%	10%		31
partners							
Use language needed in	3%	13%	32%	26%	26%		31
work and social interactions	5,7	1070	0270	2070	20,0		01
Perform technical aspects of	13%	13%	32%	26%	13%	3%	31
your work	1370	1370	32 /0	2070	1370	370	31
Work on your project goals	13%	16%	29%	32%	10%		31
and objectives	13 /0	10 /0	29 /0	J2 /0	10 70		31
Conduct a participatory							
community needs	3%	13%	39%	29%	16%		31
assessment (e.g., PACA)							
Monitor your project goals	6%	13%	48%	19%	6%	6%	31
and outcomes	0 70	13 /0	40 /0	1970	070	0 70	31
Maintain your physical health			16%	45%	39%		31
Maintain your		20/	400/	200/	400/		24
mental/emotional health		3%	16%	39%	42%		31
Maintain your personal safety			400/	400/	400/		04
and security			10%	42%	48%		31

D5: How effective was your In-Service Training (IST) in preparing you to--

	Not effective	Poor	Adequate	Effective	Very Effective	NA/No training	Total
Manage cultural differences		2%	29%	31%	28%	11%	65
Deal with adjustment issues		5%	31%	33%	17%	14%	64
Build and strengthen working relationships with counterparts/community partners	3%	15%	37%	28%	15%	2%	65
Use language needed in work and social interactions	2%	14%	39%	20%	17%	8%	64
Perform technical aspects of your work	8%	11%	29%	35%	14%	3%	65
Work on your project goals and objectives	6%	11%	29%	40%	12%	2%	65
Conduct a participatory community needs assessment (e.g.,PACA)	6%	14%	38%	28%	3%	11%	65
Monitor project goals and outcomes	2%	15%	34%	38%	6%	5%	65
Maintain your physical health	3%		20%	32%	37%	8%	65
Maintain your mental/emotional health	3%	8%	14%	41%	25%	9%	64
Maintain your personal safety and security		2%	25%	33%	33%	8%	64

D8: Did you have this skill before joining the Peace Corps?

	No/ No answer	Yes	Total
Skills specific to my assignment	37	26	63
Assessing community needs	53	11	64
Organizing/implementing community activities	22	42	64
Building capacity of local organizations	50	14	64
Monitoring, reporting, and evaluating my work	11	53	64
Designing and implementing training sessions	36	28	64

D8: Is the skill needed for your Peace Corps work?

	No/ No answer	Yes	Total
Skills specific to my assignment	7	45	52
Assessing community needs	5	58	63
Organizing/implementing community activities	5	58	63
Building capacity of local organizations	10	52	62
Monitoring, reporting, and evaluating my work	6	56	62
Designing and implementing training sessions	9	54	63

D8: Have you had adequate Peace Corps training to acquire the skill?

	No/ No answer	Yes	Total
Skills specific to my assignment	11	51	62
Assessing community needs	9	54	63
Organizing/implementing community activities	14	47	61
Building capacity of local organizations	24	35	59
Monitoring, reporting, and evaluating my work	12	41	53
Designing and implementing training sessions	17	41	58

E. Volunteer Assignment Goals and Impact

This section reports Volunteers' self-assessments of their impact on the individuals and organizations in the communities in which they serve. At the end of this section, Volunteers' third goal activities, participation in Coverdell World Wise School/Correspondence Match (CWWS/CM) and use of Peace Corps resources to support their work are reported in questions.

E1: To what extent does your Volunteer work assignment address the following?

	Not at all 1	2	3	4	Exceptionally 5	NA	Total
Meets the objectives of the project plan	3%	9%	20%	34%	23%	11%	65
Builds local capacity for sustainability	5%	11%	46%	29%	8%	2%	65
Involves local people in planning and implementing activities	3%	6%	23%	49%	18%		65
Complements other local development activities	8%	14%	23%	35%	15%	5%	65
Transfers skills to host country individuals and organizations	5%	11%	28%	34%	23%		65
Mobilizes host country nationals (HCNs) to volunteer	17%	23%	19%	19%	12%	9%	64
Helps promote a better understanding of Americans on the part of the peoples served (goal 2)	2%	3%	18%	40%	35%	2%	65
Helps promote a better understanding of other peoples on the part of Americans (goal 3)	3%	5%	17%	34%	40%	2%	65


E2: To what extent does your host community--?

	Not at all 1	2	3	4	Exceptionally 5	NA	Total
Need the assistance that you provided	3%	21%	18%	33%	24%		33
Want the assistance that you provided		15%	36%	30%	18%		33

E3: How much impact does your assignment have on the capacities of your host counterparts/community partners?

	-						
	None 1	2	3	4	Exceptional 5	NA	Total
Ability to access information (e.g., library, Internet, etc.)	42%	25%	15%	9%	5%	5%	65
Leadership skills	9%	12%	38%	29%	9%	2%	65
Planning and management	8%	9%	43%	28%	12%		65
Problem solving/critical thinking	9%	11%	40%	28%	12%		65
Self-esteem	10%	11%	29%	30%	14%	6%	63
Technical skills	8%	12%	34%	37%	9%		65
Use of local resources	8%	11%	45%	28%	6%	2%	64
Use of external resources (e.g., grants, international NGOs)	12%	26%	31%	22%	5%	5%	65
Better understanding of Americans	2%	6%	15%	37%	38%	2%	65
Other: Please specify below					6%	94%	18

E3: How much impact does your assignment have on the capacities of your host counterparts/community partners? Other (specify)



E4: How much impact does your assignment have on the capacities of your host individuals with whom you work?

	None 1	2	3	4	Exceptional 5	NA	Total
Ability to access information (e.g., library, Internet, etc.)	40%	17%	20%	12%	6%	5%	65
Leadership skills	9%	23%	31%	27%	3%	6%	64
Planning and management	8%	23%	38%	23%	3%	5%	65
Problem solving/critical thinking	8%	17%	37%	29%	8%	2%	65
Self-esteem	12%	8%	35%	25%	14%	6%	65
Technical skills	9%	9%	34%	38%	9%		65
Use of local resources	11%	9%	38%	33%	6%	3%	64
Use of external resources (e.g., grants, international NGOs)	25%	22%	28%	18%	2%	6%	65
Better understanding of Americans	2%	2%	14%	48%	34%	2%	65
Other: Please specify below	10%		5%	5%		81%	21

E4: How much impact does your assignment have on the capacities of your host individuals with whom you work? Other (specify)

	Column N %	Count	Row N %
E4_OTHER	100%	65	
Total		65	100%

E5: To what extent does your assignment enhance the capacities of organizations with whom you work?

	None 1	2	3	4	Exceptional 5	NA	Total
Identifying and prioritizing organizational needs	10%	16%	25%	29%	6%	14%	63
Leadership	11%	8%	37%	25%	6%	13%	63
Management	11%	13%	32%	24%	6%	13%	62
Monitoring and evaluation	11%	16%	34%	19%	6%	13%	62
Planning and implementing organizational activities	8%	8%	37%	27%	6%	13%	62
Teamwork/participatory decision-making	10%	6%	37%	29%	5%	14%	63
Use of local resources	10%	10%	37%	21%	11%	13%	63
Ability to mobilize, manage, and sustain local volunteers	19%	15%	19%	18%	8%	21%	62
Other: Please specify below			14%			86%	22

E5: To what extent does your assignment enhance the capacities of organizations with whom you work? Other (specify)

	(1 3)							
	Column N %	Count	Row N %					
Open-ended results. Not responsive to request.								
Total		65	100%					

E6: How effective have you been in transferring knowledge and skills to help the following persons or groups build their capacities?

	Not at all 1	2	3	4	Exceptionally 5	NA	Total
Your counterpart/community partner	8%	5%	25%	47%	16%		64
Another institution/organization	9%	16%	41%	20%	2%	12%	64
Members of your host community	5%	11%	45%	31%	8%		64
Other: Please specify below			6%			94%	17

E7: To what extent have HC individuals gained a better understanding of Americans? Includes "Too early to tell."

	Not at all	Minimally	Moderately	Considerably	Exceptionally	Too early to tell	Total
E7	0%	2%	18%	57%	20%	3%	65

E7: To what extent have HC individuals gained a better understanding of Americans? Excludes "Too early to tell."

	Not at all	Minimally	Moderately	Considerably	Exceptionally	Total
E7		2%	19%	59%	21%	63

E9. In which of the following third goal activities have you participated during your PC service?

		PCV Responses	% Doing This	Total PCVs Responding
\$E9Goal3Acts	Electronic updates	59	91%	
	Hosting American visitors	40	62%	
	Personal website or blog	40	62%	
	Hard copy/paper update	34	52%	
	Enrollment in the CWWS/CMS program	33	51%	
	Pen pal program/letter exchange	16	25%	
	While on home leave, spoke at a school or community group	9	14%	
	Podcasted/created a slide show or video posted online	5	8%	
	Other please specify	4	6%	
	Peace Corps Week activities	1	2%	
	Total			65

Percents may total to more than 100% since Volunteers were asked to "Mark all that apply."

E9: When asked about third goal activities, Volunteer answered "No involvement in third goal activities."

	Have done third goal activities	No third goal activities	Total
Peace Corps' third goal is to "help promote a better understanding of other peoples on the part			
of Americans." In which of the following third goal activities, including your contact with family and	100%		65
friends, have you participated during your Peace Corps			

E10: Would you recommend participation in the CWWS CMS to other Volunteers?

	I have not participated in CWWS/CM.	I have participated in CWWS/CM & would recommend it	I have participated in CWWS/CM and would NOT recommend it	Total
E10	45%	48%	7%	60

E11: To what extent have Americans gained a better understanding of HCNs? Includes "Too early to tell."

-								
		Not at all	Minimally	Moderately	Considerably	Exceptionally	Too early to tell	Total
	E11	0%	5%	12%	45%	34%	3%	64

E11: To what extent have Americans gained a better understanding of HCNs? Excludes "Too early to tell."

	Not at all	Minimally	Moderately	Considerably	Exceptionally	Total
E11		5%	13%	47%	35%	62

E12: Which of the following resources have been useful to you in your third goal activities?

	Yes
Coverdell World Wise Schools staff (Useful)	15
Contact with other Peace Corps staff in Washington, D.C. (Useful)	3
Information at staging (Useful)	32
Information from your post sent to you before departure (Useful)	29
Internet (Useful)	51
Invitation kits (Useful)	30
Material in staging packet (Useful)	24
Peace Corps staff at post (e.g., World Wise School contact) (Useful)	19
Recruiting (Useful)	13
Resources available from Coverdell World Wise Schools (Useful)	7
Resources available on Peace Corps website (e.g., third goal section) (Useful)	19
Training on third goal (Useful)	9

E12: Which of the following resources would/will be helpful to you in your third goal activities?

	Yes
Coverdell World Wise Schools staff (Would be helpful)	15
Contact with other Peace Corps staff in Washington, D.C. (Would be helpful)	20
Information at staging (Would be helpful)	10
Information from your post sent to you before departure (Would be helpful)	5
Internet (Would be helpful)	6
Invitation kits (Would be helpful)	5
Material in staging packet (Would be helpful)	7
Peace Corps staff at post (e.g., World Wise School contact) (Would be helpful)	9
Recruiting (Would be helpful)	14
Resources available from Coverdell World Wise Schools(Would be helpful)	12
Resources available on Peace Corps website (e.g., third goal section) (Would be helpful)	8
Training on third goal (Would be helpful)	13
Other: Please specify below (Would/will be helpful)	1

E12: Other useful/helpful resources? Other (specify)

(epo)/					
	Column N %	Count	Row N %		
E12_OTHER	100%	65			
Total		65	100%		

E13: Do you know about the Peace Corps Partnership Program (PCPP)?

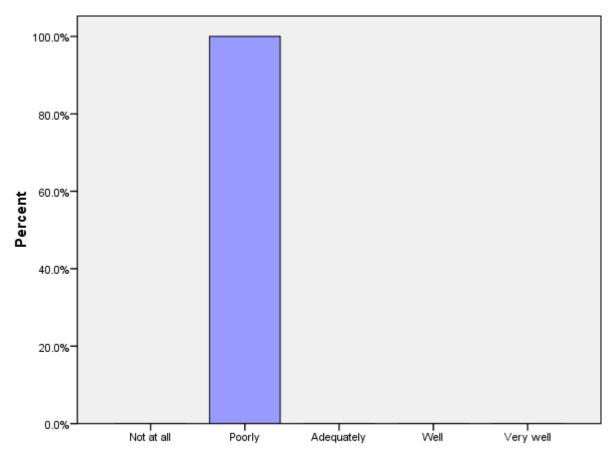
	No	Yes, but I haven't used it.	Yes, I have used it.	Total
E13	2%	45%	54%	65

F. Peace Corps Support

This section reports Volunteers' assessments of in-country Peace Corps.

F1 (PCVs at post 9+ months): How prepared for your arrival were the host people with whom you work?

	Not at all	Poorly	Adequately	Well	Very well	Total
F1		100%				1



F1: When you arrived at your community, how prepared for your arrival were the host people with whom you work?

F2: How satisfied are you with the health care you received from your PCMO(s)?

	Not at all	Minimally	Adequately	Considerably	Exceptionally	Not Used	Total
F2			5%	44%	52%		64

F3: How satisfied are you with the following support provided by in-country PC staff?

	Not at all 1	2	3	4	Completely 5	NA	Total
Administrative/logistical	3%	8%	18%	40%	31%		65
Cross-cultural	2%		23%	45%	29%	2%	65
Emotional	2%	6%	20%	40%	25%	8%	65
Feedback on my work reports	6%	29%	32%	23%	5%	5%	65
Job assignment	15%	11%	34%	25%	15%		65
Language learning	2%	11%	17%	35%	35%		65
Medical			6%	49%	45%		65
Safety and security		2%	6%	49%	43%		65
Site selection/preparation	8%	23%	22%	28%	20%		65
Technical skills	5%	12%	28%	46%	8%	2%	65

F4: How satisfied are you with the Peace Corps allocation of time and resources to mental health/adjustment issues?

	Not at all satisfied 1	2	3	4	Completely satisfied 5	Total
F4	2%	6%	17%	42%	34%	65

F5: What level of PC support have you received to help cope with stress from issues such as HIV/AIDS, food insecurity, etc. in your community? (Including PCVs w/no need for support)

				Considerable	Exceptional	NA / I have no	
	No support	Minimal support	Adequate support	support	support	need for support	Total
F5	2%	8%	24%	5%	6%	56%	63

F5: What level of PC support have you received to help cope with stress from issues such as HIV/AIDS, food insecurity, etc. in your community? (Excluding PCVs w/no need for support)

	No support	Minimal support	Adequate support	Considerable support	Exceptional support	Total
F5	4%	18%	54%	11%	14%	28

F6: How would you rate your interaction with the Country Director in terms of the following?

	Not adequate	Adequate	Total
Responsiveness to my issues	5%	95%	64
Informative content	2%	98%	62
My comfort level discussing issues	5%	95%	64
Adequacy of visits	22%	78%	63

F6b: How would you rate your interaction with the PTO/SRPTC in terms of the following?

	Not adequate		Total
Responsiveness to my issues	15%	85%	53
Informative content	15%	85%	53
My comfort level discussing issues	19%	81%	54
Adequacy of visits	23%	77%	52

F6c: How would you rate your interaction with the APCD/Program Manager in terms of the following?

	Not adequate	Adequate	Total
Responsiveness to my issues	25%	75%	64
Informative content	24%	76%	62
My comfort level discussing issues	30%	70%	63
Adequacy of visits	18%	82%	62

F6d: How would you rate your interaction with the PCMO in terms of the following?

	Not adequate	Adequate	Total
Responsiveness to my issues	5%	95%	64
Informative content	2%	98%	59
My comfort level discussing issues	5%	95%	62
Adequacy of visits	3%	97%	62

F6e: How would you rate your interaction with the Safety and Security Coordinator in terms of the following?

	Not adequate	Adequate	Total
Responsiveness to my issues	5%	95%	64
Informative content	8%	92%	62
My comfort level discussing issues	8%	92%	62
Adequacy of visits	8%	92%	62

F6f: How would you rate your interaction with the Training Manager in terms of the following?

	Not adequate	Adequate	Total
Responsiveness to my issues	16%	84%	58
Informative content	12%	88%	58
My comfort level discussing issues	12%	88%	59
Adequacy of visits	14%	86%	57

F6g: How would you rate your interaction with administrative staff in terms of the following?

	Not adequate	Adequate	Total		
Responsiveness to my issues	11%	89%	64		
Informative content	8%	92%	62		
My comfort level discussing issues	10%	90%	62		
Adequacy of visits	16%	84%	61		

F6h: How would you rate your interaction with other post staff (please specify) in terms of the following?

	Not adequate	Adequate	Total
Responsiveness to my issues	40%	60%	5
Informative content	25%	75%	4
My comfort level discussing issues	20%	80%	5
Adequacy of visits	20%	80%	5

F7: To what extent is your CD aware of Volunteer issues and concerns through interactions with Volunteers?

-	Not at all	Minimally	Adequately	Considerably	Completely	Total
F7		5%	20%	50%	25%	64

F8: What is the most effective way you use to communicate with PC staff?

-	o. What is the most encoure may you doe to s		
Most effective	Cellphone (voice)	59%	38
	Email/ Internet	14%	9
	Text messaging	12%	8
	In-person visits	9%	6
	Telephone not at residence or work	2%	1
	Telephone at residence or work	2%	1
	CB radio	2%	1
	Other. Please specify		
	Letters		
	Total	100%	64

F8: What is the second most effective way you use to communicate with PC staff?

Second most effective	Email/ Internet	42%	27
	Cellphone (voice)	27%	17
	Text messaging	22%	14
	Telephone at residence or work	5%	3
	In-person visits	5%	3
	Other. Please specify		15
	Telephone not at residence or work		
	Letters		
	CB radio		5
	Total	100%	64

F8: What is the third most effective way you use to communicate with PC staff?

(C11_THREE) Third most effective	In-person visits	33%	21
	Email/ Internet	32%	20
	Text messaging	22%	14
	Telephone at residence or work	5%	3
	Cellphone (voice)	5%	3
	Telephone not at residence or work	2%	1
	CB radio	2%	1
	Other. Please specify		
	Letters		
	Total	100%	63

F9: How do you rate the effectiveness of your communication resources for contacting in-country PC staff?

	Very poor	Poor	Adequate	Good	Good Excellent	
F9	2%	3%	31%	35%	29%	65

G. Your Safety and Security

This section reports on how safe and informed about their safety Volunteers feel. Their experiences with reported and unreported crimes are summarized.

G1: How safe do you feel ...?

	Not at All Safe	Often Safe	Adequately Safe	Usually Safe	Very Safe	Total
Where you live			11%	24%	65%	62
Where you work			5%	21%	74%	62
When you travel in-country	5%	7%	30%	36%	23%	61
City where main Peace Corps office is located	5%	16%	44%	31%	5%	62

G2: Please indicate the number of times you experienced the following types of discrimination/harassment.

	Never	Once	2-5 times	6-10 times	11-25 times	26+ times	Total
Age	91.5%	4.3%	4.3%				47
Anti-American	77.1%	14.6%	8.3%				48
Disability	100.0%						47
Gender	70.8%	2.1%	10.4%	8.3%		8.3%	48
Racial/color	62.0%		12.0%	4.0%	2.0%	20.0%	50
Religious	93.8%	2.1%	2.1%	2.1%			48
Sexual (verbal)	48.0%	14.0%	22.0%	10.0%	2.0%	4.0%	50
Sexual (physical)	83.7%	4.1%	12.2%				49
Sexual orientation	95.8%	2.1%	2.1%				48

G2: Please indicate the number of times you reported discrimination/harassment events to PC.

	Never	Once	2-5 times	6-10 times	11-25 times	26+ times	Total
Age	100.0%						3
Anti-American	100.0%						10
Disability	100.0%						1
Gender	100.0%						14
Racial/color	100.0%						16
Religious	100.0%						3
Sexual (verbal)	84.0%	4.0%	12.0%				25
Sexual (physical)	75.0%	12.5%	12.5%				8
Sexual orientation	100.0%						2

G3: Please indicate the number of times you experienced the following types of crimes.

	Never	Once	2-5 times	6-10 times	11-25 times	26+ times	Total
Burglary	79.2%	12.5%	8.3%				48
Theft	52.0%	28.0%	20.0%				50
Robbery	95.7%	4.3%					47
Physical assault	87.5%	10.4%	2.1%				48
Aggravated assault	100.0%						47
Sexual assault	93.6%	6.4%					47
Rape	100.0%						47

G3: Please indicate the number of times you reported the following crimes to Peace Corps.

	Never	Once	2-5 times	6-10 times	11-25 times	26+ times	Total
Burglary	45.5%	54.5%					11
Theft	44.0%	40.0%	16.0%				25
Robbery	33.3%	66.7%					3
Physical assault	20.0%	80.0%					5
Aggravated assault	100.0%						1
Sexual assault	75.0%	25.0%					4
Rape	100.0%						1

G4a: If you did not report your experience with burglary, please your reason(s) for not reporting.

		PCV Responses	% Reason Not Rptd	Total PCVs Responding
\$NoRpBurg	I felt it was too minor or common to report	3	60%	
	I did not think the PC could help	2	40%	
	I believed it could result in changing sites			
	Concerns of a possible breach in confidentiality			
	Reporting might result in disciplinary action against me			
	It might hurt my relationship with the community			
	Other			
	Total			5

^{*}Percents may total to more than 100% since Volunteers were asked to "mark all that apply."

G4b: If you did not report your experience with theft, please your reason(s) for not reporting.

		PCV Responses	% Reason Not Rptd	Total PCVs Responding
\$NoRpTheft	I felt it was too minor or common to report	13	93%	
	I did not think the PC could help	4	29%	
	Other	2	14%	
	It might hurt my relationship with the community	1	7%	
	I believed it could result in changing sites			
	Concerns of a possible breach in confidentiality			
	Reporting might result in disciplinary action against me			
	Total			14

^{*}Percents may total to more than 100% since Volunteers were asked to "mark all that apply."

G4c: If you did not report your experience with robbery, please your reason(s) for not reporting.

		PCV Responses	% Reason Not Rptd	Total PCVs Responding
\$NoRpRobb	I did not think the PC could help	1	100%	
	I believed it could result in changing sites			
	I felt it was too minor or common to report			
	Concerns of a possible breach in confidentiality			
	Reporting might result in disciplinary action against me			
	It might hurt my relationship with the community			
	Other			
	Total			1

^{*}Percents may total to more than 100% since Volunteers were asked to "mark all that apply."

G4d: If you did not report your experience with physical assault, please your reason(s) for not reporting.

		PCV Responses	% Reason Not Rptd	Total PCVs Responding
\$NoRpPhAs	I felt it was too minor or common to report	1	100%	
	I did not think the PC could help			
	I believed it could result in changing sites			
	Concerns of a possible breach in confidentiality			
	Reporting might result in disciplinary action against me			
	It might hurt my relationship with the community			
	Other			
	Total			1

^{*}Percents may total to more than 100% since Volunteers were asked to "mark all that apply."

G4: If you did not report your experience with aggravated assault, please your reason(s) for not reporting.

		PCV Responses	% Reason Not Rptd	Total PCVs Responding
\$NoRpAgAs	I did not think the PC could help			
	I believed it could result in changing sites			
	I felt it was too minor or common to report			
	Concerns of a possible breach in confidentiality			
	Reporting might result in disciplinary action against me			
	It might hurt my relationship with the community			
	Other			
	Total			

^{*}Percents may total to more than 100% since Volunteers were asked to "mark all that apply."

G4e: If you did not report your experience with sexual assault, please your reason(s) for not reporting.

		PCV Responses	% Reason Not Rptd	Total PCVs Responding
\$NoRpSxAs	I did not think the PC could help	1	100%	
	I felt it was too minor or common to report	1	100%	
	I believed it could result in changing sites			
	Concerns of a possible breach in confidentiality			
	Reporting might result in disciplinary action against me			
	It might hurt my relationship with the community			
	Other			
	Total			1

^{*}Percents may total to more than 100% since Volunteers were asked to "mark all that apply."

G4f: If you did not report your experience with rape, please your reason(s) for not reporting.

		PCV Responses	% Reason Not Rptd	Total PCVs Responding
\$NoRpRape	I did not think the PC could help			
	I believed it could result in changing sites			
	I felt it was too minor or common to report			
	Concerns of a possible breach in confidentiality			
	Reporting might result in disciplinary action against me			
	It might hurt my relationship with the community			
	Other			
	Total			

^{*}Percents may total to more than 100% since Volunteers were asked to "mark all that apply."

H. Volunteers Working in HIV/AIDS

This section reports Volunteers' involvement in HIV/AIDS and their perceived effectiveness of their HIV/AIDS related activities.

H1: Which of the following best describes your involvement in HIV/AIDS activities?

	HIV/AIDS work is my	HIV/AIDS work is part of my secondary	Involved in HIV/AIDS efforts, not primary/secondary	Not involved in any HIV/AIDS related		
	primary assignment.	activities.	work	activities	Total	
H1	11%	16%	24%	49%		63

H2: How well has PC training prepared you to undertake your HIV/AIDS activities?

	Not at all	Poorly	Adequately	Well	Very well	NA	Total
H2		19%	34%	31%	6%	9%	32

H3: In working with HC individuals or groups, how would you rate the effectiveness of your specific HIV/AIDS activities? (Including the "Don't Know" responses)

	Seldom effective	Sometimes effective	Often effective	Almost always effective	Don't know	Total
НЗ	16%	22%	34%	3%	25%	32

H3: In working with HC individuals or groups, how would you rate the effectiveness of your specific HIV/AIDS activities? (Excluding the "Don't Know" responses)

	Seldom effective	Sometimes effective	Often effective	Almost always effective	Total
Н3	21%	29%	46%	4%	24

I. Your Life in the Peace Corps

This section reports on Volunteers' descriptions of and adjustments to their living conditions, including stress factors and how Volunteers cope with stress.

I1: Have you lived with a host country individual or family?

	Never lived with a host country individual or family	Yes, I lived with a host country individual or family only	Yes, in my community (not during PST).	Yes, both during PST and later in my community.	Total
l1		32%	2%	66%	62

12: How often do you interact with HCNs in community/family social events?

		Several times a		Several times a		Less than once a	
	Daily	week	Weekly	month	Monthly	month	Total
12	79%	5%	10%	5%		2%	62

I3: How well can you communicate in the language used by most people in your community?

·	Not at all	Poorly	Adequately	Well	Very well	Total
13	2%	20%	23%	31%	25%	61

14: Do you have the following at your worksite?

	Never	Sometimes or more often	Total
Electricity	62%	38%	60
Running water	74%	26%	61

I4: Do you have the following at your residence?

	Never	Sometimes or more often	Total
Electricity	55%	45%	58
Running water	76%	24%	58

15: How well do your PC experiences match the expectations you had before you became a Volunteer?

	Not at all	Minimally	Moderately	Considerably	Exceptionally	Total
15	2%	8%	34%	50%	6%	62

17: To what extent do the following create stress and/or emotional health issues for you?

	Not at all stressful 1	2	3	4	Exceptionally stressful 5	NA	Total
Cultural issues	13%	27%	32%	22%	6%		63
Dealing with violence in country (e.g., civil unrest, domestic violence, corporal punishment)	40%	29%	13%	13%	3%	3%	63
Health/medical problems	16%	33%	32%	19%			63
Issues including family, friends, loved ones in U.S.	21%	33%	27%	14%	5%		63
Isolation/loneliness	15%	31%	27%	24%	3%		62
Local language	11%	32%	33%	14%	10%		63
Primary assignment	13%	39%	21%	21%	6%		62
Romantic relationships in- country	27%	25%	19%	5%	2%	22%	63
Interactions with other Volunteers	35%	41%	11%	6%	5%	2%	63
Interactions with PC Staff	44%	35%	10%	10%		2%	63
Safety and security	34%	39%	18%	8%		2%	62
Other: Please specify below	18%				18%	64%	11

18: Please mark all of the typical ways in which you cope with stress.

		PCV Responses	% Using This Stress Reducer	Total PCVs Responding
\$I8LessStress	Talk with friends and family in US	54	86%	
	Leave the community for a time	50	79%	
	Pursue personal hobbies	48	76%	
	Talk with PCVs outside my community	46	73%	
	Do sports	42	67%	
	Talk with PCVs in my community	38	60%	
	Talk with co-workers or friends (not PCVs)	35	56%	
	Get involved in other projects	35	56%	
	Talk with my host family	26	41%	
	Talk with PC in-country staff	17	27%	
	Meditate	10	16%	
	Pray	10	16%	
	Do other activity (specify)	8	13%	
	Talk with Office of Special Services staff	1	2%	
	Total			63

^{*}Percents total to more than 100% since Volunteers were asked to "mark all that apply."

18: Others I talk with to reduce stress

		Percent	Number
I8.OTHRS.TEXT	Open-ended results. Non-responsive to request.		
	Total	100%	65

18: Other activities to reduce stress

	•	Percent	Number
I8.OTHRACT.TEXT2	Open-ended results. Non-responsive to request.		
	Total	100%	65

18: When asked about ways of coping with stress, Volunteers who answered "No stress"

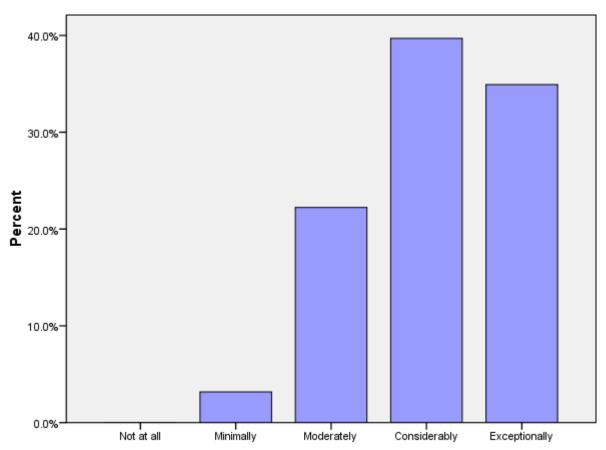
	No	Yes, I have no stress	Total
I8.NOSTRESS	100%		65

J. Overall Assessment of Peace Corps Service

This section reports Volunteers' level of satisfaction with their Peace Corps service and their expectations about completing their service.

J1a: How personally rewarding do you find your overall Peace Corps service?

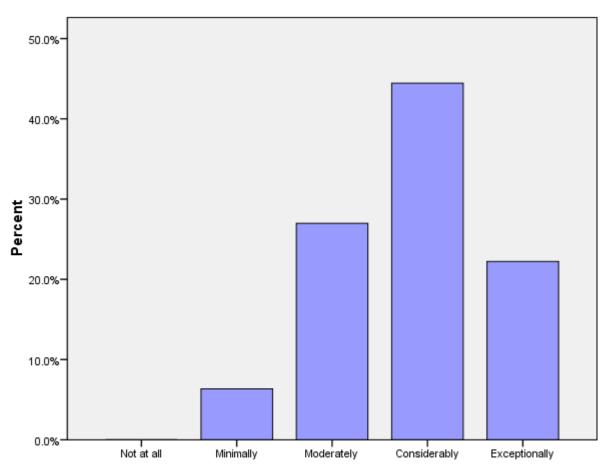
		Not at all	Minimally	Moderately	Considerably	Exceptionally	Total
J	1A		3%	22%	40%	35%	63



J1a: How personally rewarding do you find your overall Peace Corps service?

J1b: How personally rewarding do you find your community involvement?

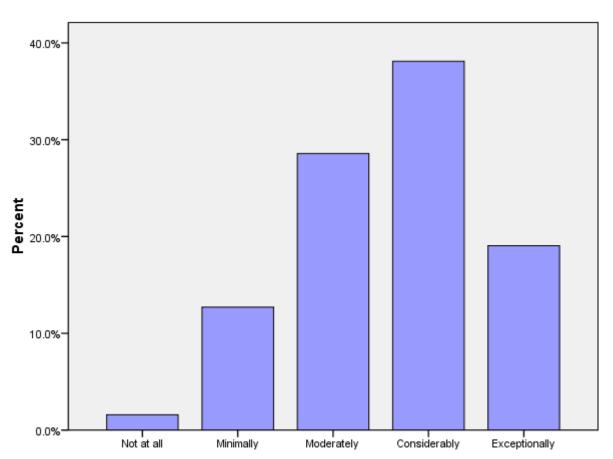
	Not at all	Minimally	Moderately	Considerably	Exceptionally	Total
J1B		6%	27%	44%	22%	63



J1b: How personally rewarding do you find your community involvement?

J1c: How personally rewarding do you find your experience with other Volunteers?

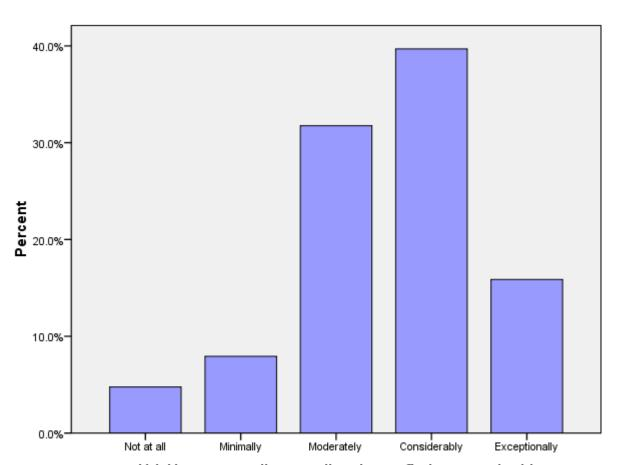
	Not at all	Minimally	Moderately	Considerably	Exceptionally	Total
J1C	2%	13%	29%	38%	19%	63



J1c: How personally rewarding do you find your experience with other Volunteers?

J1d: How personally rewarding do you find your work with counterparts/community partners?

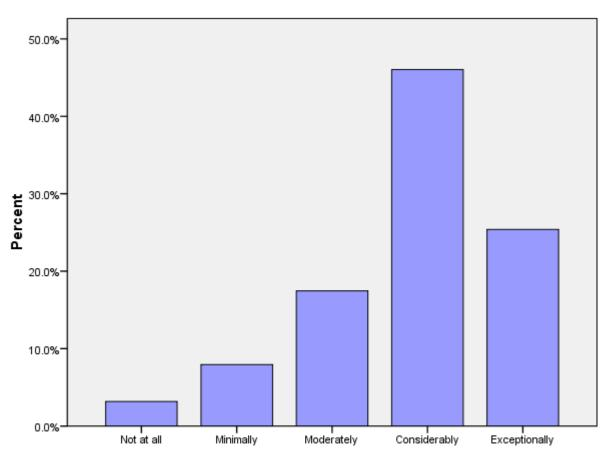
	Not at all	Minimally	Moderately	Considerably	Exceptionally	Total
J1D	5%	8%	32%	40%	16%	63



J1d: How personally rewarding do you find your work with counterparts/community partners?

J1e: How personally rewarding do you find your experience with other HCNs?

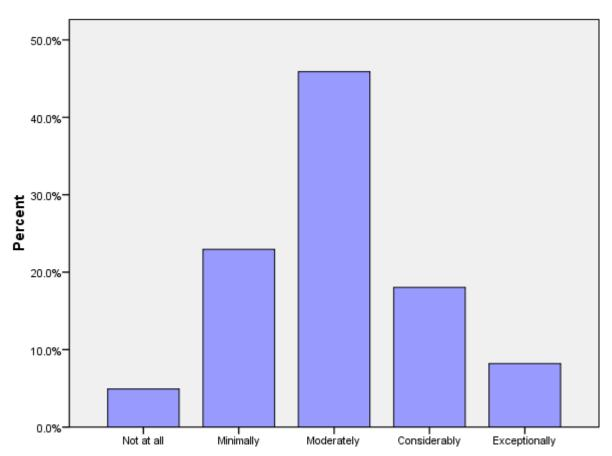
	Not at all	Minimally	Moderately	Considerably	Exceptionally	Total
J1E	3%	8%	17%	46%	25%	63



J1e: How personally rewarding do you find your experience with other HCNs?

J2a (PCVs at post 9 months+ months): Please rate how well you think you achieved Goal 1.

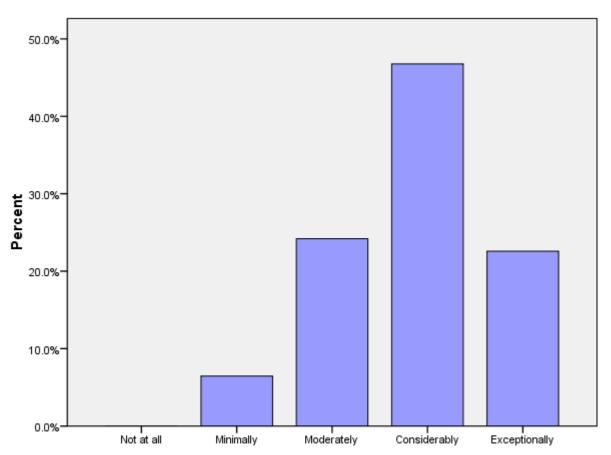
	Not at all	Minimally	Moderately	Considerably	Exceptionally	Total
J2A	5%	23%	46%	18%	8%	61



J2a (PCVs at post 9 months+ months): Rate how well you think you achieved Goal 1.

J2b: (PCVs at post 9 months+ months): Please rate how well you think you achieved Goal 2.

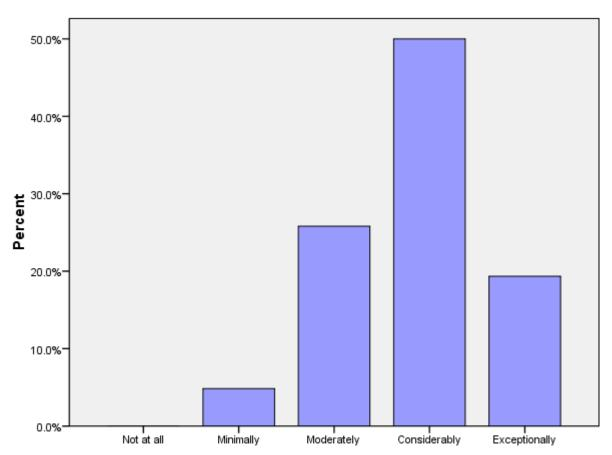
	Not at all	Minimally	Moderately	Considerably	Exceptionally	Total
J2B		6%	24%	47%	23%	62



J2b (PCVs at post 9 months+ months): Rate how well you think you achieved Goal 2.

J2c (PCVs at post 9 months+ months): Please rate how well you think you achieved Goal 3.

	Not at all	Minimally	Moderately	Considerably	Exceptionally	Total
J2C		5%	26%	50%	19%	62



J2c (PCVs at post 9 months+ months): Please rate how well you think you achieved Goal 3.

J3: Today, would you make the same decision to join the Peace Corps?

	No	Not likely	Possibly	Probably	Definitely	Total
J3	2%	5%	10%	16%	68%	63

J4: Would you recommend Peace Corps service to others you think are qualified?

	No	Not likely	Possibly	Probably	Definitely	Total
J4	2%	5%	13%	17%	63%	63

J5: Do you intend to complete your Peace Corps service?

	No	Not sure	Yes	Might extend	Total
J5		3%	75%	22%	63

J6: Would your host country benefit most if the Peace Corps program was---?

			Refocused/redesig			
	Discontinued	Reduced	ned	Maintained as is	Expanded	Total
J6	2%	6%	39%	24%	29%	62

K. Activities After Peace Corps Service

This section reports on Volunteers' plans for after they have completed their Peace Corps Service.

K1a: What are your plans after your Peace Corps service? Work in government.

Government					
In the U.S.	In your host country	In another country	N		
91%	0%	27%	11		

^{*} Percent of cases was used. Percentages will be greater than 100 since Volunteers were asked to select all that applied.

K1b: What are your plans after your Peace Corps service? Work in the private sector.

Private Sector					
In the U.S. In your host country		In another country	N		
73%	7%	53%	15		

^{*} Percent of cases was used. Percentages will be greater than 100 since Volunteers were asked to select all that applied.

K1c: What are your plans after your Peace Corps service? Work for an NGO.

NGO					
In the U.S.	In your host country	In another country	N		
50%	17%	67%	6		

^{*} Percent of cases was used. Percentages will be greater than 100 since Volunteers were asked to select all that applied.

K1d: What are your plans after your Peace Corps service? Work for PC Response.

Peace Corps Response					
In the U.S.	In your host country	In another country	N		
50%	0%	50%	2		

^{*} Percent of cases was used. Percentages will be greater than 100 since Volunteers were asked to select all that applied.

K1e: What are your plans after your Peace Corps service? Continue to participate in volunteer activities.

Volunteer Activities					
In the U.S.	In your host country	In another country	N		
82%	0%	36%	11		

^{*} Percent of cases was used. Percentages will be greater than 100 since Volunteers were asked to select all that applied.

K1f: What are your plans after your Peace Corps service? Graduate school/academic credentialing.

Graduate School					
In the U.S.	In your host country	In another country	N		
100%	0%	17%	12		

^{*} Percent of cases was used. Percentages will be greater than 100 since Volunteers were asked to select all that applied.

K1g: What are your plans after your Peace Corps service? Travel.

Travel				
In the U.S.	In your host country	In another country	N	
50%	14%	86%	14	

^{*} Percent of cases was used. Percentages will be greater than 100 since Volunteers were asked to select all that applied.

K1h: What are your plans after your Peace Corps service? Other.

Other				
In the U.S.	In your host country	In another country	N	
67%	0%	33%	3	

^{*} Percent of cases was used. Percentages will be greater than 100 since Volunteers were asked to select all that applied.

K2:How prepared do you feel to share your Peace Corps experience and knowledge of your host country with others in the United States when you return?

			_		
	Not at all	Minimally	Moderately	Considerably	Total
How prepared do you feel to	0%	6%	32%	62%	
share your Peace Corps					
experience and knowledge of your					
host country with others in the					34
United States when you return?					

K3: How well do you feel Peace Corps has prepared you for life in the U. S. after you return?

	Not at all	Minimally	Moderately	Considerably	Exceptionally	Total
How well do you feel Peace	6%	6%	41%	35%	12%	
Corps has prepared you for life in						_
the U. S. after your return?						34

K6: Have your life/career goals changed because of your Peace Corps service?

	No	Yes	Total
Have your life/career goals changed because of your	41%	59%	
Peace Corps service?			29

K7: How well informed are you about the following opportunities for returned Volunteers:

	Not informed	Somewhat informed	Well informed	N
Peace Corps Response	12%	53%	35%	34
Peace Corps' Fellows/USA program	9%	44%	47%	34
Noncompetitive eligibility	6%	41%	53%	34
RPCV Career Center in Washington, D.C.	35%	38%	26%	34
Returned Volunteer Services	24%	50%	26%	34

K8: How did you first learn about the Fellows/USA program?

Learn about Fellows/USA program	From a recruiter	32%	
	PC Website	32%	
	At COS Conference	29%	
	Word of mouth	16%	
	Mid-service mailing from PC	13%	
	Other	10%	
	At IST	6%	
	University website	3%	
	At post's information resource center	3%	
	From staff in the host country's PC office	3%	
	Hotline	0%	
	At PST	0%	
	N		31

^{*} Percent of cases was used. Percentages will be greater than 100 since Volunteers were asked to select all that applied.

K9: Which of the following resources do you think will be helpful as you exit Peace Corps service?

K9 Resources	Applying to federal government with RPCV noncompetitive eligibility	64%	
	Career Resource Manual	61%	
	List of RPCVs willing to talk to me about their careers	61%	
	RPCV career conferences	48%	
	Access to free job bulletins	48%	
	RPCV Handbook	45%	
	Electronic newsletter with job postings and career advice	45%	
	RPCV job search webinars	42%	
	Guide to speaking about my PC service to others (third goal)	24%	
	Connection with RPCVs through a mentoring program	18%	
	Self-assessment software (SIGI 3)	18%	
	NOT SURE	12%	
	Other	0%	
	N		33

^{*} Percent of cases was used. Percentages will be greater than 100 since Volunteers were asked to select all that applied.

K10: Which of the following third goal (helping promote a better understanding of peoples on the part of Americans) activities do you plan to do when you return to the U. S.?

K10 Third Goal	Continue with volunteerism and service learning	73%	
	Join a RPCV group	70%	
	Speak to a group of adults about my experience	64%	
	Speak to school age children about my experience	61%	
	Write stories from my PC service on my own	42%	
	Participate in PC Week	6%	
	Obtain and use PC third goal resources	6%	
	Other	6%	
	NOT SURE	3%	
	Write stories from my PC service in conjunction with CWWS	0%	
	N		33

^{*} Percent of cases was used. Percentages will be greater than 100 since Volunteers were asked to select all that applied.