

Peace Corps Volunteer 2009 Annual Volunteer Survey

Micronesia FSM October 1, 2009

Office of Strategic Information, Research and Planning

Table of Contents

Introduction to the 2009 Annual Volunteer Survey Report	3
Overview of the Post's 2009 Volunteer Survey Respondents	4
A. Applying to the Peace Corps	6
B. Preparation for the Peace Corps	8
C. Your Peace Corps Assignment	
D. Training for Peace Corps Assignment	
E. Volunteer Assignment Goals and Impact	18
F. Peace Corps Support	
G. Your Safety and Security	
H. Volunteers working in HIV/AIDS	43
I. Your Life in the Peace Corps	44
J. Overall Assessment of Peace Corps Service	48
K. Activities After Peace Corps Service	

Introduction to the 2009 Annual Volunteer Survey Report

This country report contains the tables and charts from the Volunteers in your country who completed the 2009 Annual Volunteer Survey (AVS). The results provide a picture of the activities, experiences and views of Peace Corps Volunteers in 2009. The results show areas where Volunteers' needs are met and identify areas where improvements may be needed. The survey was fielded from May through August 2009.

A core set of questions was asked of all Volunteers. For the first time, Volunteers were also asked a series of questions relevant to their time in country:

- Volunteers in country 8 or less months were asked about applying to and preparing for the Peace Corps.
- Volunteers in country 18 or less months were asked about the effectiveness of their preservice training (PST).
- Volunteers in country 19 or more months were asked about their post-service plans, as well as the Peace Corps' resources for their post-service transition.

Tables and graphs are labeled by survey section and the survey question. The tables show the <u>percent</u> of post respondents that selected each choice and the <u>total number</u> of post respondents that answered the question. The number of responses for each question will vary, depending on:

- whether the question was asked of all Volunteers or only the Volunteers in-country a certain number of months and
- how many of the Volunteers who were "eligible" to answer the question did respond.

Most survey questions asked respondents to select only one from a set of choices. The percentages for the "select one" responses add up to 100 percent. Other questions asked Volunteers to "mark all that apply" in situations, for example, where it is likely that respondents are involved in more than one secondary activity. The percentages of the "mark all that apply" responses will total more than 100 percent; each percentage equals the number of respondents selecting that choice divided by the number of respondents who answered the question.

Posts are encouraged to compare these 2009 results with the 2006 and 2008 survey results to note trends and changes over time. Because questions are revised from one survey to the next, a crosswalk between the 2008 and 2009 questions is posted on the OSIRP intranet page under 2009 AVS Reports "Reference Documents." The earlier 2008 survey global, regional and post reports are also posted on the OSIRP Intranet page.

Volunteers' extensive narrative responses to the 29 open-ended questions on the survey are in the post's 2009 Annual Volunteer Survey Open Ended Reponses report. All Volunteers' narrative responses to key questions will be analyzed for global themes and presented in a later report.

The number of surveys for each post includes surveys submitted online by Volunteers and completed paper surveys sent to the Peace Corps headquarters for hand-entry into the online survey system. The final count may include mostly completed partial surveys added to the final dataset after the survey closed.

Overview of the Post's 2009 Volunteer Survey Respondents

This overview presents basic information about the characteristics of Volunteers who completed the 2009 Annual Volunteer Survey at post.

	8 months or less		9 to 18	9 to 18 months		19 months or more		Total	
	Number	Percent	Number	Percent	Number	Percent	Number	Percent	
Months3grp	3	8%	12	30%	25	62%	40	100%	

Completed Surveys by Months in Country

L1: What is your age?

	20-29	30-49	50+	Total
AGE3grp	87%	8%	5%	39

L2: What is your gender?

Ē	Female	Male	Total
GENDER	54%	46%	39

Completed surveys by project.

	Count	Column N %
TESL & Education for Community Development	39	100%
Other. Please specify		
Total	39	100%

C2: Which best describes the focus of your primary

assignment/work?

		Percent	Number
C2	English teaching	92%	37
	Teacher training	8%	3
	Business education/advising		
	Urban & regional planning/municipal development		
	Other: Please specify		
	Youth development		
	Water sanitation		
	HIV/AIDS		
	Health extension		
	Forestry/parks		
	Environmental education		
	Other education		
	Math/science teaching		
	Agroforestry		
	Information & communications technology (ICT)		
	NGO development		
	Community development		
	Agriculture/fish/livestock		
	Total	100%	40

C2.TEXT: Which of the following initiatives does

your primary work include? Other (specify)

		PERCENT	NUMBER
C2.TEXT		100%	40
	Total	100%	40

A. Applying to the Peace Corps

This section reports Volunteers' motivations in applying and accepting a Peace Corps assignment.

	Not Important	Somewhat important	Important	NA	Total
Different culture		33%	67%		3
Work experience	33%	33%	33%		3
Help others		67%	33%		3
International experience			100%		3
Language	33%		67%		3
Personal growth		33%	67%		3
U. S. job market	33%	33%	33%		3
Serve my country	33%	67%			3
Travel/adventure	33%		67%		3
Other: Please specify below			33%	67%	3

A1_OTHER: How important were the following factors in accepting a PC

assignment? Other (specify)

-		PERCENT	NUMBER	
A1_OTHER	Open-ended results. Not respons	sive to request		
	Total	100%	40	

		PCV Responses	% Involved in Initiative	Total PCVs Responding
What prompted you to apply to PC	Personal interest in the Peace Corps	2	67%	
	Returned Peace Corps Volunteer (e.g., someone you met or know personally	1	33%	
	Peace Corps campus or community information session	1	33%	
	Peace Corps website	1	33%	
	Other: Please specify	1	33%	
	Returned Peace Corps Volunteer who spoke to your school or group about the Peace Corps			
	Peace Corps recruiter			
	Article or book about the Peace Corps			
	Radio, TV, or print advertisement			
	Peace Corps material in the mail			
	Total			3

A2. What prompted you to apply to the PC? Mark all that apply.

Percents may total to more than 100% since Volunteers were asked to "Mark all that apply."

A2.OTHER.TEXT: What prompted you to apply to the PC? Other (specify)

		PERCENT	NUMBER	
A2.OTHER.TEXT	Open-ended results. Not respons	ive to request.		
	Total	100%	40	

B. Preparation for the Peace Corps

This section reports on Volunteers' assessment of the materials and information available before their service.

B1: How useful was the information on the PC website in preparing you for the realities of living and working

			40				
						Don't know (did not access	
	Not at all 1	2	3	4	Extremely 5	information)	Total
B1			33%	67%			3

as a Volunteer?

B2: How useful were the PC materials about your country in helping you prepare for your service?

						Don't know (did	
						not access	
	Not at all 1	2	3	4	Extremely 5	information)	Total
B2				67%	33%		3

B3: How useful were the materials you received from the PC about your primary assignment in helping you

prepare for your service?

						Don't know (did	
						not access	
	Not at all 1	2	3	4	Extremely 5	information)	Total
В3			67%		33%		3

B4: How useful were the materials you received from the PC regarding the need for flexibility in adapting to

your work?

						Don't know (did not access	
	Not at all 1	2	3	4	Extremely 5	information)	Total
B4				33%	67%		3

B7: How prepared do you feel to meet the challenges of PC service?

	Not at all 1	2	3	4	Exceptionally 5	Total
B7				67%	33%	3

C. Your Peace Corps Assignment

This section reports Volunteers' primary assignment work and secondary activities. The term "primary assignment" refers to the Volunteers' assignment which is part of an overall project plan designed by your host country partners and in-country Peace Corps staff.

		apply.		
			% Involved in	Total PCVs
		PCV Responses	Initiative	Responding
\$C3PrmAct	English teaching	40	100%	
	Working with youth	29	72%	
	Literacy	21	52%	
	Girls' education	17	42%	
	Sports/fitness	14	35%	
	Library development	13	32%	
	Arts	9	22%	
	World Wise Schools/ Correspondence Match	8	20%	
	Nutrition education	7	18%	
	Environment work	6	15%	
	HIV/AIDS	4	10%	
	Information and communications technology (ICT)	4	10%	
	Mobilize host country nationals (HCNs) to volunteer	2	5%	
	WID/GAD	2	5%	
	Biodiversity conservation	1	2%	
	Rural development	1	2%	
	Working with NGO(s)	1	2%	
	Other: Please specify	1	2%	
	Business advertising			
	Child survival			

C3: Which of the following activities does your primary assignment/work include? Mark all that

6		•	
	Community food security		
	(production/marketing)		
	Household food security		
	Income generation		
	Microenterprise development		
	Natural resources management		
	Urban development/municipal		
	development		
	Water and sanitation		
	Working with special groups		
	(e.g., disabled, elderly, ethnic		
	minorities, orphans)		
	Total		40

Percents may total to more than 100% since Volunteers were asked to "Mark all that apply."

C3: Which of the following activities does your primary assignment/work include? Other

	(specify)			
		Column N %	Count	Row N %
C3.OTHER.TEXT	Open-ended results. Not respo	nsive to request.		
	Total		40	100%

C4: Hours Spent on Primary Assignment During Average Work Week

	None	1-10 hrs	11-20 hrs	21-30 hrs	31-40 hrs	More than 40 hrs	Total
C4Hrs6grp			10%	49%	26%	15%	39

C4: How many hours do you spend on your primary assignment during an average work

week?

ĺ		All Volunteers	Average	Lowest reported	Highest reported	Did not answer
	C4	40	32.8	15	60	1

			% Involved in	Total PCVs
	-	PCV Responses	Initiative	Responding
\$C5SecAct	Working with youth	25	68%	
	Sports/fitness	19	51%	
	Library development	16	43%	
	Girls' education	14	38%	
	English teaching	12	32%	
	Environment work	12	32%	
	Arts	10	27%	
	Literacy	10	27%	
	Mobilize host country nationals (HCNs) to volunteer	9	24%	
	Nutrition education	9	24%	
	WID/GAD	9	24%	
	Working with NGO(s)	9	24%	
	HIV/AIDS	8	22%	
	Biodiversity conservation	5	14%	
	Income generation	5	14%	
	Rural development	5	14%	
	World Wise Schools/ Correspondence Match	5	14%	
	Other: Please specify	5	14%	
	Information and communications technology (ICT)	4	11%	
	Urban development/municipal development	4	11%	
	Household food security	2	5%	
	Microenterprise development	2	5%	
	Natural resources management	2	5%	

C5: Which of the following do your secondary activities (other than your primary assignment work) include? Mark all that apply.

Working with special groups (e.g., disabled, elderly, ethnic minorities, orphans)	2	5%	
Child survival	1	3%	
Community food security (production/marketing)	1	3%	
Business advertising			
Water and sanitation			
Total			37

Percents may total to more than 100% since Volunteers were asked to "Mark all that apply."

-		Column N %	Count	Row N %
C5.OTHER.TEXT	Open-ended results. Not respons	sive to request.		
	Total		40	100%

C5: Which of the following do your secondary activities include? Other (specify)

C5: No Secondary Activities

	_	Percent	Number
C5.NONE	No	92%	37
	Yes	8%	3
	Total	100%	40

C6: Hours Spent on Secondary Activities During Average Work Week

	None	1-10 hrs	11-20 hrs	21-30 hrs	31-40 hrs	More than 40 hrs	Total
C6Hrs6grp		56%	28%	8%	8%		36

C6. How many hours do you spend on secondary activities during an average work week?

	All Volunteers	Average	Lowest reported	Highest reported	Did not answer
C6	40	13.9	3	40	4

C7: How personally satisfying is your --?

	Not at all 1	2	3	4	Exceptionally 5	Total
Primary assignment		10%	30%	35%	25%	40
Secondary project/activities	5%		23%	46%	26%	39

D. Training for Peace Corps Assignment

This section reports Volunteers' assessments of the effectiveness of their Pre-Service Training and In-Service Training at post. In-Service Training (IST) includes: Reconnect; Technical IST; Mid-Service and Close of Service conferences; project management/leadership conferences; and other post-sponsored training sessions.

	Not effective	Poor	Adequate	Effective	Very Effective	NA/No training	Total
Manage cultural differences		7%	13%	60%	20%		15
Deal with adjustment issues		7%	20%	60%	13%		15
Work with							
counterparts/community		20%	53%	20%		7%	15
partners							
Use language needed in		20%	20%	27%	33%		15
work and social interactions		2070	2070	2170	5570		15
Perform technical aspects of	7%	27%	20%	47%			15
your work	770	2170	2070	-1770			15
Work on your project goals		13%	53%	20%	13%		15
and objectives		1070	5570	2070	1070		10
Conduct a participatory							
community needs	7%	7%	40%	40%	7%		15
assessment (e.g., PACA)							
Monitor your project goals	7%	7%	40%	33%	7%	7%	15
and outcomes	770	170	4070	00 /0	170	170	10
Maintain your physical health		13%	33%	40%	13%		15
Maintain your			53%	33%	7%	7%	15
mental/emotional health			53%	33%	7 %	7 %	15
Maintain your personal safety		70/		400/	E00/		45
and security		7%		40%	53%		15

D1: (PCVs at post 18 months or less) How effective was your Pre-Service Training (PST) in preparing you to	D1: (PCVs at post 18 mor	nths or less) How effective w	as your Pre-Service Traini	ing (PST) in preparing you to
--	--------------------------	-------------------------------	----------------------------	-------------------------------

	Not effective	Poor	Adequate	Effective	Very Effective	NA/No training	Total
Manage cultural differences	2%	2%	35%	40%	18%	2%	40
Deal with adjustment issues	2%	2%	32%	42%	18%	2%	40
Build and strengthen working relationships with counterparts/community partners	8%	8%	45%	25%	12%	2%	40
Use language needed in work and social interactions	5%	20%	50%	12%	8%	5%	40
Perform technical aspects of your work	5%	15%	42%	18%	18%	2%	40
Work on your project goals and objectives	5%	5%	28%	48%	12%	2%	40
Conduct a participatory community needs assessment (e.g.,PACA)	5%	15%	44%	23%	8%	5%	39
Monitor project goals and outcomes	2%	10%	35%	30%	20%	2%	40
Maintain your physical health	2%	8%	38%	20%	25%	8%	40
Maintain your mental/emotional health	2%	8%	30%	25%	28%	8%	40
Maintain your personal safety and security	2%		25%	30%	35%	8%	40

D5: How effective was your In-Service Training (IST) in preparing you to--

D8: Did you have this skill before joining the Peace Cor	os?

	No/ No answer	Yes	Total
Skills specific to my assignment	14	25	39
Assessing community needs	26	13	39
Organizing/implementing community activities	17	22	39
Building capacity of local organizations	31	8	39
Monitoring, reporting, and evaluating my work	8	30	38
Designing and implementing training sessions	26	12	38

D8: Is the skill needed for your Peace Corps work?

	No/ No answer	Yes	Total
Skills specific to my assignment	1	37	38
Assessing community needs	3	35	38
Organizing/implementing community activities	5	31	36
Building capacity of local organizations	14	25	39
Monitoring, reporting, and evaluating my work	1	37	38
Designing and implementing training sessions	19	19	38

D8: Have you had adequate Peace Corps training to acquire the skill?

	No/ No answer	Yes	Total
Skills specific to my assignment	12	19	31
Assessing community needs	7	30	37
Organizing/implementing community activities	6	25	31
Building capacity of local organizations	19	12	31
Monitoring, reporting, and evaluating my work	2	35	37
Designing and implementing training sessions	18	13	31

E. Volunteer Assignment Goals and Impact

This section reports Volunteers' self-assessments of their impact on the individuals and organizations in the communities in which they serve. At the end of this section, Volunteers' third goal activities, participation in Coverdell World Wise School/Correspondence Match (CWWS/CM) and use of Peace Corps resources to support their work are reported in questions.

	Not at all 1	2	3	4	Exceptionally 5	NA	Total
Meets the objectives of the project plan		5%	10%	62%	22%		40
Builds local capacity for sustainability	10%	15%	45%	22%	8%		40
Involves local people in planning and implementing activities	8%	20%	30%	40%	2%		40
Complements other local development activities	5%	18%	38%	28%	10%	2%	40
Transfers skills to host country individuals and organizations	8%	18%	42%	22%	10%		40
Mobilizes host country nationals (HCNs) to volunteer	13%	33%	36%	15%		3%	39
Helps promote a better understanding of Americans on the part of the peoples served (goal 2)			25%	48%	28%		40
Helps promote a better understanding of other peoples on the part of Americans (goal 3)		2%	22%	42%	32%		40

E1: To what extent does your Volunteer work assignment address the following?

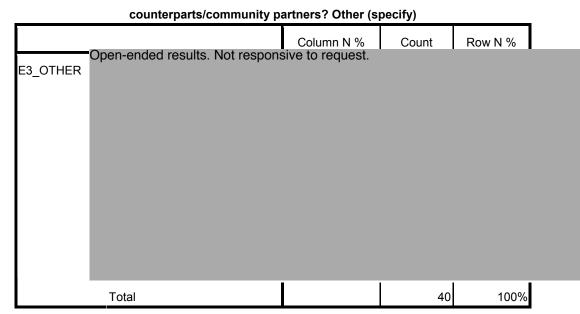
	Not at all 1	2	3	4	Exceptionally 5	NA	Total
Need the assistance that you provided		16%	20%	28%	36%		25
Want the assistance that you provided	4%	8%	16%	20%	52%		25

E2: To what extent does your host community--?

E3: How much impact does your assignment have on the capacities of your host counterparts/community partners?

	None 1	2	3	4	Exceptional 5	NA	Total
Ability to access information (e.g., library, Internet, etc.)	15%	18%	32%	28%	5%	2%	40
Leadership skills	8%	8%	45%	32%	5%	2%	40
Planning and management		8%	42%	40%	8%	2%	40
Problem solving/critical thinking	2%	12%	35%	40%	8%	2%	40
Self-esteem	2%	15%	40%	30%	10%	2%	40
Technical skills	5%	2%	45%	42%	2%	2%	40
Use of local resources	5%	18%	38%	28%	10%	2%	40
Use of external resources (e.g., grants, international NGOs)	10%	23%	23%	31%	8%	5%	39
Better understanding of Americans			20%	35%	42%	2%	40
Other: Please specify below	9%			9%		82%	11

E3: How much impact does your assignment have on the capacities of your host



E4: How much impact does your assignment have on the capacities of your host individuals with whom you work?

	None 1	2	3	4	Exceptional 5	NA	Total
Ability to access information (e.g., library, Internet, etc.)	15%	20%	28%	30%	8%		40
Leadership skills		10%	30%	48%	12%		40
Planning and management	2%	15%	42%	35%	5%		40
Problem solving/critical thinking	2%	5%	22%	52%	18%		40
Self-esteem		12%	15%	48%	22%	2%	40
Technical skills	5%	20%	35%	32%	8%		40
Use of local resources	2%	20%	52%	20%	5%		40
Use of external resources (e.g., grants, international NGOs)	8%	30%	32%	18%	5%	8%	40
Better understanding of Americans		2%	15%	35%	48%		40
Other: Please specify below						100%	10

E4: How much impact does your assignment have on the capacities

	Column N %	Count	Row N %
E4_OTHER	100%	40	
Total		40	100%

E5: To what extent does your assignment enhance the capacities of organizations with whom you work?

	None 1	2	3	4	Exceptional 5	NA	Total
Identifying and prioritizing organizational needs	8%	15%	40%	30%	8%		40
Leadership	10%	18%	32%	38%	2%		40
Management	10%	18%	40%	28%	5%		40
Monitoring and evaluation	10%	25%	38%	20%	5%	2%	40
Planning and implementing organizational activities	8%	3%	44%	41%	5%		39
Teamwork/participatory decision-making	8%	5%	35%	40%	10%	2%	40
Use of local resources	10%	20%	40%	22%	8%		40
Ability to mobilize, manage, and sustain local volunteers	10%	22%	40%	22%	5%		40
Other: Please specify below						100%	7

E5: To what extent does your assignment enhance the capacities of

organizations with whom you work? Other (specify)

	Column N %	Count	Row N %
E5_OTHER	100%	40	
Total		40	100%

	Not at all 1	2	3	4	Exceptionally 5	NA	Total	
Your counterpart/community partner	12%	15%	35%	28%	8%	2%	40	
Another institution/organization	12%	15%	28%	28%	8%	10%	40	
Members of your host community	2%	10%	40%	40%	8%		40	
Other: Please specify below	9%			18%	9%	64%	11	

E6: How effective have you been in transferring knowledge and skills to help the following personsor groups build their capacities?

E7: To what extent have HC individuals gained a better understanding of Americans? Includes "Too early to tell."

	Not at all	Minimally	Moderately	Considerably	Exceptionally	Too early to tell	Total
E7	0%	0%	28%	52%	18%	2%	40

E7: To what extent have HC individuals gained a better understanding of Americans? Excludes

"Too early to tell."

	Not at all	Minimally	Moderately	Considerably	Exceptionally	Total
E7			28%	54%	18%	39

		PCV Responses	% Doing This	Total PCVs Responding
\$E9Goal3Acts	Electronic updates	32	80%	
	Hard copy/paper update	28	70%	
	Pen pal program/letter exchange	19	48%	
	Hosting American visitors	18	45%	
	Personal website or blog	16	40%	
	Enrollment in the CWWS/CMS program	10	25%	
	While on home leave, spoke at a school or community group	7	18%	
	Podcasted/created a slide show or video posted online	4	10%	
	Other please specify	4	10%	
	Peace Corps Week activities	1	2%	
	Total			40

E9. In which of the following third goal activities have you participated during your PC service?

E9: When asked about third goal activities, Volunteer answered "No

involvement in third goal activities."

	Have done third goal activities	No third goal activities	Total
Peace Corps' third goal is to "help promote a better understanding of other peoples on the part of Americans." In which of the following third goal activities, including your contact with family and friends, have you participated during your Peace Corps	100%		40

	I have not participated in CWWS/CM.	I have participated in CWWS/CM & would recommend it	I have participated in CWWS/CM and would NOT recommend it	Total
E10	72%	23%	5%	39

E10: Would you recommend participation in the CWWS CMS to other Volunteers?

E11: To what extent have Americans gained a better understanding of HCNs? Includes "Too early to tell."

	Not at all	Minimally	Moderately	Considerably	Exceptionally	Too early to tell	Total
E11	3%	3%	23%	41%	28%	3%	39

E11: To what extent have Americans gained a better understanding of HCNs? Excludes "Too early

			to tell	."		
	Not at all	Minimally	Moderately	Considerably	Exceptionally	Total
E11	3%	3%	24%	42%	29%	3

38

	Yes
Coverdell World Wise Schools staff (Useful)	4
Contact with other Peace Corps staff in Washington, D.C. (Useful)	2
Information at staging (Useful)	12
Information from your post sent to you before departure (Useful)	23
Internet (Useful)	31
Invitation kits (Useful)	23
Material in staging packet (Useful)	18
Peace Corps staff at post (e.g., World Wise School contact) (Useful)	10
Recruiting (Useful)	7
Resources available from Coverdell World Wise Schools (Useful)	3
Resources available on Peace Corps website (e.g., third goal section) (Useful)	8
Training on third goal (Useful)	9
Other: Please specify below (Useful)	1

E12: Which of the following resources have been useful to you in your third goal activities?

E12: Which of the following resources would/will be helpful to you in your third goal activities?

	Yes
Coverdell World Wise Schools staff (Would be helpful)	17
Contact with other Peace Corps staff in Washington, D.C. (Would be helpful)	11
Information at staging (Would be helpful)	6
Information from your post sent to you before departure (Would be helpful)	6
Internet (Would be helpful)	7
Invitation kits (Would be helpful)	2
Material in staging packet (Would be helpful)	2
Peace Corps staff at post (e.g., World Wise School contact) (Would be helpful)	10
Recruiting (Would be helpful)	8
Resources available from Coverdell World Wise Schools(Would be helpful)	14
Resources available on Peace Corps website (e.g., third goal section) (Would be helpful)	14
Training on third goal (Would be helpful)	13
Other: Please specify below (Would/will be helpful)	1

E12: Other useful/helpful resources? Other (specify)								
	Open anded results. Not respo	Column N %	Count	Row N %				
E12_OTHER	Open-ended results. Not respon	nsive to request.						
	Total		40	100%				

E13: Do you know about the Peace Corps Partnership Program (PCPP)?

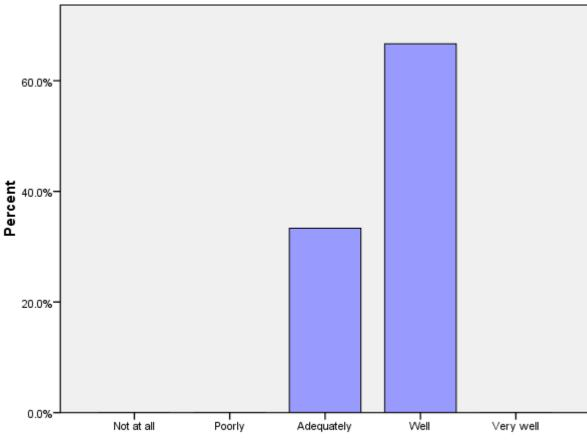
	No	Yes, but I haven't used it.	Yes, I have used it.	Total	
E13	35%	58%	8%	40	

F. Peace Corps Support

This section reports Volunteers' assessments of in-country Peace Corps.

	Not at all	Poorly	Adequately	Well	Very well	Total
F1			33%	67%		3





F1: When you arrived at your community, how prepared for your arrival were the host people with whom you work?

F2: How satisfied are you with the health care	you received from your PCMO(s)?
--	---------------------------------

	Not at all	Minimally	Adequately	Considerably	Exceptionally	Not Used	Total
F2	2%	18%	35%	28%	18%		40

	Not at all 1	2	3	4	Completely 5	NA	Total
Administrative/logistical	2%	5%	25%	40%	25%	2%	40
Cross-cultural		15%	10%	48%	25%	2%	40
Emotional	3%	3%	26%	36%	26%	8%	39
Feedback on my work reports	2%	12%	20%	40%	20%	5%	40
Job assignment		10%	10%	45%	35%		40
Language learning	5%	25%	25%	22%	20%	2%	40
Medical	5%	15%	30%	30%	18%	2%	40
Safety and security		5%	8%	30%	55%	2%	40
Site selection/preparation	5%	5%	22%	35%	30%	2%	40
Technical skills	5%	15%	40%	22%	12%	5%	40

F3: How satisfied are you with the following support provided by in-country PC staff?

F4: How satisfied are you with the PC time and resources allocated to mental health/adjustment

		-
iss	ues	s?

	Not at all satisfied 1	2	3	4	Completely satisfied 5	Total
F4	2%	10%	22%	35%	30%	40

F5: What level of PC support have you received to help cope with stress from issues such as HIV/AIDS, food insecurity, etc. in your community? (Including PCVs w/no need for support)

	No support	Minimal support	Adequate support	Considerable support	Exceptional support	NA / I have no need for support	Total
F5	5%	8%	18%	12%	12%	45%	40

F5: What level of PC support have you received to help cope with stress from issues such as HIV/AIDS, food insecurity, etc. in your community? (Excluding PCVs w/no need for support)

	No support	Minimal support	Adequate support	Considerable support	Exceptional support	Total
F5	9%	14%	32%	23%	23%	22

F6: How would you rate your interaction with the Country Director in

	-			
	Not adequate	Adequate	Total	
Responsiveness to my issues	5%	95%	39	
Informative content	3%	97%	38	
My comfort level discussing issues	10%	90%	39	
Adequacy of visits	15%	85%	39	

terms of the following?

F6: How would you rate your interaction with the PTO/SRPTC in terms of

the following?				
	Not adequate	Adequate	Total	
Responsiveness to my issues	13%	87%	39	
Informative content	11%	89%	38	
My comfort level discussing issues	18%	82%	39	
Adequacy of visits	5%	95%	39	

F6: How would you rate your interaction with the APCD/Program Manager

in terms of the following?				
	Not adequate	Adequate	Total	
Responsiveness to my issues	8%	92%	36	
Informative content	11%	89%	35	
My comfort level discussing issues	8%	92%	36	
Adequacy of visits	14%	86%	37	

2009 Annual Volunteer Survey: Micronesia FSM For internal use only; do not distribute without Peace Corps authorization.

F6: How would you rate your interaction with the PCMO in terms of the

following?				
	Not adequate	Adequate	Total	
Responsiveness to my issues	10%	90%	39	
Informative content	13%	87%	38	
My comfort level discussing issues	10%	90%	39	
Adequacy of visits	26%	74%	38	

F6: How would you rate your interaction with the Safety and Security

	-				
	Not adequate	Adequate	Total		
Responsiveness to my issues	5%	95%	38		
Informative content	3%	97%	38		
My comfort level discussing issues	5%	95%	38		
Adequacy of visits	8%	92%	37		

Coordinator in terms of the following?

F6: How would you rate your interaction with the Training Manager in

	Not adequate	Adequate	Total		
Responsiveness to my issues	10%	90%	39		
Informative content	15%	85%	39		
My comfort level discussing issues	8%	92%	39		
Adequacy of visits	13%	87%	38		

terms of the following?

F6: How would you rate your interaction with administrative staff in terms

	Not adequate	Adequate	Total		
Responsiveness to my issues	8%	92%	37		
Informative content	0%	100%	37		
My comfort level discussing issues	11%	89%	36		
Adequacy of visits	8%	92%	36		

of the following?

F6: How would you rate your interaction with other post staff (please

	Not adequate	Adequate	Total
Responsiveness to my issues	25%	75%	4
Informative content	0%	100%	5
My comfort level discussing issues	40%	60%	5
Adequacy of visits	20%	80%	5

specify) in terms of the following?

F7: To what extent is your CD aware of Volunteer issues and concerns through interactions with

Volunteers?											
	Not at all	Minimally	Adequately	Considerably	Completely	Total					
F7		21%	21%	54%	5%	39					

F8: What is the most effective way you use to communicate with PC staff?

Most effective	Email/ Internet	32%	13
	In-person visits	28%	11
	Other. Please specify	20%	8
	Telephone at residence or work	8%	3
	Cellphone (voice)	8%	3
	Text messaging	2%	1
	CB radio	2%	1
	Telephone not at residence or work		
	Letters		
	Total	100%	40

F8: What is the second most effective way you use to communicate with PC staff?

Second most effective	Telephone at residence or work	32%	13
	Email/ Internet	20%	8
	In-person visits	12%	5
	Cellphone (voice)	10%	4
	CB radio	10%	4
	Text messaging	5%	2
	Letters	5%	2
	Other. Please specify	2%	1
	Telephone not at residence or work	2%	1
	Total	100%	40

(C11_THREE) Third most	Email/ Internet	23%	9
effective	Text messaging	18%	7
	Cellphone (voice)	15%	6
	Telephone at residence or work	13%	5
	Letters	13%	5
	In-person visits	8%	3
	Telephone not at residence or work	5%	2
	Other. Please specify	3%	1
	CB radio	3%	1
	Total	100%	39

F8: What is the third most effective way you use to communicate with PC staff?

F9: How do you rate the effectiveness of your communication resources for contacting in-country PC staff?

	Very poor	Poor	Adequate	Good	Excellent	Total
F9		8%	22%	38%	32%	40

G. Your Safety and Security

This section reports on how safe and informed about their safety Volunteers feel. Their experiences with reported and unreported crimes are summarized.

	Not at All Safe	Often Safe	Adequately Safe	Usually Safe	Very Safe	Total			
		Offeri Odic	Ould	Obdaily Oale	veryoure	Total			
Where you live		5%	5%	26%	64%	39			
Where you work			3%	13%	85%	39			
When you travel in-country			18%	26%	56%	39			
City where main Peace Corps	3%		11%	34%	53%	38			
office is located	070		1170	0470	50%	00			

G1: How	safe do	you feel?
---------	---------	-----------

G2: Please indicate the number of times you experienced the following types of discrimination/harassment.

	Never	Once	2-5 times	6-10 times	11-25 times	26+ times	Total
Age	96.6%		3.4%				29
Anti-American	75.9%	6.9%	10.3%	6.9%			29
Disability	100.0%						29
Gender	85.2%		3.7%	3.7%	3.7%	3.7%	27
Racial/color	96.4%		3.6%				28
Religious	93.1%	3.4%		3.4%			29
Sexual (verbal)	70.4%		14.8%	3.7%	7.4%	3.7%	27
Sexual (physical)	92.9%		7.1%				28
Sexual orientation	100.0%						27

	Never	Once	2-5 times	6-10 times	11-25 times	26+ times	Total
Age	100.0%						1
Anti-American	100.0%						7
Gender	80.0%		20.0%				5
Racial/color	100.0%						2
Religious	100.0%						2
Sexual (verbal)	55.6%	33.3%	11.1%				9
Sexual (physical)	33.3%	33.3%	33.3%				3

G2: Please indicate the number of times you reported discrimination/harassment events to PC.

G3: Please indicate the number of times you experienced the following types of crimes.

	Never	Once	2-5 times	6-10 times	11-25 times	26+ times	Total
Burglary	71.4%	14.3%	14.3%				28
Theft	80.0%	3.3%	16.7%				30
Robbery	100.0%						28
Physical assault	79.3%	13.8%	6.9%				29
Aggravated assault	96.6%	3.4%					29
Sexual assault	92.9%	7.1%					28
Rape	100.0%						27

G3: Please indicate the number of times you reported the following crimes to Peace Corps.

	Never	Once	2-5 times	6-10 times	11-25 times	26+ times	Total
Burglary	42.9%	28.6%	28.6%				7
Theft	60.0%	20.0%	20.0%				5
Physical assault		60.0%	40.0%				5
Aggravated assault	100.0%						1
Sexual assault		100.0%					2

		PCV Responses	% Reason Not Rptd	Total PCVs Responding
\$NoRpBurg	I felt it was too minor or common to report	4	100%	
	It might hurt my relationship with the community	2	50%	
	I did not think the PC could help			
	I believed it could result in changing sites			
	Concerns of a possible breach in confidentiality			
	Reporting might result in disciplinary action against me			
	Other			
	Total			4

G4: If you did not report your experience with burglary, please your reason(s) for not reporting.

*Percents may total to more than 100% since Volunteers were asked to "mark all that apply."

		PCV Responses	% Reason Not Rptd	Total PCVs Responding
\$NoRpTheft	I felt it was too minor or	3	75%	Responding
	common to report I did not think the PC could help	2	50%	
	It might hurt my relationship with the community	1	25%	
	Other	1	25%	
	I believed it could result in changing sites			
	Concerns of a possible breach in confidentiality			
	Reporting might result in disciplinary action against me			
	Total			4

G4: If you did not report your experience with theft, please your reason(s) for not reporting.

				-
		PCV Responses	% Reason Not Rptd	Total PCVs Responding
\$NoRpRobb	I did not think the PC could help I believed it could result in changing sites I felt it was too minor or common to report Concerns of a possible breach in confidentiality Reporting might result in disciplinary action against me It might hurt my relationship	•	Rptd	Responding
	with the community Other Total			

G4: If you did not report your experience with robbery, please your reason(s) for not reporting.

G4: If you did not report your experience with physical assault, please your reason(s) for not

reporting.

		PCV Responses	% Reason Not Rptd	Total PCVs Responding
\$NoRpPhAs	Other	2	100%	
	I felt it was too minor or common to report	1	50%	
	Concerns of a possible breach in confidentiality	1	50%	
	I did not think the PC could help			
	I believed it could result in changing sites			
	Reporting might result in disciplinary action against me			
	It might hurt my relationship with the community			
	Total			2

	f	eporting.		
		PCV Responses	% Reason Not Rptd	Total PCVs Responding
\$NoRpAgAs	I did not think the PC could help	1	100%	
	It might hurt my relationship with the community	1	100%	
	Other	1	100%	
	I believed it could result in changing sites			
	I felt it was too minor or common to report			
	Concerns of a possible breach in confidentiality			
	Reporting might result in disciplinary action against me			
	Total			1

G4: If you did not report your experience with aggravated assault, please your reason(s) for not reporting.

		PCV Responses	% Reason Not Rptd	Total PCVs Responding
\$NoRpSxAs	I did not think the PC could help			
	I believed it could result in changing sites			
	I felt it was too minor or common to report			
	Concerns of a possible breach in confidentiality			
	Reporting might result in disciplinary action against me			
	It might hurt my relationship with the community			
	Other			
	Total			

G4: If you did not report your experience with sexual assault, please your reason(s) for not reporting.

		· · · · · · · · · · · · · · · · · · ·		
		PCV Responses	% Reason Not Rptd	Total PCVs Responding
\$NoRpRape	I did not think the PC could help			
	I believed it could result in changing sites			
	I felt it was too minor or common to report			
	Concerns of a possible breach in confidentiality			
	Reporting might result in disciplinary action against me			
	It might hurt my relationship with the community			
	Other			
	Total			

G4: If you did not report your experience with rape, please your reason(s) for not reporting.

H. Volunteers working in HIV/AIDS

This section reports Volunteers' involvement in HIV/AIDS and their perceived effectiveness of their HIV/AIDS related activities.

	· · · · · · · · · · · · · · · · · · ·						
			Involved in				
		HIV/AIDS work is	HIV/AIDS efforts,				
	HIV/AIDS work is	part of my	not	Not involved in			
	my primary	secondary	primary/secondary	any HIV/AIDS			
	assignment.	activities.	work	related activities	Total		
H1		13%	15%	72%	39		

H1: Which of the following best describes your involvement in HIV/AIDS activities?

H2: How well has PC training prepared you to undertake your HIV/AIDS activities?

-	Not at all	Poorly	Adequately	Well	Very well	NA	Total
H2	27%	9%	18%	27%		18%	11

H3: In working with HC individuals or groups, how would you rate the effectiveness of your specific HIV/AIDS activities? (Including the "Don't Know" responses)

	Seldom effective	Sometimes effective	Often effective	Almost always effective	Don't know	Total
H3		36%	55%	9%		11

H3: In working with HC individuals or groups, how would you rate the effectiveness of your

specific HIV/AIDS activities? (Excluding the "Don't Know" responses)

	Seldom effective	Sometimes effective	Often effective	Almost always effective	Total
НЗ		36%	55%	9%	11

I. Your Life in the Peace Corps

This section reports on Volunteers' descriptions of and adjustments to their living conditions, including stress factors and how Volunteers cope with stress.

I1: Have you lived with a host country individual or family?

	country individual or f	individual or family only	community (not during PST).	PST and later in my community.	Total
11				100%	37

I2: How often do you interact with HCNs in community/family social events?

	Daily	Several times a week	Weekly	Several times a month	Monthly	Less than once a month	Total
12	71%	5%	<u> </u>	13%	3%	3%	38

13: How well can you communicate in the language used by most people in your

community?

	Not at all	Poorly	Adequately	Well	Very well	Total
13	3%	32%	39%	18%	8%	38

I4: Do you have the following at your worksite?

	Sometimes or Never more often		Total
Electricity	18%		39
Running water	28%	72%	39

I4: Do you have the following at your residence?

	Sometimes or		
	Never	more often	Total
Electricity	14%	86%	35
Running water	14%	86%	35

I5: How well do your PC experiences match the expectations you had before you became a

Volunteer?

	Not at all	Minimally	Moderately	Considerably	Exceptionally	Total
15		8%	46%	33%	13%	39

I7: To what extent do the following create stress and/or emotional health issues for you?

	Not at all stressful 1	2	3	4	Exceptionally stressful 5	NA	Total
Cultural issues	18%	28%	33%	18%	3%		39
Dealing with violence in country (e.g., civil unrest, domestic violence, corporal punishment)	56%	26%	3%	8%		8%	39
Health/medical problems	18%	31%	21%	23%	5%	3%	39
Issues including family, friends, loved ones in U.S.	21%	26%	33%	8%	10%	3%	39
Isolation/loneliness	31%	28%	18%	13%	10%		39
Local language	13%	33%	31%	15%	5%	3%	39
Primary assignment	13%	13%	36%	23%	15%		39
Romantic relationships in- country	41%	18%	10%	13%		18%	39
Interactions with other Volunteers	41%	23%	23%	10%		3%	39
Interactions with PC Staff	41%	36%	10%	8%	3%	3%	39
Safety and security	51%	33%	13%			3%	39
Other: Please specify below	14%		29%		14%	43%	7

		PCV Responses	% Using This Stress Reducer	Total PCVs Responding
\$I8LessStress	Do sports	31	86%	
	Pursue personal hobbies	31	86%	
	Talk with friends and family in US	30	83%	
	Talk with PCVs outside my community	25	69%	
	Talk with co-workers or friends (not PCVs)	23	64%	
	Get involved in other projects	21	58%	
	Talk with my host family	19	53%	
	Talk with PC in-country staff	18	50%	
	Talk with PCVs in my community	18	50%	
	Leave the community for a time	17	47%	
	Meditate	8	22%	
	Pray	7	19%	
	Do other activity (specify)	7	19%	
	Talk with Office of Special Services staff	1	3%	
	Total			36

I8: Please mark all of the typical ways in which you cope with stress.

*Percents total to more than 100% since Volunteers were asked to "mark all that apply."

Percent Number I8.OTHRS.TEXT Open-ended results. Not responsive to request. Total 100% 40

18: Others I talk with to reduce stress

	I8: Other activities to reduce stress					
		Percent	Number			
I8.OTHRACT.TEXT2	Open-ended results. Not respor	isive to requ	est.			
	Total	100%	40			

I8: When asked about ways of coping with stress, Volunteers who answered "No stress"

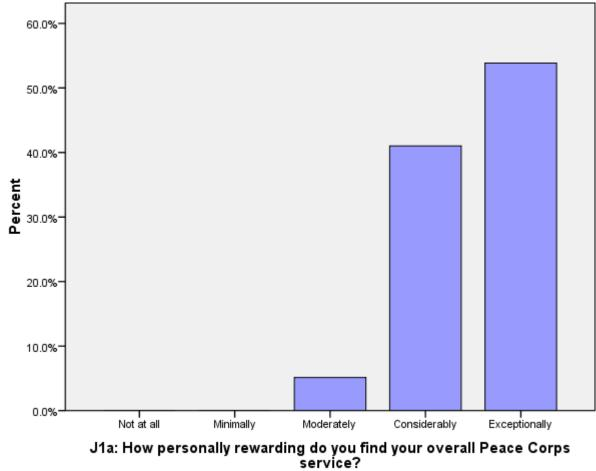
	No	Yes, I have no stress	Total
18.NOSTRESS	92%	8%	40


J. Overall Assessment of Peace Corps Service

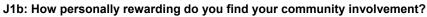
This section reports Volunteers' level of satisfaction with their Peace Corps service and their expectations about completing their service.

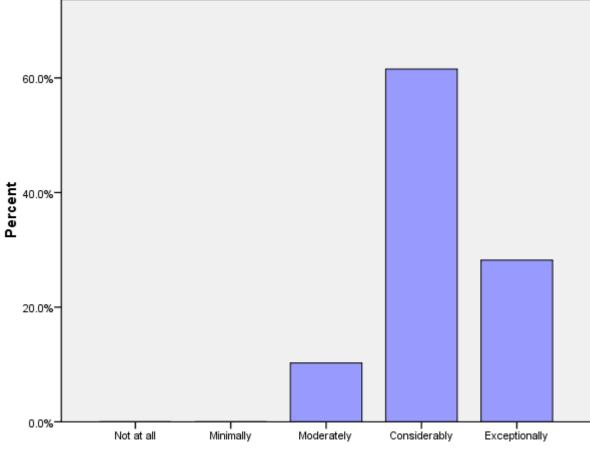
	Not at all	Minimally	Moderately	Considerably	Exceptionally	Total
J1A			5%	41%	54%	39

J1a: How personally rewarding do you find your overall Peace Corps service?






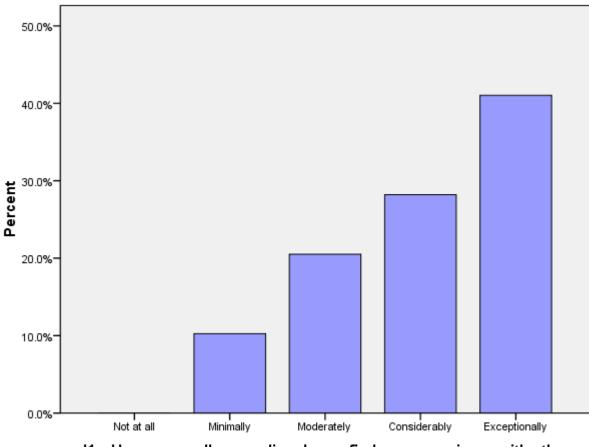




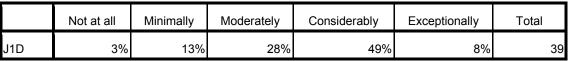
J1b: How personally rewarding do you find your community involvement?




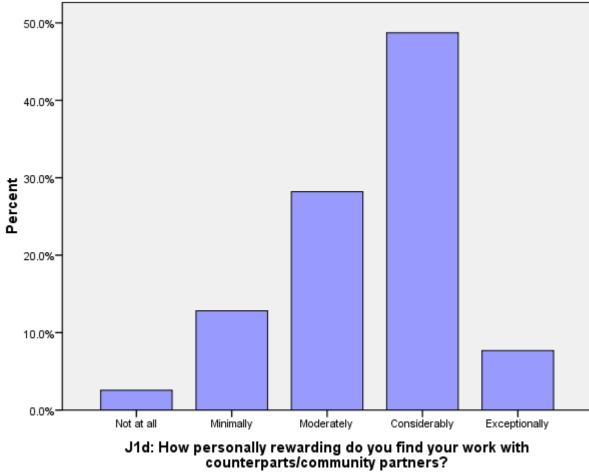




J1c: How personally rewarding do you find your experience with other Volunteers?

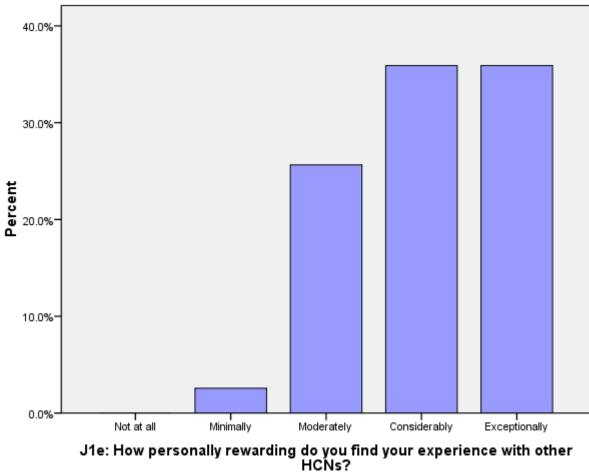


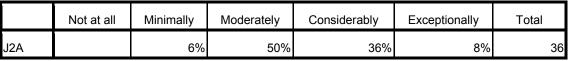




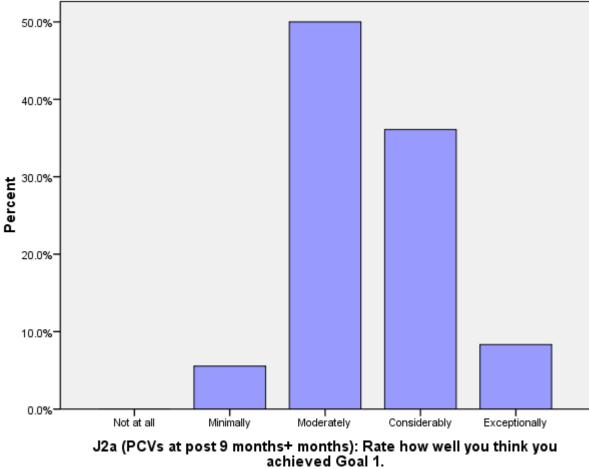


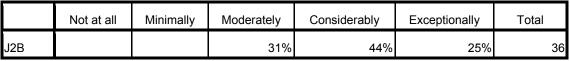




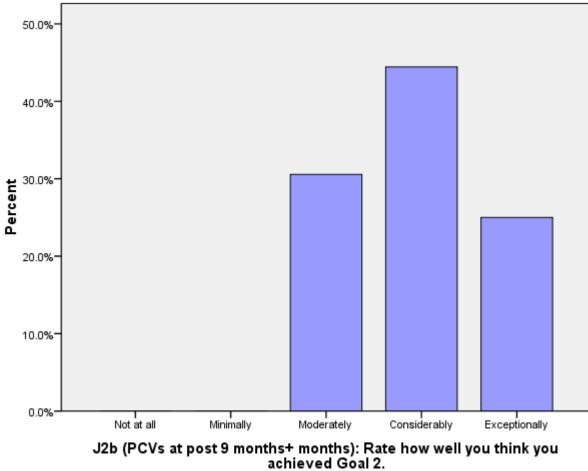


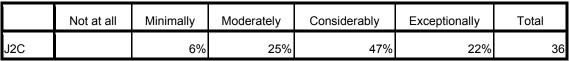
J2a (PCVs at post 9 months+ months): Please rate how well you think you achieved Goal 1.



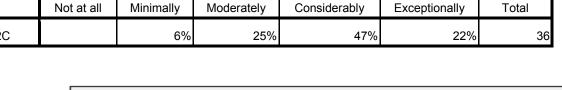


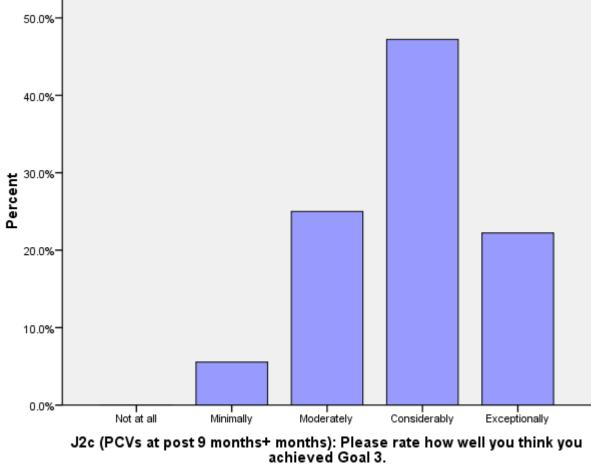






J2c (PCVs at post 9 months+ months): Please rate how well you think you achieved Goal 3.





J3: Today, would	you make the same	decision to i	ioin the F	Peace Corps?

	No	Not likely	Possibly	Probably	Definitely	Total
J3				21%	79%	39

J4: Would you recommend Peace Corps service to others you think are qualified?

	No	Not likely	Possibly	Probably	Definitely	Total
J4			8%	28%	64%	39

J5: Do you intend to complete your Peace Corps service?

	No	Not sure	Yes	Might extend	Total
J5	3%		69%	28%	39

J6: Would your host country benefit most if the Peace Corps program was---?

				Refocused/redesig			
		Discontinued	Reduced	ned	Maintained as is	Expanded	Total
J	6			33%	41%	26%	39

K. Activities After Peace Corps Service

This section reports on Volunteers' plans for after they have completed their Peace Corps Service.

K1: What are your plans after your Peace Corps service? Work in

government.

Government					
In the U.S.	In your host country	In another country	N		
88%	0%		8		

* Percent of cases was used. Percentages will be greater than 100 since

Volunteers were asked to select all that applied.

K1: What are your plans after your Peace Corps service? Work in the

private sector.						
Private Sector						
	In your host					
In the U.S.	country	In another country	Ν			
75%	12%	12%	8			

* Percent of cases was used. Percentages will be greater than 100 since

Volunteers were asked to select all that applied.

K1: What are your plans after your Peace Corps service? Work for an

NGO.

NGO					
In the U.S.	In your host country	In another country	Ν		
86%	0%	43%	7		

* Percent of cases was used. Percentages will be greater than 100 since

Volunteers were asked to select all that applied.

K1: What are your plans after your Peace Corps service? Work for PC Response.

Кезропас.						
	Peace Corps Response					
In the U.S.	In your host country	In another country	Ν			
60%	0%	40%	5			

* Percent of cases was used. Percentages will be greater than 100 since Volunteers were asked to select all that applied.

K1: What are your plans after your Peace Corps service? Continue to participate in volunteer activities.

Volunteer Activities					
	In your host				
In the U.S.	country	In another country	N		
100%	0%	33%	12		

* Percent of cases was used. Percentages will be greater than 100 since

Volunteers were asked to select all that applied.

K1: What are your plans after your Peace Corps service? Graduate school/academic credentialing.

Graduate School					
In the U.S.	In your host country	In another country	Ν		
100%	0%	6%	16		

* Percent of cases was used. Percentages will be greater than 100 since

Volunteers were asked to select all that applied.

K1: What are your plans after your Peace Corps service? Travel.

Travel					
In the U.S.	In your host country	In another country	Ν		
67%	8%	50%	12		

* Percent of cases was used. Percentages will be greater than 100 since

Volunteers were asked to select all that applied.

K1: What are your plans after your Peace Corps service? Other.

Other						
In the U.S.	In your host country	In another country	N			
100%	,					

* Percent of cases was used. Percentages will be greater than 100 since

Volunteers were asked to select all that applied.

K2:How prepared do you feel to share your Peace Corps experience and knowledge of your host

with others in the United States when you return?						
	Not at all	Minimally	Moderately	Considerably	Total	
How prepared do you feel to	0%	4%	28%	68%		
share your Peace Corps						
experience and knowledge of						
your host country with others in					25	
the United States when you						
return?						

country with others in the United States when you return?

K3: How well do you feel Peace Corps has prepared you for life in the U. S. after you return?

	Not at all	Minimally	Moderately	Considerably	Exceptionally	Total
How well do you feel Peace	0%	16%	8%	60%	16%	
Corps has prepared you for life						
in the U.S. after your return?						25

K6: Have your life/career goals changed because of your Peace

Corps service?

	No	Yes	Total
Have your life/career goals	39%	61%	
changed because of your			
Peace Corps service?			23

	-	0 11		
	Not informed	Somewhat informed	Well informed	Ν
Peace Corps Response	29%	38%	33%	24
Peace Corps' Fellows/USA program	12%	36%	52%	25
Noncompetitive eligibility	12%	44%	44%	25
RPCV Career Center in Washington, D.C.	44%	40%	16%	25
Returned Volunteer Services	36%	40%	24%	25

K7: How well informed are you about the following opportunities for returned Volunteers:

K8: How did you first learn about the Fellows/USA program?

Learn about Fellows/USA	PC Website	50%	
program	From a recruiter	21%	
	At COS Conference	21%	
	At PST	17%	
	Word of mouth	12%	L
	University website	8%	L
	Hotline	4%	L
	Mid-service mailing from PC	4%	L
	From staff in the host country's PC office	4%	
	At IST	0%	
	At post's information resource center	0%	
	Other	0%	
	Ν		24

* Percent of cases was used. Percentages will be greater than 100 since Volunteers were asked to select all that applied.

K9: Which of the following resources do you think will be helpful as you exit

Peace	Corps	service?	
-------	-------	----------	--

K9 Resources	Applying to federal government with RPCV noncompetitive eligibility	72%	
	Career Resource Manual	68%	
	RPCV Handbook	64%	
	RPCV career conferences	60%	
	Access to free job bulletins	60%	
	Electronic newsletter with job postings and career advice	56%	
	RPCV job search webinars	52%	
	List of RPCVs willing to talk to me about their careers	36%	
	Connection with RPCVs through a mentoring program	36%	
	Guide to speaking about my PC service to others (third goal)	32%	
	Self-assessment software (SIGI 3)	28%	
	NOT SURE	12%	
	Other	4%	
	Ν		25

* Percent of cases was used. Percentages will be greater than 100 since Volunteers were asked to select all that applied.

K10: Which of the following third goal (helping promote a better understanding of peoples on the part of Americans) activities do you plan to do when you

	return to the U. S.?		
K10 Third Goal	Continue with volunteerism and service learning	79%	
	Speak to school age children about my experience	71%	
	Join a RPCV group	62%	
	Speak to a group of adults about my experience	58%	
	Participate in PC Week	54%	
	Write stories from my PC service on my own	46%	
	Obtain and use PC third goal resources	12%	
	NOT SURE	12%	
	Write stories from my PC service in conjunction with CWWS	4%	
	Other	4%	
	Ν		24

* Percent of cases was used. Percentages will be greater than 100 since Volunteers were asked to select all that applied.