

Peace Corps Volunteer 2009 Annual Volunteer Survey

Namibia October 7, 2009

Office of Strategic Information, Research and Planning

Table of Contents

Introduction to the 2009 Annual Volunteer Survey Report	<u>3</u>
Overview of the Post's 2009 Volunteer Survey Respondents	4
A. Applying to the Peace Corps	6
B. Preparation for the Peace Corps	8
C. Your Peace Corps Assignment	9
D. Training for Peace Corps Assignment	14
E. Volunteer Assignment Goals and Impact	17
F. Peace Corps Support	25
G. Your Safety and Security	31
H. Volunteers Working in HIV/AIDS	40
I. Your Life in the Peace Corps	41
J. Overall Assessment of Peace Corps Service	46
K. Activities After Peace Corps Service	55

Introduction to the 2009 Annual Volunteer Survey Report

This country report contains the tables and charts from the Volunteers in your country who completed the 2009 Annual Volunteer Survey (AVS). The results provide a picture of the activities, experiences and views of Peace Corps Volunteers in 2009. The results show areas where Volunteers' needs are met and identify areas where improvements may be needed. The survey was fielded from May through August 2009.

A core set of questions was asked of all Volunteers. For the first time, Volunteers were also asked a series of questions relevant to their time in country:

- Volunteers in country 8 or less months were asked about applying to and preparing for the Peace Corps.
- Volunteers in country 18 or less months were asked about the effectiveness of their preservice training (PST).
- Volunteers in country 19 or more months were asked about their post-service plans, as well as the Peace Corps' resources for their post-service transition.

Tables and graphs are labeled by survey section and the survey question. The tables show the <u>percent</u> of post respondents that selected each choice and the <u>total number</u> of post respondents that answered the question. The number of responses for each question will vary, depending on:

- whether the question was asked of all Volunteers or only the Volunteers in-country a certain number of months and
- how many of the Volunteers who were "eligible" to answer the question did respond.

Most survey questions asked respondents to select only one from a set of choices. The percentages for the "select one" responses add up to 100 percent. Other questions asked Volunteers to "mark all that apply" in situations, for example, where it is likely that respondents are involved in more than one secondary activity. The percentages of the "mark all that apply" responses will total more than 100 percent; each percentage equals the number of respondents selecting that choice divided by the number of respondents who answered the question.

Posts are encouraged to compare these 2009 results with the 2006 and 2008 survey results to note trends and changes over time. Because questions are revised from one survey to the next, a crosswalk between the 2008 and 2009 questions is posted on the OSIRP intranet page under 2009 AVS Reports "Reference Documents." The earlier 2008 survey global, regional and post reports are also posted on the OSIRP Intranet page.

Volunteers' extensive narrative responses to the 29 open-ended questions on the survey are in the post's 2009 Annual Volunteer Survey Open Ended Reponses report. All Volunteers' narrative responses to key questions will be analyzed for global themes and presented in a later report.

The number of surveys for each post includes surveys submitted online by Volunteers and completed paper surveys sent to the Peace Corps headquarters for hand-entry into the online survey system. The final count may include mostly completed partial surveys added to the final dataset after the survey closed.

Overview of the Post's 2009 Volunteer Survey Respondents

This overview presents basic information about the characteristics of Volunteers who completed the 2009 Annual Volunteer Survey at post.

Completed Surveys by Months in Country

	8 months or less		9 to 18 months		19 months or more		Total	
	Number	Percent	Number	Percent	Number	Percent	Number	Percent
Months3grp	21	28%	8	11%	45	61%	74	100%

L1: What is your age?

	20-29	30-49	50+	Total
AGE3grp	79%	12%	8%	73

L2: What is your gender?

	Female	Male	Total	
GENDER	59%	41%	74	

Completed surveys by project.

	Count	Column N %
CHHAP Project	38	52%
Secondary and Upper Primary Education Project	33	45%
Other. Please specify	2	3%
Total	73	100%

C2: Which best describes the focus of your primary assignment/work?

		Percent	Number
C2	HIV/AIDS	22%	16
	Math/science teaching	22%	16
	English teaching	11%	8
	Health extension	10%	7
	Youth development	7%	5
	Teacher training	5%	4
	Information & communications technology (ICT)	5%	4
	NGO development	5%	4
	Community development	4%	3
	Other: Please specify	3%	2
	Other education	3%	2
	Water sanitation	1%	1
	Agriculture/fish/livestock	1%	1
	Business education/advising		
	Urban & regional planning/municipal development		
	Forestry/parks		
	Environmental education		
	Agroforestry		
	Total	100%	73

C2.TEXT: Which of the following initiatives does your primary work include? Other (specify)

	(1 7/			•
		PERCENT	NUMBER	
C2.TEXT	Open-ended results. Non-responsive to re	quest.		
	Total	100%	74	


A. Applying to the Peace Corps

This section reports Volunteers' motivations in applying and accepting a Peace Corps assignment

A1: How important were the following factors in accepting a PC assignment?

	Not Important	Somewhat important	Important	NA	Total
Different culture	5%	5%	86%	5%	21
Work experience	10%	38%	52%		21
Help others		10%	90%		21
International experience		24%	76%		21
Language	24%	48%	29%		21
Personal growth	5%	24%	71%		21
U. S. job market	67%	19%	10%	5%	21
Serve my country	33%	33%	33%		21
Travel/adventure	5%	29%	67%		21
Other: Please specify below			18%	82%	11

A1_OTHER: How important were the following factors in accepting a PC assignment? Other (specify)



A2. What prompted you to apply to the PC? Mark all that apply.

		PCV Responses	% Involved in Initiative	Total PCVs Responding
What prompted you to apply to PC	Personal interest in the Peace Corps	14	67%	
	Returned Peace Corps Volunteer (e.g., someone you met or know personally	13	62%	
	Peace Corps website	12	57%	
	Peace Corps campus or community information session	7	33%	
	Peace Corps recruiter	6	29%	
	Article or book about the Peace Corps	6	29%	
	Radio, TV, or print advertisement	3	14%	
	Returned Peace Corps Volunteer who spoke to your school or group about the Peace Corps	2	10%	
	Peace Corps material in the mail	2	10%	
	Other: Please specify			
	Total			21

Percents may total to more than 100% since Volunteers were asked to "Mark all that apply."

A2.OTHER.TEXT: What prompted you to apply to the PC? Other (specify)

		PERCENT	NUMBER
A2.OTHER.TEXT		100%	74
	Total	100%	74

B. Preparation for the Peace Corps

This section reports on Volunteers' assessment of the materials and information available before their service.

B1: How useful was the information on the PC website in preparing you for the realities of living and working as a Volunteer?

						Don't know (did not	
	Not at all 1	2	3	4	Extremely 5	access information)	Total
B1	5%	24%	29%	38%	5%		21

B2: How useful were the PC materials about your country in helping you prepare for your service?

						Don't know (did not access	
	Not at all 1	2	3	4	Extremely 5	information)	Total
B2	5%	19%	48%	14%	10%	5%	21

B3: How useful were the materials you received from the PC about your primary assignment in helping you prepare for your service?

_			-	_		-	
						Don't know (did	
						not access	
	Not at all 1	2	3	4	Extremely 5	information)	Total
В3	5%	43%	38%	10%	5%		21

B4: How useful were the materials you received from the PC regarding the need for flexibility in adapting to vour work?

						Don't know (did not access	
	Not at all 1	2	3	4	Extremely 5	information)	Total
B4		10%	20%	50%	10%	10%	20

B7: How prepared do you feel to meet the challenges of PC service?

-	Not at all 1	2	3	4	Exceptionally 5	Total
В7	5%	5%	19%	67%	5%	21

C. Your Peace Corps Assignment

This section reports Volunteers' primary assignment work and secondary activities. The term "primary assignment" refers to the Volunteers' assignment which is part of an overall project plan designed by your host country partners and in-country Peace Corps staff.


C3: Which of the following activities does your primary assignment/work include? Mark all that apply.

		PCV Responses	% Involved in Initiative	Total PCVs Responding
\$C3PrmAct	HIV/AIDS	52	70%	1 5
	Working with youth	39	53%	
	Girls' education	25	34%	
	Income generation	23	31%	
	Nutrition education	22	30%	
	English teaching	20	27%	
	Working with special groups (e.g., disabled, elderly, ethnic minorities, orphans)	19	26%	
	Library development	17	23%	
	Literacy	17	23%	
	Information and communications technology (ICT)	13	18%	
	Working with NGO(s)	13	18%	
	Sports/fitness	12	16%	
	Arts	10	14%	
	Mobilize host country nationals (HCNs) to volunteer	8	11%	
	Community food security (production/marketing)	7	9%	
	Business advertising	6	8%	
	Microenterprise development	6	8%	
	WID/GAD	6	8%	
	Other: Please specify	6	8%	
	Child survival	5	7%	

Household food security	5	7%	
World Wise Schools/ Correspondence Match	5	7%	
Environment work	4	5%	
Rural development	3	4%	1
Water and sanitation	3	4%	
Biodiversity conservation	2	3%	
Natural resources management	1	1%	
Urban development/municipal development	1	1%	
Total			74

Percents may total to more than 100% since Volunteers were asked to "Mark all that apply."

C3: Which of the following activities does your primary assignment/work include? Other (specify)



C4: Hours Spent on Primary Assignment During Average Work Week

	None	1-10 hrs	11-20 hrs	21-30 hrs	31-40 hrs	More than 40 hrs	Total
C4Hrs6grp		10%	14%	15%	42%	18%	71

C4: How many hours do you spend on your primary assignment during an average work week?

	All Volunteers	Average	Lowest reported	Highest reported	Did not answer
C4	74	32.4	1	55	3


C5: Which of the following do your secondary activities (other than your primary assignment work) include? Mark all that apply.

		PCV Responses	% Involved in Initiative	Total PCVs Responding
\$C5SecAct	Working with youth	34	51%	
	HIV/AIDS	33	49%	
	Girls' education	27	40%	
	Library development	20	30%	
	Income generation	17	25%	
	Sports/fitness	16	24%	
	Information and communications technology (ICT)	15	22%	
	Working with special groups (e.g., disabled, elderly, ethnic minorities, orphans)	13	19%	
	Arts	12	18%	
	English teaching	11	16%	
	Literacy	10	15%	
	Working with NGO(s)	10	15%	
	Other: Please specify	10	15%	
	Community food security (production/marketing)	8	12%	
	Environment work	7	10%	
	Nutrition education	7	10%	
	WID/GAD	7	10%	

Rural development	6	9%	
Business advertising	5	7%	
Water and sanitation	5	7%	
Child survival	4	6%	
Natural resources management	4	6%	
Mobilize host country nationals (HCNs) to volunteer	3	4%	
World Wise Schools/ Correspondence Match	3	4%	
Biodiversity conservation	2	3%	
Household food security	2	3%	
Microenterprise development	1	1%	
Urban development/municipal development	1	1%	
Total			67

Percents may total to more than 100% since Volunteers were asked to "Mark all that apply."

C5: Which of the following do your secondary activities include? Other (specify)



C5: No Secondary Activities

		Percent	Number
C5.NONE	No	91%	67
	Yes, I have no secondary activities	9%	7
	Total	100%	74

C6: Hours Spent on Secondary Activities During Average Work Week

	None	1-10 hrs	11-20 hrs	21-30 hrs	31-40 hrs	More than 40 hrs	Total
C6Hrs6grp		67%	23%	5%	5%		64

C6. How many hours do you spend on secondary activities during an average work week?

	All Volunteers	Average	Lowest reported	Highest reported	Did not answer
C6	74	11.6	1	40	10

C7: How personally satisfying is your --?

	Not at all 1	2	3	4	Exceptionally 5	Total
Primary assignment	5%	15%	27%	36%	16%	74
Secondary project/activities	3%	4%	26%	43%	24%	68

D. Training for Peace Corps Assignment

This section reports Volunteers' assessments of the effectiveness of their Pre-Service Training and In-Service Training at post. In-Service Training (IST) includes: Reconnect; Technical IST; Mid-Service and Close of Service conferences; project management/leadership conferences; and other post-sponsored training sessions

D1: (PCVs at post 18 months or less) How effective was your Pre-Service Training (PST) in preparing you to--

	Not effective	Poor	Adequate	Effective	Very Effective	NA/No training	Total
Manage cultural differences		7%	25%	36%	32%		28
Deal with adjustment issues		14%	32%	32%	21%		28
Work with							
counterparts/community	4%	18%	50%	18%	11%		28
partners							
Use language needed in	4%	21%	32%	29%	14%		28
work and social interactions		2170	0270	2070	1170		20
Perform technical aspects of	4%	18%	32%	39%	7%		28
your work	170	1070	0270	0070	7,0		20
Work on your project goals		21%	46%	25%	7%		28
and objectives		2170	4070	2070	7 70		20
Conduct a participatory							
community needs		21%	57%	11%	11%		28
assessment (e.g., PACA)							
Monitor your project goals	4%	25%	50%	18%	4%		28
and outcomes		2070	3370	1070	1,0		20
Maintain your physical health	4%	7%	29%	25%	36%		28
Maintain your	4%	7%	21%	43%	25%		28
mental/emotional health	470	1 70	Z 1 70	4370	2570		20
Maintain your personal safety		4%	22%	37%	37%		27
and security		4%	22%	31%	31%		21

D5: How effective was your In-Service Training (IST) in preparing you to-

	Not effective	Poor	Adequate	Effective	Very Effective	NA/No training	Total
Manage cultural differences	3%	7%	34%	31%	17%	7%	58
Deal with adjustment issues	2%	2%	43%	40%	9%	5%	58
Build and strengthen working relationships with counterparts/community partners		14%	44%	32%	4%	7%	57
Use language needed in work and social interactions	4%	26%	44%	18%	5%	4%	57
Perform technical aspects of your work	5%	18%	30%	30%	12%	5%	57
Work on your project goals and objectives	2%	14%	34%	33%	14%	3%	58
Conduct a participatory community needs assessment (e.g.,PACA)	5%	21%	41%	10%	9%	14%	58
Monitor project goals and outcomes	2%	17%	45%	22%	9%	5%	58
Maintain your physical health	3%	3%	31%	33%	22%	7%	58
Maintain your mental/emotional health		9%	28%	38%	22%	3%	58
Maintain your personal safety and security	2%		29%	47%	19%	3%	58

D8: Did you have this skill before joining the Peace Corps?

	, ,		
	No/ No answer	Yes	Total
Skills specific to my assignment	28	44	72
Assessing community needs	49	24	73
Organizing/implementing community activities	35	37	72
Building capacity of local organizations	52	19	71
Monitoring, reporting, and evaluating my work	19	54	73
Designing and implementing training sessions	39	34	73

D8: Is the skill needed for your Peace Corps work?

	No/ No answer	Yes	Total
Skills specific to my assignment	3	53	56
Assessing community needs	8	62	70
Organizing/implementing community activities	11	59	70
Building capacity of local organizations	19	52	71
Monitoring, reporting, and evaluating my work	4	67	71
Designing and implementing training sessions	23	49	72

D8: Have you had adequate Peace Corps training to acquire the skill?

	No/ No answer	Yes	Total
Skills specific to my assignment	16	32	48
Assessing community needs	17	38	55
Organizing/implementing community activities	25	25	50
Building capacity of local organizations	25	26	51
Monitoring, reporting, and evaluating my work	24	32	56
Designing and implementing training sessions	18	32	50

E. Volunteer Assignment Goals and Impact

This section reports Volunteers' self-assessments of their impact on the individuals and organizations in the communities in which they serve. At the end of this section, Volunteers' third goal activities, participation in Coverdell World Wise School/Correspondence Match (CWWS/CM) and use of Peace Corps resources to support their work are reported in questions.

E1: To what extent does your Volunteer work assignment address the following?

	Not at all 1	2	3	4	Exceptionally 5	NA	Total
Meets the objectives of the project plan	3%	7%	28%	42%	15%	5%	74
Builds local capacity for sustainability	4%	21%	34%	33%	5%	3%	73
Involves local people in planning and implementing activities	3%	14%	32%	27%	19%	5%	73
Complements other local development activities	7%	16%	28%	28%	9%	11%	74
Transfers skills to host country individuals and organizations	4%	14%	23%	42%	16%	1%	74
Mobilizes host country nationals (HCNs) to volunteer	12%	28%	23%	20%	7%	9%	74
Helps promote a better understanding of Americans on the part of the peoples served (goal 2)	3%	7%	24%	41%	26%		74
Helps promote a better understanding of other peoples on the part of Americans (goal 3)	3%	11%	16%	51%	19%		73

E2: To what extent does your host community--?

					,		
	Not at all 1	2	3	4	Exceptionally 5	NA	Total
Need the assistance that you provided	5%	9%	30%	34%	23%		44
Want the assistance that you provided	2%	9%	11%	40%	38%		45

E3: How much impact does your assignment have on the capacities of your host counterparts/community partners?

	None 1	2	3	4	Exceptional 5	NA	Total
Ability to access information (e.g., library, Internet, etc.)	14%	9%	23%	40%	13%	1%	70
Leadership skills	7%	17%	37%	31%	6%	3%	71
Planning and management	4%	15%	39%	30%	10%	1%	71
Problem solving/critical thinking	4%	17%	31%	34%	13%	1%	71
Self-esteem	10%	17%	31%	30%	11%	1%	71
Technical skills	6%	17%	23%	34%	19%	1%	70
Use of local resources	8%	18%	31%	31%	8%	3%	71
Use of external resources (e.g., grants, international NGOs)	13%	25%	31%	23%	6%	3%	71
Better understanding of Americans	1%	10%	17%	51%	21%		71
Other: Please specify below	6%		6%		6%	82%	17

E3: How much impact does your assignment have on the capacities of your host counterparts/community partners? Other (specify)

		Column N %	Count	Row N %	
E3_OTHER	Open-ended results. Non-responsiv	re to request.			
	Total		74	100%	

E4: How much impact does your assignment have on the capacities of your host individuals with whom you work?

	None 1	2	3	4	Exceptional 5	NA	Total
Ability to access information (e.g., library, Internet, etc.)	17%	11%	11%	39%	19%	3%	70
Leadership skills	4%	6%	29%	41%	16%	4%	70
Planning and management	9%	17%	37%	27%	7%	3%	70
Problem solving/critical thinking	1%	13%	29%	36%	17%	3%	69
Self-esteem	1%	6%	20%	43%	27%	3%	70
Technical skills	7%	10%	24%	39%	17%	3%	70
Use of local resources	10%	20%	28%	30%	6%	6%	69
Use of external resources (e.g., grants, international NGOs)	23%	20%	23%	24%	6%	4%	70
Better understanding of Americans	1%	6%	16%	38%	37%	1%	68
Other: Please specify below			11%		11%	78%	18


E4: How much impact does your assignment have on the capacities of your host individuals with whom you work? Other (specify)

					_
	-	Column N %	Count	Row N %	
	Open-ended results. Not res	sponsive to reque	est.		
E4_OTHER					
	Total		74	100%	

E5: To what extent does your assignment enhance the capacities of organizations with whom you work?

	None 1	2	3	4	Exceptional 5	NA	Total
Identifying and prioritizing organizational needs	10%	25%	25%	29%	7%	4%	72
Leadership	11%	24%	25%	25%	10%	6%	72
Management	12%	26%	31%	15%	10%	6%	72
Monitoring and evaluation	15%	26%	28%	21%	6%	4%	72
Planning and implementing organizational activities	10%	18%	21%	38%	8%	4%	71
Teamwork/participatory decision-making	11%	22%	19%	32%	11%	4%	72
Use of local resources	10%	26%	19%	32%	6%	7%	72
Ability to mobilize, manage, and sustain local volunteers	15%	24%	24%	18%	11%	8%	72
Other: Please specify below	6%		12%			82%	17

E5: To what extent does your assignment enhance the capacities of organizations with whom you work? Other (specify)



E6: How effective have you been in transferring knowledge and skills to help the following persons or groups build their capacities?

	Not at all 1	2	3	4	Exceptionally 5	NA	Total
Your counterpart/community partner	6%	12%	31%	35%	14%	3%	72
Another institution/organization	17%	15%	28%	22%	6%	12%	72
Members of your host community	3%	17%	28%	38%	14%		71
Other: Please specify below	6%		6%	6%	12%	69%	16

E7: To what extent have HC individuals gained a better understanding of Americans? Includes "Too early to tell."

-	Not at all	Minimally	Moderately	Considerably	Exceptionally	Too early to tell	Total
E7	0%	1%	23%	45%	25%	5%	73

E7: To what extent have HC individuals gained a better understanding of Americans? Excludes "Too early to tell."

	Not at all	Minimally	Moderately	Considerably	Exceptionally	Total
E7		1%	25%	48%	26%	69

E9. In which of the following third goal activities have you participated during your PC service?

		PCV Responses	% Doing This	Total PCVs Responding
\$E9Goal3Acts	Electronic updates	66	90%	
	Hosting American visitors	45	62%	
	Personal website or blog	35	48%	
	Hard copy/paper update	30	41%	
	Pen pal program/letter exchange	17	23%	
	While on home leave, spoke at a school or community group	14	19%	
	Enrollment in the CWWS/CMS program	11	15%	
	Other please specify	4	5%	
	Peace Corps Week activities	1	1%	
	Podcasted/created a slide show or video posted online	1	1%	
	Total			73

Percents may total to more than 100% since Volunteers were asked to "Mark all that apply."

E9: When asked about third goal activities, Volunteer answered "No involvement in third goal activities."

	Have done third goal activities	No third goal activities	Total
Peace Corps' third goal is to "help			
promote a better understanding of other			
peoples on the part of Americans." In			
which of the following third goal	100%		74
activities, including your contact with			
family and friends, have you participated			
during your Peace Corps			

E10: Would you recommend participation in the CWWS CMS to other Volunteers?

	I have not participated in CWWS/CM.	I have participated in CWWS/CM & would recommend it	I have participated in CWWS/CM and would NOT recommend it	Total
E10	89%	5%	5%	73

E11: To what extent have Americans gained a better understanding of HCNs? Includes "Too early to tell."

		Not at all	Minimally	Moderately	Considerably	Exceptionally	Too early to tell	Total
E1	11	0%	3%	16%	61%	16%	4%	74

E11: To what extent have Americans gained a better understanding of HCNs? Excludes "Too early to tell."

I		Not at all	Minimally	Moderately	Considerably	Exceptionally	Total
	E11		3%	17%	63%	17%	71

E12: Which of the following resources have been useful to you in your third goal activities?

	Yes
Coverdell World Wise Schools staff (Useful)	4
Contact with other Peace Corps staff in Washington, D.C. (Useful)	9
Information at staging (Useful)	24
Information from your post sent to you before departure (Useful)	36
Internet (Useful)	64
Invitation kits (Useful)	40
Material in staging packet (Useful)	32
Peace Corps staff at post (e.g., World Wise School contact) (Useful)	17
Recruiting (Useful)	20
Resources available from Coverdell World Wise Schools (Useful)	2
Resources available on Peace Corps website (e.g., third goal section) (Useful)	20
Training on third goal (Useful)	12

E12: Which of the following resources would/will be helpful to you in your third goal activities?

	Yes
Coverdell World Wise Schools staff (Would be helpful)	24
Contact with other Peace Corps staff in Washington, D.C. (Would be helpful)	18
Information at staging (Would be helpful)	10
Information from your post sent to you before departure (Would be helpful)	16
Internet (Would be helpful)	9
Invitation kits (Would be helpful)	6
Material in staging packet (Would be helpful)	7
Peace Corps staff at post (e.g., World Wise School contact) (Would be helpful)	12
Recruiting (Would be helpful)	9
Resources available from Coverdell World Wise Schools(Would be helpful)	12
Resources available on Peace Corps website (e.g., third goal section) (Would be helpful)	13
Training on third goal (Would be helpful)	24
Other: Please specify below (Would/will be helpful)	1

E12: Other useful/helpful resources? Other (specify)

	Column N %	Count	Row N %
E12_OTHER	100%	74	
Total		74	100%

E13: Do you know about the Peace Corps Partnership Program (PCPP)?

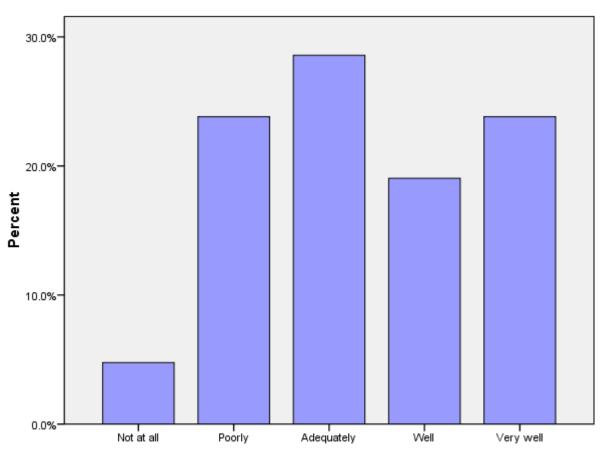
	No	Yes, but I haven't used it.	Yes, I have used it.	Total
E13	46%	53%	1%	74

F. Peace Corps Support

This section reports Volunteers' assessments of in-country Peace Corps

F1 (PCVs at post 9+ months): How prepared for your arrival were the host people with whom you work?

	Not at all	Poorly	Adequately	Well	Very well	Total
F1	5%	24%	29%	19%	24%	21



F1: When you arrived at your community, how prepared for your arrival were the host people with whom you work?

F2: How satisfied are you with the health care you received from your PCMO(s)?

-	Not at all	Minimally	Adequately	Considerably	Exceptionally	Not Used	Total
F2	1%	16%	23%	30%	26%	3%	73

F3: How satisfied are you with the following support provided by in-country PC staff?

	Not at all 1	2	3	4	Completely 5	NA	Total
Administrative/logistical	4%	9%	31%	36%	19%		74
Cross-cultural	4%	4%	25%	51%	16%		73
Emotional	7%	18%	26%	27%	16%	7%	74
Feedback on my work reports	17%	17%	36%	7%	6%	18%	72
Job assignment	8%	15%	30%	27%	19%		73
Language learning	7%	27%	30%	27%	9%		74
Medical	8%	16%	23%	28%	24%		74
Safety and security	4%	10%	30%	34%	22%		73
Site selection/preparation	11%	19%	35%	21%	14%		72
Technical skills	1%	19%	33%	32%	12%	1%	72

F4: How satisfied are you with the Peace Corps allocation of time and resources to mental health/adjustment issues?

					Completely satisfied	
	Not at all satisfied 1	2	3	4	5	Total
F4	8%	20%	27%	30%	15%	74

F5: What level of PC support have you received to help cope with stress from issues such as HIV/AIDS, food insecurity, etc. in your community? (Including PCVs w/no need for support)

		No support	Minimal support	Adequate support	Considerable support	Exceptional support	NA / I have no need for support	Total
F5	5	4%	15%	29%	8%	8%	35%	72

F5: What level of PC support have you received to help cope with stress from issues such as HIV/AIDS, food insecurity, etc. in your community? (Excluding PCVs w/no need for support)

	No support	Minimal support	Adequate support	Considerable support	Exceptional support	Total
F5	6%	23%	45%	13%	13%	47

F6: How would you rate your interaction with the Country Director in terms of the following?

	Not adequate	Adequate	Total
Responsiveness to my issues	15%	85%	71
Informative content	14%	86%	70
My comfort level discussing issues	32%	68%	69
Adequacy of visits	34%	66%	64

F6b: How would you rate your interaction with the PTO/SRPTC in terms of the following?

	Not adequate	Adequate	Total
Responsiveness to my issues	8%	92%	66
Informative content	6%	94%	65
My comfort level discussing issues	10%	90%	63
Adequacy of visits	23%	77%	62

F6c: How would you rate your interaction with the APCD/Program Manager in terms of the following?

	Not adequate	Adequate	Total
Responsiveness to my issues	12%	88%	73
Informative content	11%	89%	73
My comfort level discussing issues	17%	83%	71
Adequacy of visits	15%	85%	71

F6d: How would you rate your interaction with the PCMO in terms of the following?

	Not adequate	Adequate	Total
Responsiveness to my issues	21%	79%	71
Informative content	25%	75%	71
My comfort level discussing issues	25%	75%	69
Adequacy of visits	23%	77%	66

F6e: How would you rate your interaction with the Safety and Security Coordinator in terms of the following?

	Not adequate	Adequate	Total
Responsiveness to my issues	7%	93%	70
Informative content	13%	87%	69
My comfort level discussing issues	14%	86%	65
Adequacy of visits	16%	84%	64

F6f: How would you rate your interaction with the Training Manager in terms of the following?

	Not adequate	Adequate	Total
Responsiveness to my issues	0%	100%	70
Informative content	1%	99%	68
My comfort level discussing issues	7%	93%	68
Adequacy of visits	6%	94%	64

F6g: How would you rate your interaction with administrative staff in terms of the following?

	Not adequate	Adequate	Total
Responsiveness to my issues	9%	91%	69
Informative content	6%	94%	68
My comfort level discussing issues	21%	79%	66
Adequacy of visits	18%	82%	62

F6h: How would you rate your interaction with other post staff (please specify) in terms of the following?

	Not adequate	Adequate	Total
Responsiveness to my issues	17%	83%	6
Informative content	0%	100%	6
My comfort level discussing issues	0%	100%	4
Adequacy of visits	0%	100%	3

F7: To what extent is your CD aware of Volunteer issues and concerns through interactions with Volunteers?

	Not at all	Minimally	Adequately	Considerably	Completely	Total
F7	3%	22%	38%	34%	4%	74

F8: What is the most effective way you use to communicate with PC staff?

Most effective	Text messaging	57%	41
	Cellphone (voice)	29%	21
	In-person visits	7%	5
	Email/ Internet	7%	5
	Other. Please specify		
	Telephone not at residence or work		
	Telephone at residence or work		
	Letters		1
	CB radio		
	Total	100%	72

F8: What is the second most effective way you use to communicate with PC staff?

Second most effective	Cellphone (voice)	38%	28
	Email/ Internet	30%	22
	Text messaging	25%	18
	Telephone at residence or work	3%	2
	In-person visits	3%	2
	Telephone not at residence or work	1%	1
	Other. Please specify		
	Letters		
	CB radio		
	Total	100%	73

F8: What is the third most effective way you use to communicate with PC staff?

	,,		
(C11_THREE) Third most effective	Email/ Internet	44%	31
	Cellphone (voice)	21%	15
	Text messaging	14%	10
	Telephone at residence or work	13%	9
	In-person visits	8%	6
	Other. Please specify		
	Telephone not at residence or work		
	Letters		
	CB radio		
	Total	100%	71

F9: How do you rate the effectiveness of your communication resources for contacting in-country PC staff?

	Very poor	Poor	Adequate	Good	Good Excellent	
F9		4%	23%	42%	31%	74

G. Your Safety and Security

This section reports on how safe and informed about their safety Volunteers feel. Their experiences with reported and unreported crimes are summarized.

G1: How safe do you feel ...?

	Not at All Safe	Often Safe	Adequately Safe	Usually Safe	Very Safe	Total
Where you live		5%	18%	31%	46%	74
Where you work		3%	11%	18%	69%	74
When you travel in-country	4%	11%	38%	41%	7%	74
City where main Peace Corps office is located	18%	23%	41%	18%	1%	74

G2: Please indicate the number of times you experienced the following types of discrimination/harassment.

	Never	Once	2-5 times	6-10 times	11-25 times	26+ times	Total
Age	84.1%	6.3%	6.3%	1.6%	1.6%		63
Anti-American	78.5%	10.8%	10.8%				65
Disability	100.0%						64
Gender	80.6%	4.8%	6.5%	4.8%		3.2%	62
Racial/color	56.1%	4.5%	18.2%	4.5%	4.5%	12.1%	66
Religious	95.2%		1.6%	3.2%			63
Sexual (verbal)	63.5%	3.2%	7.9%	4.8%	4.8%	15.9%	63
Sexual (physical)	92.1%	6.3%				1.6%	63
Sexual orientation	100.0%						63

G2: Please indicate the number of times you reported discrimination/harassment events to PC.

	Never	Once	2-5 times	6-10 times	11-25 times	26+ times	Total
Age	100.0%						9
Anti-American	100.0%						11
Gender	90.9%	9.1%					11
Racial/color	100.0%						26
Religious	66.7%	33.3%					3
Sexual (verbal)	89.5%	5.3%	5.3%				19
Sexual (physical)	75.0%	25.0%					4
Sexual orientation	100.0%						1

G3: Please indicate the number of times you experienced the following types of crimes.

	Never	Once	2-5 times	6-10 times	11-25 times	26+ times	Total
	INEVE	Office	2-3 (11163	0-10 times	11-23 (11163	201 tillies	Total
Burglary	78.8%	12.1%	9.1%				66
Theft	63.1%	21.5%	15.4%				65
Robbery	79.4%	19.0%	1.6%				63
Physical assault	88.3%	11.7%					60
Aggravated assault	96.7%	3.3%					61
Sexual assault	96.7%	1.7%	1.7%				60
Rape	100.0%						57

G3: Please indicate the number of times you reported the following crimes to Peace Corps.

	Never	Once	2-5 times	6-10 times	11-25 times	26+ times	Total
Burglary	30.8%	46.2%	23.1%				13
Theft	47.6%	38.1%	14.3%				21
Robbery	30.8%	61.5%	7.7%				13
Physical assault	33.3%	66.7%					6
Aggravated assault		100.0%					2
Sexual assault	100.0%						1

G4a: If you did not report your experience with burglary, please your reason(s) for not reporting.

		PCV Responses	% Reason Not Rptd	Total PCVs Responding
\$NoRpBurg	I felt it was too minor or common to report	4	67%	
	I did not think the PC could help	3	50%	
	I believed it could result in changing sites	1	17%	
	Reporting might result in disciplinary action against me	1	17%	
	It might hurt my relationship with the community	1	17%	
	Other	1	17%	
	Concerns of a possible breach in confidentiality			
	Total			6

^{*}Percents may total to more than 100% since Volunteers were asked to "mark all that apply."

G4b: If you did not report your experience with theft, please your reason(s) for not reporting.

			% Reason Not	Total PCVs
		PCV Responses	Rptd	Responding
\$NoRpTheft	I felt it was too minor or common to report	9	60%	
	I did not think the PC could help	8	53%	
	Other	2	13%	
	Reporting might result in disciplinary action against me	1	7%	
	It might hurt my relationship with the community	1	7%	
	I believed it could result in changing sites			
	Concerns of a possible breach in confidentiality			
	Total			15

^{*}Percents may total to more than 100% since Volunteers were asked to "mark all that apply."

G4c: If you did not report your experience with robbery, please your reason(s) for not reporting.

	-	, , ,		
		PCV Responses	% Reason Not Rptd	Total PCVs Responding
\$NoRpRobb	I did not think the PC could help	2	50%	
	I felt it was too minor or common to report	2	50%	
	Reporting might result in disciplinary action against me	2	50%	
	Other	1	25%	
	I believed it could result in changing sites			
	Concerns of a possible breach in confidentiality			
	It might hurt my relationship with the community			
	Total			4

^{*}Percents may total to more than 100% since Volunteers were asked to "mark all that apply."

G4d: If you did not report your experience with physical assault, please your reason(s) for not reporting.

		· · · · · · · · · · · · · · · · · · ·		
		PCV Responses	% Reason Not Rptd	Total PCVs Responding
\$NoRpPhAs	I did not think the PC could help	2	50%	
	I believed it could result in changing sites	1	25%	
	I felt it was too minor or common to report	1	25%	
	Concerns of a possible breach in confidentiality			
	Reporting might result in disciplinary action against me			
	It might hurt my relationship with the community			
	Other			
	Total			4

^{*}Percents may total to more than 100% since Volunteers were asked to "mark all that apply."

G4: If you did not report your experience with aggravated assault, please your reason(s) for not reporting.

		PCV Responses	% Reason Not Rptd	Total PCVs Responding
\$NoRpAgAs	I did not think the PC could help I believed it could result in changing sites			
	I felt it was too minor or common to report			
	Concerns of a possible breach in confidentiality			
	Reporting might result in disciplinary action against me			
	It might hurt my relationship with the community			
	Other			
	Total			

^{*}Percents may total to more than 100% since Volunteers were asked to "mark all that apply."

G4e: If you did not report your experience with sexual assault, please your reason(s) for not reporting.

			, , ,	
		PCV Responses	% Reason Not Rptd	Total PCVs Responding
\$NoRpSxAs	I did not think the PC could help	1	50%	
	It might hurt my relationship with the community	1	50%	
	I believed it could result in changing sites			
	I felt it was too minor or common to report			
	Concerns of a possible breach in confidentiality			
	Reporting might result in disciplinary action against me			
	Other			The state of the s
	Total			2

^{*}Percents may total to more than 100% since Volunteers were asked to "mark all that apply."

G4f: If you did not report your experience with rape, please your reason(s) for not reporting.

	•	PCV Responses	% Reason Not Rptd	Total PCVs Responding
\$NoRpRape	I did not think the PC could help			
	I believed it could result in changing sites			
	I felt it was too minor or common to report			
	Concerns of a possible breach in confidentiality			
	Reporting might result in disciplinary action against me			
	It might hurt my relationship with the community			
	Other			
	Total			

^{*}Percents may total to more than 100% since Volunteers were asked to "mark all that apply."

H. Volunteers Working in HIV/AIDS

This section reports Volunteers' involvement in HIV/AIDS and their perceived effectiveness of their HIV/AIDS related activities.

H1: Which of the following best describes your involvement in HIV/AIDS activities?

	HIV/AIDS work is	HIV/AIDS work is part of my	Involved in HIV/AIDS efforts, not	Not involved in	
	my primary	secondary	primary/secondary	any HIV/AIDS	
	assignment.	activities.	work	related activities	Total
H1	43%	35%	16%	5%	74

H2: How well has PC training prepared you to undertake your HIV/AIDS activities?

	Not at all	Poorly	Adequately	Well	Very well	NA	Total
H2		6%	39%	34%	21%		70

H3: In working with HC individuals or groups, how would you rate the effectiveness of your specific HIV/AIDS activities? (Including the "Don't Know" responses)

		Seldom effective	Sometimes effective	Often effective	Almost always effective	Don't know	Total
H	1 3	1%	40%	40%	6%	13%	70

H3: In working with HC individuals or groups, how would you rate the effectiveness of your specific HIV/AIDS activities? (Excluding the "Don't Know" responses)

	Seldom effective	Sometimes effective	Often effective	Almost always effective	Total
НЗ	2%	46%	46%	7%	61

I. Your Life in the Peace Corps

This section reports on Volunteers' descriptions of and adjustments to their living conditions, including stress factors and how Volunteers cope with stress.

I1: Have you lived with a host country individual or family?

	Never lived with a	,	Yes, in my	Yes, both during	
	host country individual or family	individual or family only	community (not during PST).	PST and later in my community.	Total
11		58%		42%	74

12: How often do you interact with HCNs in community/family social events?

	Daily	Several times a week	Weekly	Several times a month	Monthly	Less than once a month	Total
12	25%	12%	31%	12%	8%	11%	72

13: How well can you communicate in the language used by most people in your community?

	Not at all	Poorly	Adequately	Well	Very well	Total
13	8%	49%	33%	5%	4%	73

14: Do you have the following at your worksite?

	Never	Sometimes or more often	Total
Electricity	5%	95%	74
Running water	5%	95%	74

14: Do you have the following at your residence?

	Never	Sometimes or more often	Total
Electricity	4%	96%	73
Running water	5%	95%	73

I5: How well do your PC experiences match the expectations you had before you became a Volunteer?

		Not at all	Minimally	Moderately	Considerably	Exceptionally	Total
I	15	3%	19%	47%	23%	8%	74

17: To what extent do the following create stress and/or emotional health issues for you?

	Not at all stressful 1	2	3	4	Exceptionally stressful 5	NA	Total
Cultural issues	11%	31%	26%	25%	7%		72
Dealing with violence in country (e.g., civil unrest, domestic violence, corporal punishment)	29%	34%	12%	14%	10%	1%	73
Health/medical problems	25%	38%	25%	10%	1%	1%	72
Issues including family, friends, loved ones in U.S.	15%	29%	29%	19%	4%	3%	72
Isolation/loneliness	15%	32%	23%	16%	12%	1%	73
Local language	16%	34%	29%	10%	10%	1%	73
Primary assignment	7%	16%	29%	27%	21%		73
Romantic relationships in- country	35%	18%	18%	8%	1%	19%	72
Interactions with other Volunteers	51%	31%	13%	4%	1%		71
Interactions with PC Staff	42%	30%	19%	7%	1%		73
Safety and security	30%	37%	22%	10%	1%		73

17: To what extent do the following create stress and/or emotional health issues for you?

	Not at all stressful 1	2	3	4	Exceptionally stressful 5	NA	Total
Cultural issues	11%	31%	26%	25%	7%		72
Dealing with violence in country (e.g., civil unrest, domestic violence, corporal punishment)	29%	34%	12%	14%	10%	1%	73
Health/medical problems	25%	38%	25%	10%	1%	1%	72
Issues including family, friends, loved ones in U.S.	15%	29%	29%	19%	4%	3%	72
Isolation/loneliness	15%	32%	23%	16%	12%	1%	73
Local language	16%	34%	29%	10%	10%	1%	73
Primary assignment	7%	16%	29%	27%	21%		73
Romantic relationships in- country	35%	18%	18%	8%	1%	19%	72
Interactions with other Volunteers	51%	31%	13%	4%	1%		71
Interactions with PC Staff	42%	30%	19%	7%	1%		73
Safety and security	30%	37%	22%	10%	1%		73
Other: Please specify below	11%		11%		44%	33%	9

18: Please mark all of the typical ways in which you cope with stress.


		PCV Responses	% Using This Stress Reducer	Total PCVs Responding
\$I8LessStress	Pursue personal hobbies	62	86%	
	Talk with friends and family in US	60	83%	
	Talk with PCVs outside my community	59	82%	
	Talk with co-workers or friends (not PCVs)	53	74%	
	Do sports	52	72%	
	Leave the community for a time	46	64%	
	Talk with PCVs in my community	44	61%	
	Get involved in other projects	33	46%	
	Pray	28	39%	
	Meditate	19	26%	
	Talk with my host family	18	25%	
	Talk with PC in-country staff	9	12%	
	Do other activity (specify)	6	8%	
	Talk with Office of Special Services staff			
	Total			72

^{*}Percents total to more than 100% since Volunteers were asked to "mark all that apply."

18: Others I talk with to reduce stress

		Percent	Number
I8.OTHRS.TEXT	Open-ended results. Non-responsive to request.		
	Total	100%	74

18: Other activities to reduce stress



18: When asked about ways of coping with stress, Volunteers who answered "No stress"

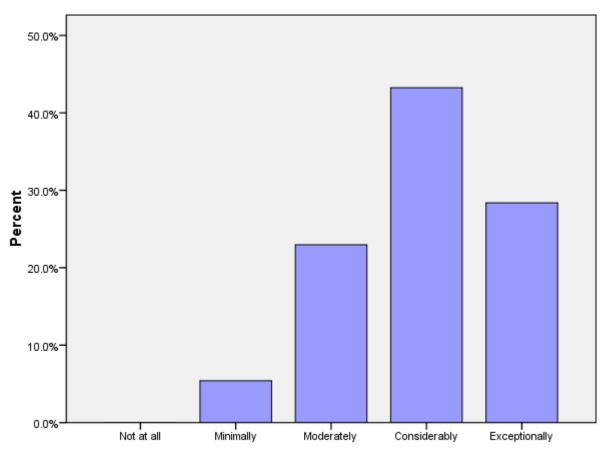
		Yes, I have no	
	No	stress	Total
I8.NOSTRESS	99%	1%	74

J. Overall Assessment of Peace Corps Service

This section reports Volunteers' level of satisfaction with their Peace Corps service and their expectations about completing their service.

J1a: How personally rewarding do you find your overall Peace Corps service?

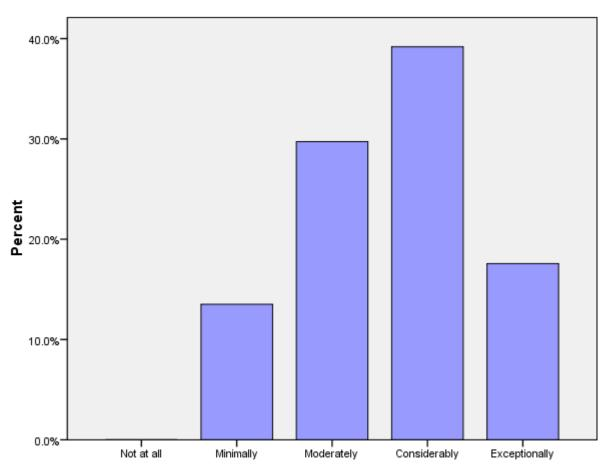
-	Not at all	Minimally	Moderately	Considerably	Exceptionally	Total
J1A		5%	23%	43%	28%	74



J1a: How personally rewarding do you find your overall Peace Corps service?

J1b: How personally rewarding do you find your community involvement?

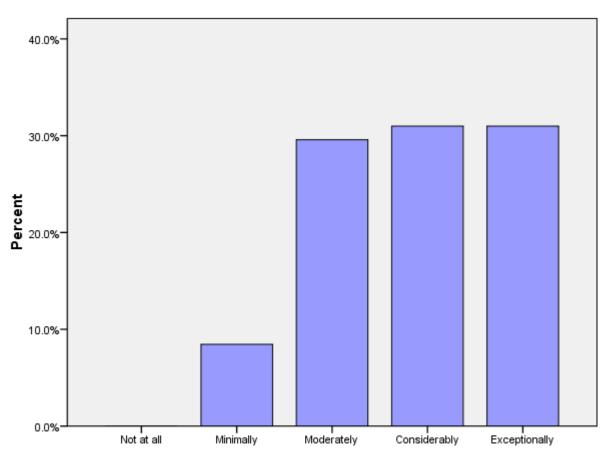
	Not at all	Minimally	Moderately	Considerably	Exceptionally	Total
J1B		14%	30%	39%	18%	74



J1b: How personally rewarding do you find your community involvement?

J1c: How personally rewarding do you find your experience with other Volunteers?

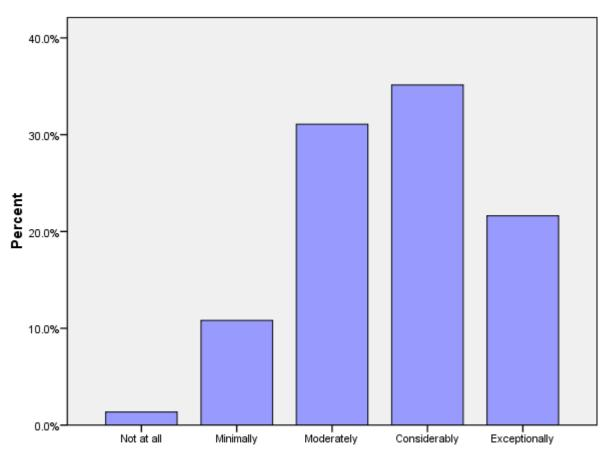
	Not at all	Minimally	Moderately	Considerably	Exceptionally	Total
J1C		8%	30%	31%	31%	71



J1c: How personally rewarding do you find your experience with other Volunteers?

J1d: How personally rewarding do you find your work with counterparts/community partners?

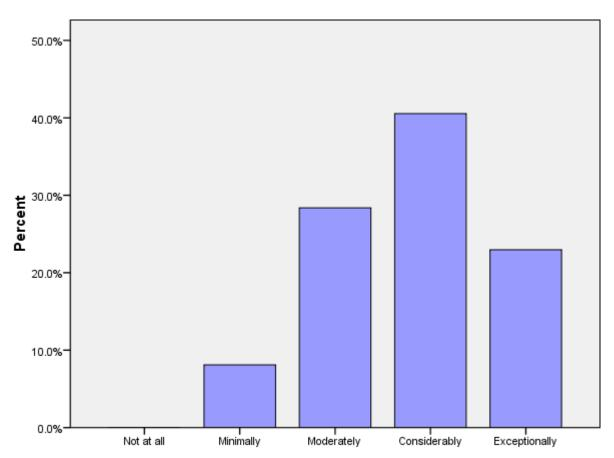
	Not at all	Minimally	Moderately	Considerably	Exceptionally	Total
J1D	1%	11%	31%	35%	22%	74



J1d: How personally rewarding do you find your work with counterparts/community partners?

J1e: How personally rewarding do you find your experience with other HCNs?

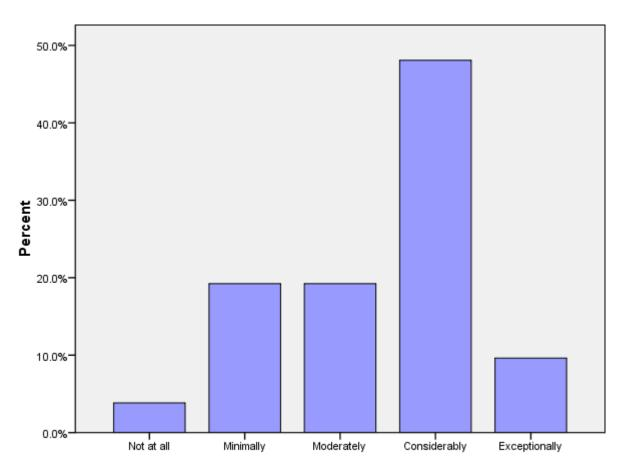
	Not at all	Minimally	Moderately	Considerably	Exceptionally	Total
J1E		8%	28%	41%	23%	74



J1e: How personally rewarding do you find your experience with other HCNs?

J2a (PCVs at post 9 months+ months): Please rate how well you think you achieved Goal 1.

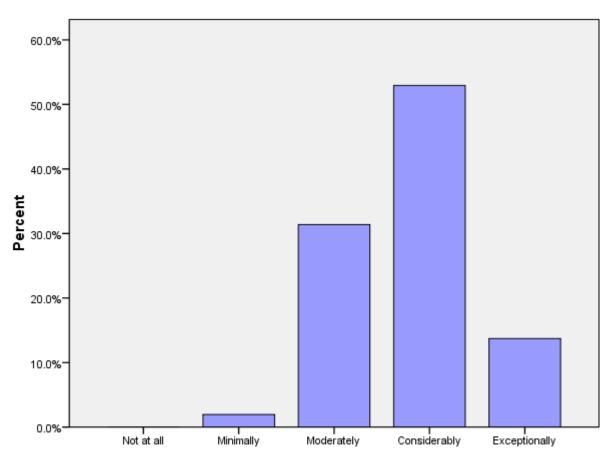
	Not at all	Minimally	Moderately	Considerably	Exceptionally	Total
J2A	4%	19%	19%	48%	10%	52



J2a (PCVs at post 9 months+ months): Rate how well you think you achieved Goal 1.

J2b: (PCVs at post 9 months+ months): Please rate how well you think you achieved Goal 2.

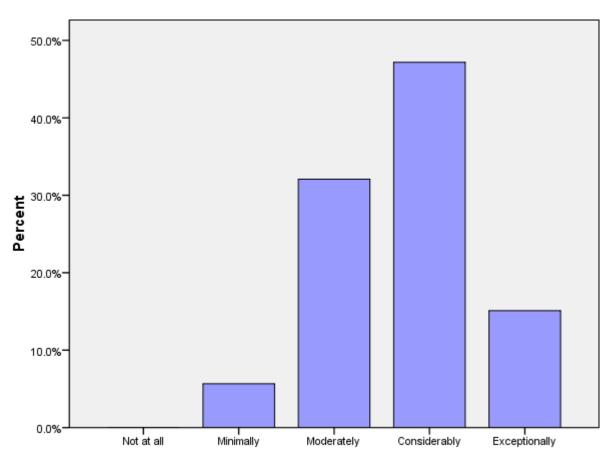
	Not at all	Minimally	Moderately	Considerably	Exceptionally	Total
J2B		2%	31%	53%	14%	51



J2b (PCVs at post 9 months+ months): Rate how well you think you achieved Goal 2.

J2c (PCVs at post 9 months+ months): Please rate how well you think you achieved Goal 3.

	Not at all	Minimally	Moderately	Considerably	Exceptionally	Total
J2C		6%	32%	47%	15%	53



J2c (PCVs at post 9 months+ months): Please rate how well you think you achieved Goal 3.

J3: Today, would you make the same decision to join the Peace Corps?

	No	Not likely	Possibly	Probably	Definitely	Total
J3	1%	4%	5%	27%	62%	74

J4: Would you recommend Peace Corps service to others you think are qualified?

	No	Not likely	Possibly	Probably	Definitely	Total
J4		4%	8%	19%	69%	74

J5: Do you intend to complete your Peace Corps service?

	No	Not sure	Yes	Might extend	Total
J5		4%	78%	18%	74

J6: Would your host country benefit most if the Peace Corps program was---?

_			Refocused/redesig			
	Discontinued	Reduced	ned	Maintained as is	Expanded	Total
J6		3%	49%	22%	26%	73

K. Activities After Peace Corps Service

This section reports on Volunteers' plans for after they have completed their Peace Corps Service.

K1a: What are your plans after your Peace Corps service? Work in government.

Government						
In the U.S.	In your host country	In another country	N			
93%	13%	•	15			

^{*} Percent of cases was used. Percentages will be greater than 100 since Volunteers were asked to select all that applied.

K1b: What are your plans after your Peace Corps service? Work in the private sector.

-						
Private Sector						
In the U.S.	In your host country	In another country	Z			
85%	0%	-	13			

^{*} Percent of cases was used. Percentages will be greater than 100 since Volunteers were asked to select all that applied.

K1c: What are your plans after your Peace Corps service? Work for an NGO.

NGO						
In the LLC	In your host	In another country	N			
In the U.S.	country	In another country	IN			
75%	8%	33%	12			

^{*} Percent of cases was used. Percentages will be greater than 100 since Volunteers were asked to select all that applied.

K1d: What are your plans after your Peace Corps service? Work for PC Response.

Peace Corps Response					
In the U.S.	In your host country	In another country	N		
0%	0%	100%	4		

^{*} Percent of cases was used. Percentages will be greater than 100 since Volunteers were asked to select all that applied.

K1e: What are your plans after your Peace Corps service? Continue to participate in volunteer activities.

Volunteer Activities					
In the U.S.	In your host country	In another country	N		
85%	0%	15%	20		

^{*} Percent of cases was used. Percentages will be greater than 100 since Volunteers were asked to select all that applied.

K1f: What are your plans after your Peace Corps service? Graduate school/academic credentialing.

Graduate School					
In the U.S.	In your host country	In another country	N		
100%	0%	0%	21		

^{*} Percent of cases was used. Percentages will be greater than 100 since Volunteers were asked to select all that applied.

K1g: What are your plans after your Peace Corps service? Travel.

Travel			
In the U.S.	N		
31%	24%	72%	29

^{*} Percent of cases was used. Percentages will be greater than 100 since Volunteers were asked to select all that applied.

K1h: What are your plans after your Peace Corps service? Other.

Other			
	In your host		
In the U.S.	country	In another country	N
100%	17%	67%	6

^{*} Percent of cases was used. Percentages will be greater than 100 since Volunteers were asked to select all that applied.

K2:How prepared do you feel to share your Peace Corps experience and knowledge of your host country with others in the United States when you return?

	Not at all	Minimally	Moderately	Considerably	Total
How prepared do you feel to	0%	5%	23%	73%	
share your Peace Corps					
experience and knowledge of					
your host country with others in					44
the United States when you					
return?					

K3: How well do you feel Peace Corps has prepared you for life in the U. S. after you return?

	Not at all	Minimally	Moderately	Considerably	Exceptionally	Total
How well do you feel Peace	9%	29%	47%	16%	0%	
Corps has prepared you for life						
in the U.S. after your return?						45

K6: Have your life/career goals changed because of your Peace Corps service?

	No	Yes	Total
Have your life/career goals	60%	40%	
changed because of your			
Peace Corps service?			43

K7: How well informed are you about the following opportunities for returned Volunteers:

	Not informed	Somewhat informed	Well informed	N
Peace Corps Response	36%	53%	11%	45
Peace Corps' Fellows/USA program	18%	58%	24%	45
Noncompetitive eligibility	13%	80%	7%	45
RPCV Career Center in Washington, D.C.	76%	22%	2%	45
Returned Volunteer Services	73%	25%	2%	44

K8: How did you first learn about the Fellows/USA program?

Learn about Fellows/USA	PC Website	51%	
program	Word of mouth	34%	
	From a recruiter	27%	
	At PST	10%	
	Other	7%	
	At COS Conference	5%	
	University website	5%	
	At IST	2%	
	Mid-service mailing from PC	2%	
	Hotline	0%	
	At post's information resource center	0%	
	From staff in the host country's PC office	0%	
	N		41

^{*} Percent of cases was used. Percentages will be greater than 100 since Volunteers were asked to select all that applied.

K9: Which of the following resources do you think will be helpful as you exit Peace Corps service?

	service?		
K9 Resources	Applying to federal government with RPCV noncompetitive eligibility	76%	
	Career Resource Manual	64%	
	RPCV career conferences	64%	
	Electronic newsletter with job postings and career advice	62%	
	RPCV Handbook	56%	
	Guide to speaking about my PC service to others (third goal)	49%	
	Access to free job bulletins	49%	
	RPCV job search webinars	47%	
	List of RPCVs willing to talk to me about their careers	42%	
	Connection with RPCVs through a mentoring program	31%	
	Self-assessment software (SIGI 3)	24%	
	NOT SURE	9%	
	Other	2%	
	N		45

^{*} Percent of cases was used. Percentages will be greater than 100 since Volunteers were asked to select all that applied.

K10: Which of the following third goal (helping promote a better understanding of peoples on the part of Americans) activities do you plan to do when you return to the U. S.?

une pant en	aniericans) activities do you plan to do w	mon you return to the c	•
K10 Third Goal	Continue with volunteerism and service learning	87%	
	Speak to a group of adults about my experience	67%	
	Speak to school age children about my experience	64%	
	Join a RPCV group	47%	
	Write stories from my PC service on my own	44%	
	Participate in PC Week	38%	
	NOT SURE	18%	
	Obtain and use PC third goal resources	13%	
	Write stories from my PC service in conjunction with CWWS	4%	
	Other	0%	
	N		45

^{*} Percent of cases was used. Percentages will be greater than 100 since Volunteers were asked to select all that applied.