

Peace Corps Volunteer 2009 Annual Volunteer Survey

Panama October 4, 2009

Office of Strategic Information, Research and Planning

Table of Contents

<u>Introduction to the 2009 Annual Volunteer Survey Report</u>	<u>3</u>
Overview of the Post's 2009 Volunteer Survey Respondents	4
A. Applying to the Peace Corps	6
B. Preparation for the Peace Corps	8
C. Your Peace Corps Assignment	9
D. Training for Peace Corps Assignment	15
E. Volunteer Assignment Goals and Impact	19
F. Peace Corps Support	28
G. Your Safety and Security	36
H. Volunteers working in HIV/AIDS	45
I. Your Life in the Peace Corps	46
J. Overall Assessment of Peace Corps Service	50
K. Activities After Peace Corps Service	59

Introduction to the 2009 Annual Volunteer Survey Report

This country report contains the tables and charts from the Volunteers in your country who completed the 2009 Annual Volunteer Survey (AVS). The results provide a picture of the activities, experiences and views of Peace Corps Volunteers in 2009. The results show areas where Volunteers' needs are met and identify areas where improvements may be needed. The survey was fielded from May through August 2009.

A core set of questions was asked of all Volunteers. For the first time, Volunteers were also asked a series of questions relevant to their time in country:

- Volunteers in country 8 or less months were asked about applying to and preparing for the Peace Corps.
- Volunteers in country 18 or less months were asked about the effectiveness of their preservice training (PST).
- Volunteers in country 19 or more months were asked about their post-service plans, as well as the Peace Corps' resources for their post-service transition.

Tables and graphs are labeled by survey section and the survey question. The tables show the <u>percent</u> of post respondents that selected each choice and the <u>total number</u> of post respondents that answered the question. The number of responses for each question will vary, depending on:

- whether the question was asked of all Volunteers or only the Volunteers in-country a certain number of months and
- how many of the Volunteers who were "eligible" to answer the question did respond.

Most survey questions asked respondents to select only one from a set of choices. The percentages for the "select one" responses add up to 100 percent. Other questions asked Volunteers to "mark all that apply" in situations, for example, where it is likely that respondents are involved in more than one secondary activity. The percentages of the "mark all that apply" responses will total more than 100 percent; each percentage equals the number of respondents selecting that choice divided by the number of respondents who answered the question.

Posts are encouraged to compare these 2009 results with the 2006 and 2008 survey results to note trends and changes over time. Because questions are revised from one survey to the next, a crosswalk between the 2008 and 2009 questions is posted on the OSIRP intranet page under 2009 AVS Reports "Reference Documents." The earlier 2008 survey global, regional and post reports are also posted on the OSIRP Intranet page.

Volunteers' extensive narrative responses to the 29 open-ended questions on the survey are in the post's 2009 Annual Volunteer Survey Open Ended Reponses report. All Volunteers' narrative responses to key questions will be analyzed for global themes and presented in a later report.

The number of surveys for each post includes surveys submitted online by Volunteers and completed paper surveys sent to the Peace Corps headquarters for hand-entry into the online survey system. The final count may include mostly completed partial surveys added to the final dataset after the survey closed.

Overview of the Post's 2009 Volunteer Survey Respondents

This overview presents basic information about the characteristics of Volunteers who completed the 2009 Annual Volunteer Survey at post.

Completed Surveys by Months in Country

	8 months or less		9 to 18 months		19 months or more		Total	
	Number	Percent	Number	Percent	Number	Percent	Number	Percent
Months3grp	3	4%	45	56%	33	41%	81	100%

L1: What is your age?

	20-29	30-49	50+	Total	
AGE3grp	86%	11%	2%	81	

L2: What is your gender?

	Female	Male	Total	
GENDER	64%	36%	78	

Completed surveys by project.

	Count	Column N %
Community Economic Development	15	19%
Community Environmental Conservation	20	25%
Environmental Health	9	11%
Sustainable Agricultural Systems	27	33%
TEA - Tourism English Advising	10	12%
Other. Please specify		
Total	81	100%

C2: Which best describes the focus of your primary assignment/work?

		Percent	Number
C2	Environmental education	19%	15
	Agriculture/fish/livestock	19%	15
	Agroforestry	14%	11
	Community development	10%	8
	Business education/advising	9%	7
	Water sanitation	9%	7
	English teaching	7%	6
	Other: Please specify	5%	4
	Youth development	4%	3
	Teacher training	4%	3
	Information & communications technology (ICT)	1%	1
	NGO development	1%	1
	Urban & regional planning/municipal development		
	HIV/AIDS		
	Health extension		
	Forestry/parks		
	Other education		
	Math/science teaching		
	Total	100%	81

C2.TEXT: Which of the following initiatives does your primary work

include? Other (specify) PERCENT NUMBER C2.TEXT Open-ended results. Not responsive to request. Total 100% 81

A. Applying to the Peace Corps

This section reports Volunteers' motivations in applying and accepting a Peace Corps assignment.

A1: How important were the following factors in accepting a PC assignment?

	Not Important	Somewhat important	Important	NA	Total
Different culture		33%	67%		3
Work experience		33%	67%		3
Help others	33%		67%		3
International experience		33%	67%		3
Language			100%		3
Personal growth		33%	67%		3
U. S. job market	33%	33%	33%		3
Serve my country	67%			33%	3
Travel/adventure			100%		3
Other: Please specify below				100%	1

A1_OTHER: How important were the following factors in accepting a PC assignment? Other (specify)

	-	PERCENT	NUMBER
A1_OTHER	-	100%	81
	Total	100%	81

A2. What prompted you to apply to the PC? Mark all that apply.

		PCV Responses	% Involved in Initiative	Total PCVs Responding
What prompted you	Personal interest in the Peace Corps	3	100%	
to apply to PC	Other: Please specify	2	67%	
	Article or book about the Peace Corps	1	33%	
	Peace Corps website	1	33%	
	Returned Peace Corps Volunteer (e.g., someone you met or know personally			
	Returned Peace Corps Volunteer who spoke to your school or group about the Peace Corps			
	Peace Corps recruiter			
	Peace Corps campus or community information session			
	Radio, TV, or print advertisement			
	Peace Corps material in the mail			
	Total			3

Percents may total to more than 100% since Volunteers were asked to "Mark all that apply."

A2.OTHER.TEXT: What prompted you to apply to the PC? Other (specify)

		PERCENT	NUMBER
A2.OTHER.TEXT		98%	79
	Family reccommendation	1%	1
	`revious work in a developing country	1%	1
	Total	100%	81

B. Preparation for the Peace Corps

This section reports on Volunteers' assessment of the materials and information available before their service.

B1: How useful was the information on the PC website in preparing you for the realities of living and working as a Volunteer?

						Don't know (did	
	Not at all 1	2	3	4	Extremely 5	information)	Total
B1		100%					3

B2: How useful were the PC materials about your country in helping you prepare for your service?

						Don't know (did not access	
	Not at all 1	2	3	4	Extremely 5	information)	Total
B2		33%	33%	33%			3

B3: How useful were the materials you received from the PC about your primary assignment in helping you prepare for your service?

				,			
						Don't know (did	
						not access	
	Not at all 1	2	3	4	Extremely 5	information)	Total
В3		33%	67%				3

B4: How useful were the materials you received from the PC regarding the need for flexibility in adapting to your work?

						Don't know (did	
						not access	
	Not at all 1	2	3	4	Extremely 5	information)	Total
B4		33%	33%		33%		3

B7: How prepared do you feel to meet the challenges of PC service?

	Not at all 1	2	3	4	Exceptionally 5	Total
B7			67%	33%		3

C. Your Peace Corps Assignment

This section reports Volunteers' primary assignment work and secondary activities. The term "primary assignment" refers to the Volunteers' assignment which is part of an overall project plan designed by your host country partners and in-country Peace Corps staff.


C3: Which of the following activities does your primary assignment/work include? Mark all that apply.

		- 1-1- 7		
			% Involved in	Total PCVs
	-	PCV Responses	Initiative	Responding
\$C3PrmAct	Natural resources management	34	42%	
	Environment work	31	38%	
	Working with youth	31	38%	
	Income generation	29	36%	
	Biodiversity conservation	22	27%	
	Rural development	20	25%	
	Working with NGO(s)	20	25%	
	Business advertising	19	23%	
	Microenterprise development	17	21%	
	English teaching	15	19%	
	Household food security	12	15%	
	Water and sanitation	12	15%	
	Community food security (production/marketing)	11	14%	
	Nutrition education	8	10%	
	Arts	6	7%	
	Information and communications technology (ICT)	6	7%	
	World Wise Schools/ Correspondence Match	6	7%	
	Other: Please specify	5	6%	
	Girls' education	4	5%	

Working with special groups (e.g., disabled, elderly, ethnic minorities, orphans)	3	4%	
Literacy	2	2%	
Mobilize host country nationals (HCNs) to volunteer	2	2%	
HIV/AIDS	1	1%	
Urban development/municipal development	1	1%	
WID/GAD	1	1%	
Child survival			
Library development			
Sports/fitness			
Total			81

Percents may total to more than 100% since Volunteers were asked to "Mark all that apply."

C3: Which of the following activities does your primary assignment/work include? Other (specify)



C4: Hours Spent on Primary Assignment During Average Work Week

	None	1-10 hrs	11-20 hrs	21-30 hrs	31-40 hrs	More than 40 hrs	Total
C4Hrs6grp		34%	41%	18%	5%	2%	80

C4: How many hours do you spend on your primary assignment during an average work week?

	All Volunteers	Average	Lowest reported	Highest reported	Did not answer
C4	81	17.2	1	60	1

C5: Which of the following do your secondary activities (other than your primary assignment work) include? Mark all that apply.

		PCV Responses	% Involved in Initiative	Total PCVs Responding
\$C5SecAct	English teaching	50	62%	
	Working with youth	34	42%	
	HIV/AIDS	33	41%	
	WID/GAD	27	33%	
	Environment work	24	30%	
	Arts	16	20%	
	Girls' education	16	20%	
	Nutrition education	16	20%	
	Water and sanitation	16	20%	
	Literacy	15	19%	
	Biodiversity conservation	14	17%	
	Working with NGO(s)	13	16%	
	Income generation	12	15%	
	Business advertising	11	14%	
	Rural development	11	14%	
	Information and communications technology (ICT)	10	12%	
	Other: Please specify	10	12%	
	Library development	9	11%	
	Natural resources management	9	11%	

Mobilize host country nationals (HCNs) to volunteer	8	10%	
World Wise Schools/ Correspondence Match	8	10%	
Sports/fitness	7	9%	
Microenterprise development	6	7%	
Working with special groups (e.g., disabled, elderly, ethnic minorities, orphans)	6	7%	
Household food security	5	6%	
Child survival	3	4%	
Community food security (production/marketing)	3	4%	
Urban development/municipal development	1	1%	
Total			81

Percents may total to more than 100% since Volunteers were asked to "Mark all that apply."

C5: Which of the following do your secondary activities include? Other (specify)

		Column N %	Count	Row N %	
C5.OTHER.TEXT	Open-ended results. Not respor	sive to request.			
	Total		81	100%	

C5: No Secondary Activities

		Percent	Number
C5.NONE	No	100%	81
	Yes		
	Total	100%	81

C6: Hours Spent on Secondary Activities During Average Work Week

-	None	1-10 hrs	11-20 hrs	21-30 hrs	31-40 hrs	More than 40 hrs	Total
C6Hrs6grp		52%	36%	10%	2%		81

C6. How many hours do you spend on secondary activities during an average work week?

	All Volunteers	Average	Lowest reported	Highest reported	Did not answer
C6	81	13.2	1	40	0

C7: How personally satisfying is your --?

	Not at all 1	2	3	4	Exceptionally 5	Total
Primary assignment	2%	20%	16%	46%	16%	81
Secondary project/activities	1%	6%	31%	47%	15%	81

D. Training for Peace Corps Assignment

This section reports Volunteers' assessments of the effectiveness of their Pre-Service Training and In-Service Training at post. In-Service Training (IST) includes: Reconnect; Technical IST; Mid-Service and Close of Service conferences; project management/leadership conferences; and other post-sponsored training sessions.

D1: (PCVs at post 18 months or less) How effective was your Pre-Service Training (PST) in preparing you to--

	Not effective	Poor	Adequate	Effective	Very Effective	NA/No training	Total
Manage cultural differences	4%	8%	25%	44%	19%		48
Deal with adjustment issues	4%	6%	19%	50%	19%	2%	48
Work with counterparts/community partners	6%	8%	42%	38%	6%		48
Use language needed in work and social interactions		10%	25%	44%	21%		48
Perform technical aspects of your work	6%	25%	33%	25%	10%		48
Work on your project goals and objectives	6%	15%	40%	33%	6%		48
Conduct a participatory community needs assessment (e.g., PACA)	2%	10%	25%	46%	15%	2%	48
Monitor your project goals and outcomes	6%	21%	33%	33%	6%		48
Maintain your physical health	4%	15%	23%	31%	25%	2%	48
Maintain your mental/emotional health	4%	23%	34%	23%	15%		47
Maintain your personal safety and security	2%	2%	19%	35%	38%	4%	48

D5: How effective was your In-Service Training (IST) in preparing you to--

	Not effective	Poor	Adequate	Effective	Very Effective	NA/No training	Total
Manage cultural differences	5%	4%	21%	45%	20%	5%	76
Deal with adjustment issues	3%	9%	26%	43%	14%	4%	76
Build and strengthen working relationships with counterparts/community partners	1%	4%	24%	42%	26%	3%	76
Use language needed in work and social interactions		9%	29%	36%	19%	7%	75
Perform technical aspects of your work	1%	26%	21%	26%	24%	1%	76
Work on your project goals and objectives	3%	8%	43%	25%	20%	1%	75
Conduct a participatory community needs assessment (e.g.,PACA)	4%	8%	18%	38%	17%	14%	76
Monitor project goals and outcomes	3%	13%	37%	31%	11%	5%	75
Maintain your physical health	1%	8%	20%	36%	21%	13%	75
Maintain your mental/emotional health	4%	8%	30%	34%	13%	11%	76
Maintain your personal safety and security	1%	1%	24%	34%	28%	12%	76

D8: Did you have this skill before joining the Peace Corps?

	No/ No answer	Yes	Total
Skills specific to my assignment	36	44	80
Assessing community needs	56	22	78
Organizing/implementing community activities	40	39	79
Building capacity of local organizations	65	14	79
Monitoring, reporting, and evaluating my work	27	52	79
Designing and implementing training sessions	49	30	79

D8: Is the skill needed for your Peace Corps work?

	No/ No answer	Yes	Total
Skills specific to my assignment	7	73	80
Assessing community needs	5	75	80
Organizing/implementing community activities	3	76	79
Building capacity of local organizations	12	68	80
Monitoring, reporting, and evaluating my work	4	76	80
Designing and implementing training sessions	11	69	80

D8: Have you had adequate Peace Corps training to acquire the skill?

	No/ No answer	Yes	Total
Skills specific to my assignment	15	51	66
Assessing community needs	9	67	76
Organizing/implementing community activities	12	58	70
Building capacity of local organizations	24	48	72
Monitoring, reporting, and evaluating my work	19	52	71
Designing and implementing training sessions	28	43	71

E. Volunteer Assignment Goals and Impact

This section reports Volunteers' self-assessments of their impact on the individuals and organizations in the communities in which they serve. At the end of this section, Volunteers' third goal activities, participation in Coverdell World Wise School/Correspondence Match (CWWS/CM) and use of Peace Corps resources to support their work are reported in questions.

E1: To what extent does your Volunteer work assignment address the following?

	Not at all 1	2	3	4	Exceptionally 5	NA	Total
Meets the objectives of the project plan	4%	7%	21%	40%	25%	4%	81
Builds local capacity for sustainability		16%	20%	49%	12%	2%	81
Involves local people in planning and implementing activities		2%	28%	44%	22%	2%	81
Complements other local development activities		9%	30%	41%	17%	4%	81
Transfers skills to host country individuals and organizations		1%	24%	60%	12%	2%	80
Mobilizes host country nationals (HCNs) to volunteer	10%	17%	35%	22%	5%	11%	81
Helps promote a better understanding of Americans on the part of the peoples served (goal 2)		6%	15%	36%	41%	2%	81
Helps promote a better understanding of other peoples on the part of Americans (goal 3)	1%	6%	18%	36%	34%	5%	80

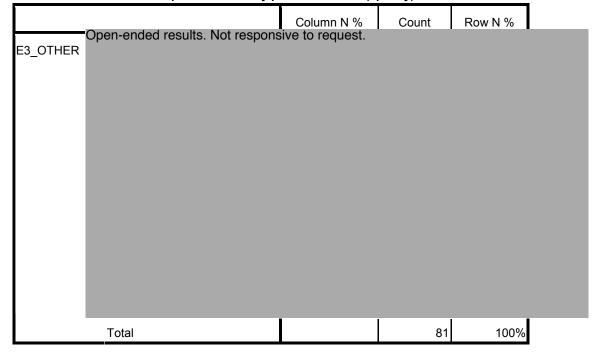
E2: To what extent does your host community--?

	Not at all 1	2	3	4	Exceptionally 5	NA	Total
Need the assistance that you provided		21%	18%	42%	18%		33
Want the assistance that you provided	6%	27%	18%	36%	12%		33

E3: How much impact does your assignment have on the capacities of your host counterparts/community partners?

	None 1	2	3	4	Exceptional 5	NA	Total
Ability to access information (e.g., library, Internet, etc.)	20%	20%	32%	17%	2%	9%	81
Leadership skills		6%	36%	42%	12%	4%	81
Planning and management	1%	10%	30%	42%	15%	2%	81
Problem solving/critical thinking	1%	10%	40%	42%	2%	5%	81
Self-esteem	2%	6%	31%	38%	16%	6%	81
Technical skills	2%	9%	36%	44%	6%	2%	80
Use of local resources	4%	7%	38%	40%	9%	2%	81
Use of external resources (e.g., grants, international NGOs)	14%	17%	26%	30%	6%	7%	81
Better understanding of Americans	1%	9%	20%	26%	40%	4%	80
Other: Please specify below	5%			5%		91%	22


E3: How much impact does your assignment have on the capacities of your host counterparts/community partners? Other (specify)



E4: How much impact does your assignment have on the capacities of your host individuals with whom you work?

	None 1	2	3	4	Exceptional 5	NA	Total
Ability to access information (e.g., library, Internet, etc.)	24%	15%	23%	25%	8%	5%	79
Leadership skills	4%	10%	36%	34%	14%	2%	80
Planning and management	5%	10%	34%	41%	8%	2%	80
Problem solving/critical thinking	2%	12%	36%	40%	5%	4%	80
Self-esteem	2%	8%	22%	46%	18%	4%	80
Technical skills	4%	4%	38%	44%	8%	4%	80
Use of local resources	2%	10%	44%	30%	10%	4%	80
Use of external resources (e.g., grants, international NGOs)	23%	15%	27%	23%	5%	8%	79
Better understanding of Americans		8%	12%	34%	40%	6%	80
Other: Please specify below	14%				5%	81%	21

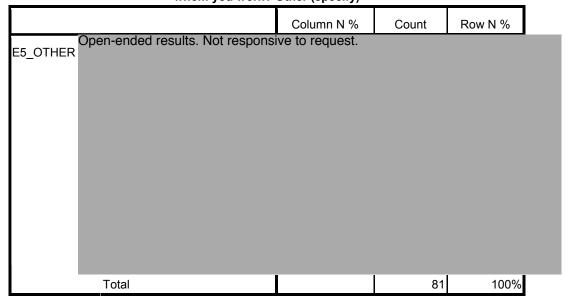
E4: How much impact does your assignment have on the capacities of your host individuals with whom you work? Other (specify)



E5: To what extent does your assignment enhance the capacities of organizations with whom you work?

	None 1	2	3	4	Exceptional 5	NA	Total
Identifying and prioritizing organizational needs	11%	12%	26%	32%	6%	11%	80
Leadership	10%	14%	22%	34%	8%	12%	80
Management	11%	12%	25%	32%	5%	14%	80
Monitoring and evaluation	14%	22%	32%	18%	1%	12%	80
Planning and implementing organizational activities	9%	10%	34%	29%	5%	14%	80
Teamwork/participatory decision-making	8%	11%	29%	31%	8%	14%	80
Use of local resources	10%	12%	36%	24%	6%	11%	80
Ability to mobilize, manage, and sustain local volunteers	12%	26%	29%	19%	2%	11%	80
Other: Please specify below	12%		4%	4%	4%	77%	26

E5: To what extent does your assignment enhance the capacities of organizations with whom you work? Other (specify)



E6: How effective have you been in transferring knowledge and skills to help the following persons or groups build their capacities?

	Not at all 1	2	3	4	Exceptionally 5	NA	Total
Your counterpart/community partner	2%	9%	14%	57%	12%	6%	81
Another institution/organization	11%	27%	32%	22%		7%	81
Members of your host community	1%	10%	36%	41%	7%	5%	81
Other: Please specify below	5%			10%	5%	81%	21

E7: To what extent have HC individuals gained a better understanding of Americans? Includes "Too early to tell."

	Not at all	Minimally	Moderately	Considerably	Exceptionally	Too early to tell	Total
E7	0%	1%	24%	46%	21%	8%	80

E7: To what extent have HC individuals gained a better understanding of Americans? Excludes "Too early to tell."

	Not at all	Minimally	Moderately	Considerably	Exceptionally	Total
E7		1%	26%	50%	23%	74

E9. In which of the following third goal activities have you participated during your PC service?

	-	PCV Responses	% Doing This	Total PCVs Responding
\$E9Goal3Acts	Hosting American visitors	73	91%	
	Electronic updates	65	81%	
	Personal website or blog	41	51%	
	Hard copy/paper update	28	35%	
	Enrollment in the CWWS/CMS program	21	26%	
	While on home leave, spoke at a school or community group	17	21%	
	Pen pal program/letter exchange	11	14%	
	Other please specify	7	9%	
	Podcasted/created a slide show or video posted online	5	6%	
	Peace Corps Week activities	1	1%	
	Total			80

E9: When asked about third goal activities, Volunteer answered "No involvement in third goal activities."

	Have done third goal activities	No third goal activities	Total
Peace Corps' third goal is to "help promote a better understanding of other peoples on the part of Americans." In which of the following third goal activities, including your contact with family and friends, have you participated during your Peace Corps	99%	1%	81

E10: Would you recommend participation in the CWWS CMS to other Volunteers?

	I have not participated in	I have participated in CWWS/CM & would	I have participated in CWWS/CM and would	Total
	CWWS/CM.	recommend it	NOT recommend it	Total
E10	67%	23%	10%	78

E11: To what extent have Americans gained a better understanding of HCNs? Includes "Too early to tell."

	Not at all	Minimally	Moderately	Considerably	Exceptionally	Too early to tell	Total
E11	0%	10%	27%	47%	14%	2%	81

E11: To what extent have Americans gained a better understanding of HCNs? Excludes "Too early to tell."

	Not at all	Minimally	Moderately	Considerably	Exceptionally	Total
E11		10%	28%	48%	14%	79


E12: Which of the following resources have been useful to you in your third goal activities?

	Yes
Coverdell World Wise Schools staff (Useful)	8
Contact with other Peace Corps staff in Washington, D.C. (Useful)	3
Information at staging (Useful)	24
Information from your post sent to you before departure (Useful)	25
Internet (Useful)	59
Invitation kits (Useful)	24
Material in staging packet (Useful)	24
Peace Corps staff at post (e.g., World Wise School contact) (Useful)	19
Recruiting (Useful)	14
Resources available from Coverdell World Wise Schools (Useful)	6
Resources available on Peace Corps website (e.g., third goal section) (Useful)	13
Training on third goal (Useful)	10

E12: Which of the following resources would/will be helpful to you in your third goal activities?

	Yes
Coverdell World Wise Schools staff (Would be helpful)	16
Contact with other Peace Corps staff in Washington, D.C. (Would be helpful)	17
Information at staging (Would be helpful)	11
Information from your post sent to you before departure (Would be helpful)	16
Internet (Would be helpful)	12
Invitation kits (Would be helpful)	9
Material in staging packet (Would be helpful)	6
Peace Corps staff at post (e.g., World Wise School contact) (Would be helpful)	7
Recruiting (Would be helpful)	6
Resources available from Coverdell World Wise Schools(Would be helpful)	14
Resources available on Peace Corps website (e.g., third goal section) (Would be helpful)	16
Training on third goal (Would be helpful)	18
Other: Please specify below (Would/will be helpful)	2

E12: Other useful/helpful resources? Other (specify)



E13: Do you know about the Peace Corps Partnership Program (PCPP)?

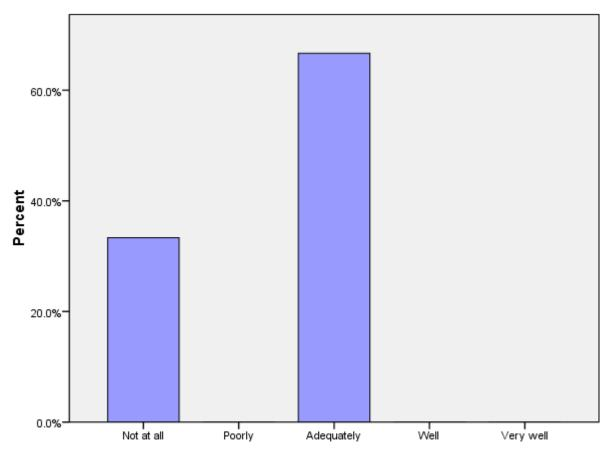
	No	Yes, but I haven't used it.	Yes, I have used it.	Total	
E13	6%	62%	32%	81	

F. Peace Corps Support

This section reports Volunteers' assessments of in-country Peace Corps.

F1 (PCVs at post 9+ months): How prepared for your arrival were the host people with whom you work?

	Not at all	Poorly	Adequately	Well	Very well	Total
F1	33%		67%			3



F1: When you arrived at your community, how prepared for your arrival were the host people with whom you work?

F2: How satisfied are you with the health care you received from your PCMO(s)?

	Not at all	Minimally	Adequately	Considerably	Exceptionally	Not Used	Total
F2		6%	14%	32%	48%		80

F3: How satisfied are you with the following support provided by in-country PC staff?

	Not at all 1	2	3	4	Completely 5	NA	Total
Administrative/logistical	1%	15%	17%	43%	23%		81
Cross-cultural		6%	26%	38%	27%	2%	81
Emotional	5%	12%	27%	37%	15%	4%	81
Feedback on my work reports	16%	26%	25%	17%	12%	4%	81
Job assignment	5%	19%	21%	28%	26%	1%	81
Language learning	1%	10%	22%	40%	27%		81
Medical	1%	6%	14%	30%	49%		81
Safety and security		2%	12%	24%	60%	1%	80
Site selection/preparation	11%	19%	20%	26%	23%	1%	81
Technical skills	9%	20%	16%	41%	14%	1%	81

F4: How satisfied are you with the PC time and resources allocated to mental health/adjustment

issues?

	Not at all satisfied	2	3	4	Completely satisfied 5	Total
F4	8%	16%	26%	36%	14%	80

F5: What level of PC support have you received to help cope with stress from issues such as HIV/AIDS, food insecurity, etc. in your community? (Including PCVs w/no need for support)

			•				
				Considerable	Exceptional	NA / I have no	
	No support	Minimal support	Adequate support	support	support	need for support	Total
F5	6%	16%	22%	9%	2%	44%	81

F5: What level of PC support have you received to help cope with stress from issues such as HIV/AIDS, food insecurity, etc. in your community? (Excluding PCVs w/no need for support)

	No support	Minimal support	Adequate support	Considerable support	Exceptional support	Total
F5	11%	29%	40%	16%	4%	45

F6: How would you rate your interaction with the Country Director in terms of the following?

	Not adequate	Adequate	Total
Responsiveness to my issues	14%	86%	79
Informative content	10%	90%	77
My comfort level discussing issues	29%	71%	78
Adequacy of visits	32%	68%	74

F6: How would you rate your interaction with the PTO/SRPTC in terms of the following?

	Not adequate	Adequate	Total		
Responsiveness to my issues	9%	91%	76		
Informative content	11%	89%	73		
My comfort level discussing issues	18%	82%	76		
Adequacy of visits	22%	78%	73		

F6: How would you rate your interaction with the APCD/Program Manager in terms of the following?

	Not adequate	Adequate	Total
Responsiveness to my issues	28%	72%	80
Informative content	36%	64%	77
My comfort level discussing issues	28%	72%	79
Adequacy of visits	23%	77%	78

F6: How would you rate your interaction with the PCMO in terms of the following?

	Not adequate	Adequate	Total
Responsiveness to my issues	6%	94%	79
Informative content	13%	87%	78
My comfort level discussing issues	3%	97%	78
Adequacy of visits	14%	86%	74

F6: How would you rate your interaction with the Safety and Security

Coordinator in terms of the following?

	Not adequate	Adequate	Total
Responsiveness to my issues	4%	96%	79
Informative content	8%	92%	77
My comfort level discussing issues	5%	95%	79
Adequacy of visits	9%	91%	74

F6: How would you rate your interaction with the Training Manager in terms of the following?

	Not adequate	Adequate	Total
Responsiveness to my issues	4%	96%	77
Informative content	5%	95%	76
My comfort level discussing issues	5%	95%	78
Adequacy of visits	6%	94%	72

F6: How would you rate your interaction with administrative staff in terms of the following?

	Not adequate	Adequate	Total
Responsiveness to my issues	13%	87%	76
Informative content	12%	88%	75
My comfort level discussing issues	9%	91%	78
Adequacy of visits	13%	87%	71

F6: How would you rate your interaction with other post staff (please specify) in terms of the following?

	Not adequate	Adequate	Total
Responsiveness to my issues	38%	62%	8
Informative content	33%	67%	9
My comfort level discussing issues	36%	64%	11
Adequacy of visits	44%	56%	9

F7: To what extent is your CD aware of Volunteer issues and concerns through interactions with Volunteers?

_	Not at all	Minimally	Adequately	Considerably	Completely	Total
F7	5%	15%	35%	40%	5%	80

F8: What is the most effective way you use to communicate with PC staff?

Most effective	Cellphone (voice)	54%	43
	Email/ Internet	20%	16
	In-person visits	16%	13
	Text messaging	5%	4
	Telephone at residence or work	5%	4
	Other. Please specify		
	Telephone not at residence or work		
	Letters		
	CB radio		
	Total	100%	80

F8: What is the second most effective way you use to communicate with PC staff?

Second most effective	Email/ Internet	42%	34
	Cellphone (voice)	31%	25
	Text messaging	14%	11
	Telephone at residence or work	6%	5
	In-person visits	6%	5
	Other. Please specify		
	Telephone not at residence or work		
	Letters		
	CB radio		
	Total	100%	80

F8: What is the third most effective way you use to communicate with PC staff?

(C11_THREE) Third most	In-person visits	38%	30
effective	Email/ Internet	31%	25
	Text messaging	19%	15
	Telephone at residence or work	5%	4
	Cellphone (voice)	5%	4
	Telephone not at residence or work	1%	1
	Letters	1%	1
	Other. Please specify		
	CB radio		
	Total	100%	80

F9: How do you rate the effectiveness of your communication resources for contacting in-country PC staff?

	Very poor	Poor	Adequate	Good	Excellent	Total
F9	1%	2%	31%	40%	26%	81

G. Your Safety and Security

This section reports on how safe and informed about their safety Volunteers feel. Their experiences with reported and unreported crimes are summarized.

G1: How safe do you feel ...?

	Not at All Safe	Often Safe	Adequately Safe	Usually Safe	Very Safe	Total
Where you live		2%	5%	28%	64%	81
Where you work		1%	6%	28%	64%	81
When you travel in-country		5%	10%	52%	33%	81
City where main Peace Corps office is located	4%	5%	21%	44%	26%	80

G2: Please indicate the number of times you experienced the following types of discrimination/harassment.

	Never	Once	2-5 times	6-10 times	11-25 times	26+ times	Total
Age	84.2%	3.5%	10.5%			1.8%	57
Anti-American	82.5%	8.8%	7.0%	1.8%			57
Disability	98.2%	1.8%					57
Gender	68.3%	10.0%	6.7%	5.0%	6.7%	3.3%	60
Racial/color	80.0%	6.7%	6.7%	3.3%		3.3%	60
Religious	93.0%	1.8%		3.5%		1.8%	57
Sexual (verbal)	54.2%	8.5%	8.5%	8.5%	3.4%	16.9%	59
Sexual (physical)	84.7%	13.6%	1.7%				59
Sexual orientation	100.0%						56

G2: Please indicate the number of times you reported discrimination/harassment events to PC.

	Never	Once	2-5 times	6-10 times	11-25 times	26+ times	Total
Age	100.0%						8
Anti-American	100.0%						7
Disability	100.0%						1
Gender	93.3%	6.7%					15
Racial/color	100.0%						8
Religious	100.0%						3
Sexual (verbal)	92.0%	4.0%	4.0%				25
Sexual (physical)	100.0%						8

G3: Please indicate the number of times you experienced the following types of crimes.

	Never	Once	2-5 times	6-10 times	11-25 times	26+ times	Total
Burglary	70.3%	21.9%	7.8%				64
Theft	59.7%	26.9%	10.4%	3.0%			67
Robbery	91.9%	6.5%	1.6%				62
Physical assault	93.3%	6.7%					60
Aggravated assault	100.0%						61
Sexual assault	95.1%	3.3%	1.6%				61
Rape	100.0%						61

G3: Please indicate the number of times you reported the following crimes to Peace Corps.

	Never	Once	2-5 times	6-10 times	11-25 times	26+ times	Total
Burglary	58.8%	41.2%					17
Theft	50.0%	41.7%	8.3%				24
Robbery	25.0%	75.0%					4
Physical assault	50.0%	50.0%					4
Sexual assault	100.0%						3

G4: If you did not report your experience with burglary, please your reason(s) for not reporting.

			% Reason Not	Total PCVs
		PCV Responses	Rptd	Responding
\$NoRpBurg	I felt it was too minor or common to report	12	86%	5
	It might hurt my relationship with the community	4	29%	4
	I did not think the PC could help	3	21%	
	Other	2	14%	
	I believed it could result in changing sites	1	7%	
	Concerns of a possible breach in confidentiality			
	Reporting might result in disciplinary action against me			
	Total			14

^{*}Percents may total to more than 100% since Volunteers were asked to "mark all that apply."

G4: If you did not report your experience with theft, please your reason(s) for not reporting.

		PCV Responses	% Reason Not Rptd	Total PCVs Responding
\$NoRpTheft	I felt it was too minor or common to report	13	76%	Responding
	I did not think the PC could help	5	29%	
	Other	1	6%	
	I believed it could result in changing sites			
	Concerns of a possible breach in confidentiality			
	Reporting might result in disciplinary action against me			
	It might hurt my relationship with the community			
	Total			17

^{*}Percents may total to more than 100% since Volunteers were asked to "mark all that apply."

G4: If you did not report your experience with robbery, please your reason(s) for not reporting.

		PCV Responses	% Reason Not	Total PCVs Responding
\$NoRpRobb	I did not think the PC could help I believed it could result in changing sites I felt it was too minor or common to report Concerns of a possible breach in confidentiality Reporting might result in disciplinary action against me It might hurt my relationship with the community	·	100%	Responding
	Other Total			1

^{*}Percents may total to more than 100% since Volunteers were asked to "mark all that apply."

G4: If you did not report your experience with physical assault, please your reason(s) for not reporting.

		PCV Responses	% Reason Not Rptd	Total PCVs Responding
\$NoRpPhAs	I did not think the PC could help	1	50%	
	I felt it was too minor or common to report	1	50%	
	Other	1	50%	
	I believed it could result in changing sites			
	Concerns of a possible breach in confidentiality			
	Reporting might result in disciplinary action against me			
	It might hurt my relationship with the community			
	Total			2

^{*}Percents may total to more than 100% since Volunteers were asked to "mark all that apply."

G4: If you did not report your experience with aggravated assault, please your reason(s) for not reporting.

		· ·		
		PCV Responses	% Reason Not Rptd	Total PCVs Responding
\$NoRpAgAs	I did not think the PC could help I believed it could result in changing sites I felt it was too minor or common to report Concerns of a possible breach in confidentiality Reporting might result in		Rptd	Responding
	disciplinary action against me It might hurt my relationship with the community Other Total			

^{*}Percents may total to more than 100% since Volunteers were asked to "mark all that apply."

G4: If you did not report your experience with sexual assault, please your reason(s) for not reporting.

		PCV Responses	% Reason Not Rptd	Total PCVs Responding
\$NoRpSxAs	I believed it could result in changing sites	2	67%	responding
	It might hurt my relationship with the community	2	67%	
	I felt it was too minor or common to report	1	33%	
	Concerns of a possible breach in confidentiality	1	33%	
	I did not think the PC could help			
	Reporting might result in disciplinary action against me			
	Other			
	Total			3

^{*}Percents may total to more than 100% since Volunteers were asked to "mark all that apply."

G4: If you did not report your experience with rape, please your reason(s) for not reporting.

		PCV Responses	% Reason Not Rptd	Total PCVs Responding
\$NoRpRape	I did not think the PC could help I believed it could result in changing sites I felt it was too minor or common to report Concerns of a possible breach in confidentiality Reporting might result in	·	Rptd	Responding
	disciplinary action against me It might hurt my relationship with the community Other Total			

^{*}Percents may total to more than 100% since Volunteers were asked to "mark all that apply."

H. Volunteers working in HIV/AIDS

This section reports Volunteers' involvement in HIV/AIDS and their perceived effectiveness of their HIV/AIDS related activities.

H1: Which of the following best describes your involvement in HIV/AIDS activities?

		HIV/AIDS work is	Involved in HIV/AIDS efforts,		
		HIV/AIDS WORK IS	nivialdo elloris,		
	HIV/AIDS work is	part of my	not	Not involved in	
	my primary	secondary	primary/secondary	any HIV/AIDS	
	assignment.	activities.	work	related activities	Total
H1		25%	49%	26%	81

H2: How well has PC training prepared you to undertake your HIV/AIDS activities?

	Not at all	Poorly	Adequately	Well	Very well	NA	Total
H2	8%	22%	40%	22%	7%	2%	60

H3: In working with HC individuals or groups, how would you rate the effectiveness of your specific HIV/AIDS activities? (Including the "Don't Know" responses)

	Seldom effective	Sometimes effective	Often effective	Almost always effective	Don't know	Total
НЗ	2%	32%	33%	13%	20%	60

H3: In working with HC individuals or groups, how would you rate the effectiveness of your specific HIV/AIDS activities? (Excluding the "Don't Know" responses)

	Seldom effective	Sometimes effective	Often effective	Almost always effective	Total
НЗ	2%	40%	42%	17%	48

I. Your Life in the Peace Corps

This section reports on Volunteers' descriptions of and adjustments to their living conditions, including stress factors and how Volunteers cope with stress.

I1: Have you lived with a host country individual or family?

	No, I have never lived with a host country individual	Yes, I lived with a host country individual or family	Yes, in my	Yes, both during	
	or f	only	during PST).	my community.	Total
11		1%	2%	96%	81

12: How often do you interact with HCNs in community/family social events?

		Several times a		Several times a		Less than once a	
	Daily	week	Weekly	month	Monthly	month	Total
12	53%	21%	9%	9%	5%	4%	81

13: How well can you communicate in the language used by most people in your

community?

	Not at all	Poorly	Adequately	Well	Very well	Total
13		2%	27%	36%	35%	81

I4: Do you have the following at your worksite?

		Sometimes or	
	Never	more often	Total
Electricity	52%	48%	79
Running water	11%	89%	79

I4: Do you have the following at your residence?

		Sometimes or	
	Never	more often	Total
Electricity	54%	46%	78
Running water	9%	91%	79

I5: How well do your PC experiences match the expectations you had before you became a

Volunteer?

	Not at all	Minimally	Moderately	Considerably	Exceptionally	Total
15	1%	10%	31%	47%	11%	81

17: To what extent do the following create stress and/or emotional health issues for you?

	Not at all stressful 1	2	3	4	Exceptionally stressful 5	NA	Total
Cultural issues	12%	30%	31%	19%	9%		81
Dealing with violence in country (e.g., civil unrest, domestic violence, corporal punishment)	38%	35%	9%	7%	4%	7%	81
Health/medical problems	21%	43%	21%	14%	1%		81
Issues including family, friends, loved ones in U.S.	25%	32%	23%	11%	9%		81
Isolation/loneliness	14%	30%	30%	14%	14%		81
Local language	23%	31%	27%	16%	2%	,	81
Primary assignment	14%	23%	31%	20%	10%	2%	81
Romantic relationships in- country	37%	15%	17%	9%	6%	16%	81
Interactions with other Volunteers	46%	31%	15%	5%	2%	1%	81
Interactions with PC Staff	32%	34%	15%	14%	5%		80
Safety and security	43%	35%	17%	1%	2%	1%	81
Other: Please specify below	29%			14%		57%	7

18: Please mark all of the typical ways in which you cope with stress.


		PCV Responses	% Using This Stress Reducer	Total PCVs Responding
\$I8LessStress	Talk with friends and family in US	65	80%	
	Talk with PCVs outside my community	64	79%	
	Pursue personal hobbies	60	74%	
	Leave the community for a time	55	68%	
	Get involved in other projects	48	59%	
	Do sports	44	54%	
	Talk with co-workers or friends (not PCVs)	33	41%	
	Talk with my host family	32	40%	
	Meditate	17	21%	
	Pray	17	21%	
	Talk with PCVs in my community	11	14%	
	Talk with PC in-country staff	9	11%	
	Do other activity (specify)	4	5%	
	Talk with Office of Special Services staff			
	Total			81

^{*}Percents total to more than 100% since Volunteers were asked to "mark all that apply."

18: Others I talk with to reduce stress

		Percent	Number	
I8.OTHRS.TEXT	Open-ended results. Not respor	nsive to requ	est.	
	Total	100%	81	

18: Other activities to reduce stress



18: When asked about ways of coping with stress, Volunteers

who answered "No stress"

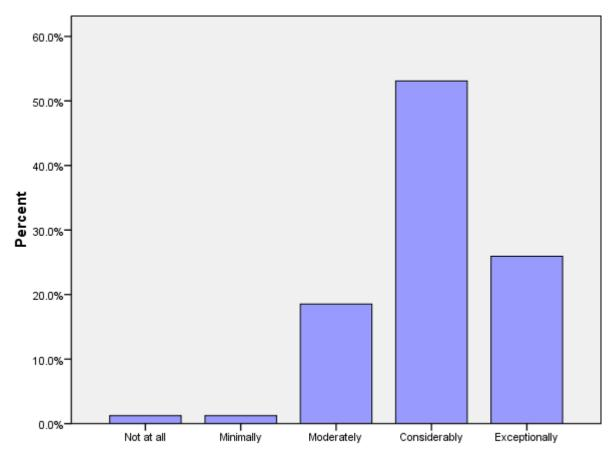
		Yes, I have no	
	No	stress	Total
I8.NOSTRESS	100%		81

J. Overall Assessment of Peace Corps Service

This section reports Volunteers' level of satisfaction with their Peace Corps service and their expectations about completing their service.

J1a: How personally rewarding do you find your overall Peace Corps service?

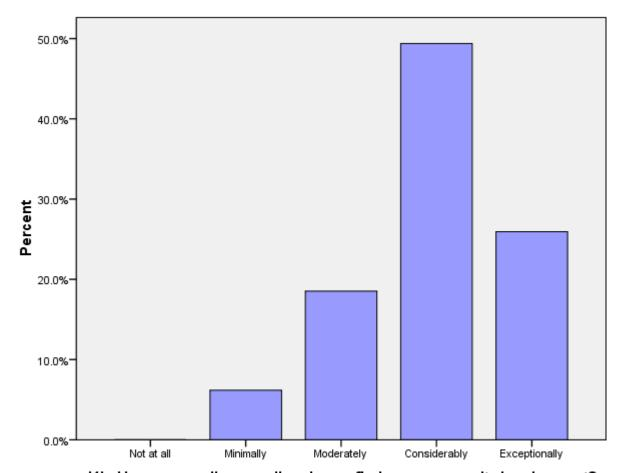
	Not at all	Minimally	Moderately	Considerably	Exceptionally	Total
J1A	1%	1%	19%	53%	26%	81



J1a: How personally rewarding do you find your overall Peace Corps service?

J1b: How personally rewarding do you find your community involvement?

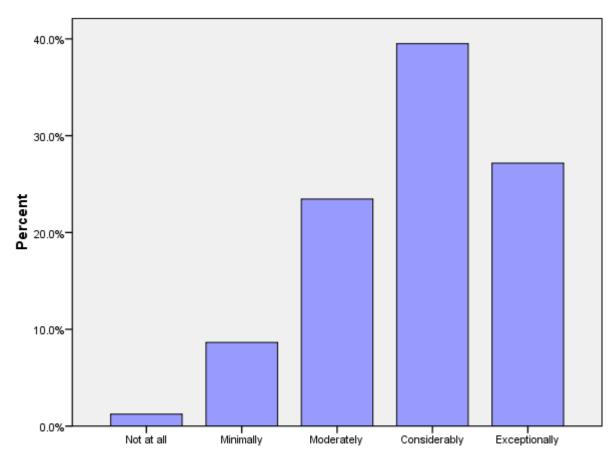
	Not at all	Minimally	Moderately	Considerably	Exceptionally	Total
J1B		6%	19%	49%	26%	81



J1b: How personally rewarding do you find your community involvement?

J1c: How personally rewarding do you find your experience with other Volunteers?

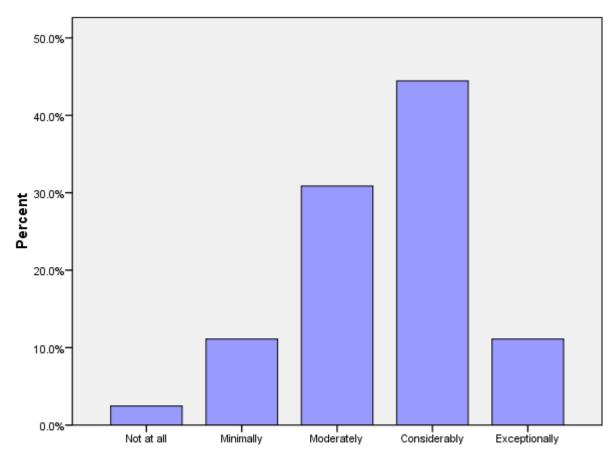
	Not at all	Minimally	Moderately	Considerably	Exceptionally	Total
J1C	1%	9%	23%	40%	27%	81



J1c: How personally rewarding do you find your experience with other Volunteers?

J1d: How personally rewarding do you find your work with counterparts/community partners?

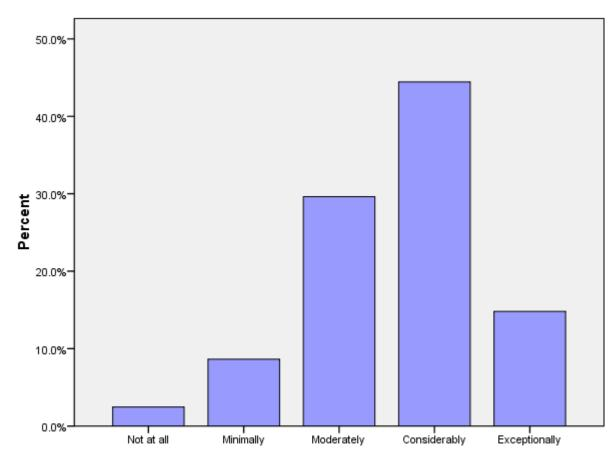
	Not at all	Minimally	Moderately	Considerably	Exceptionally	Total
J1D	2%	11%	31%	44%	11%	81



J1d: How personally rewarding do you find your work with counterparts/community partners?

J1e: How personally rewarding do you find your experience with other HCNs?

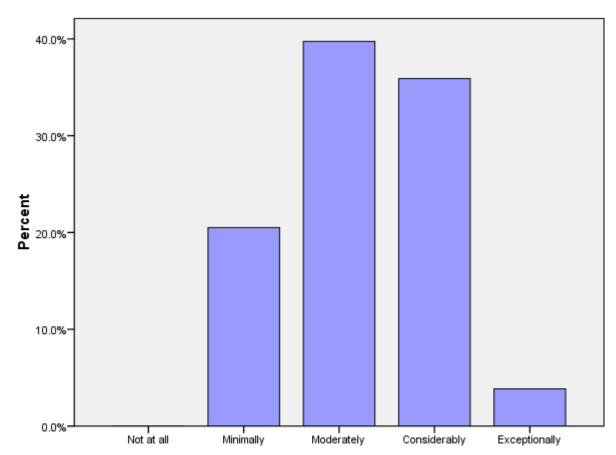
	Not at all	Minimally	Moderately	Considerably	Exceptionally	Total
J1E	2%	9%	30%	44%	15%	81



J1e: How personally rewarding do you find your experience with other HCNs?

J2a (PCVs at post 9 months+ months): Please rate how well you think you achieved Goal 1.

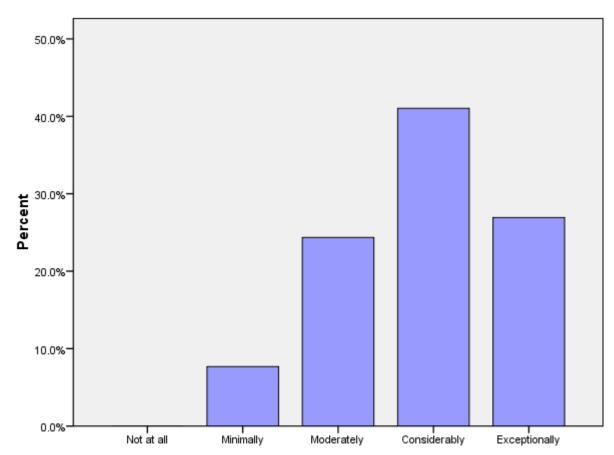
	Not at all	Minimally	Moderately	Considerably	Exceptionally	Total
J2A		21%	40%	36%	4%	78



J2a (PCVs at post 9 months+ months): Rate how well you think you achieved Goal 1.

J2b: (PCVs at post 9 months+ months): Please rate how well you think you achieved Goal 2.

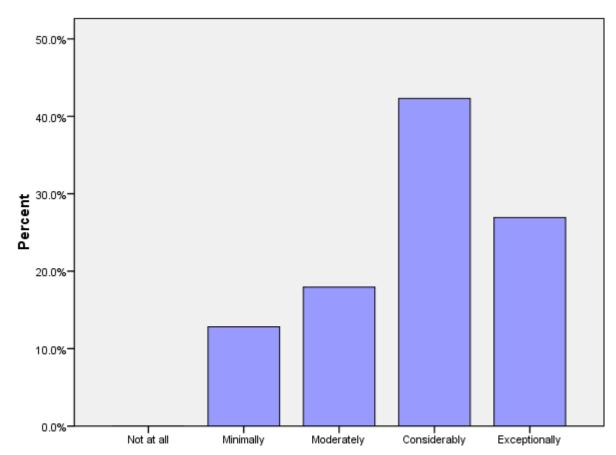
	Not at all	Minimally	Moderately	Considerably	Exceptionally	Total
J2B		8%	24%	41%	27%	78



J2b (PCVs at post 9 months+ months): Rate how well you think you achieved Goal 2.

J2c (PCVs at post 9 months+ months): Please rate how well you think you achieved Goal 3.

	Not at all	Minimally	Moderately	Considerably	Exceptionally	Total
J2C		13%	18%	42%	27%	78



J2c (PCVs at post 9 months+ months): Please rate how well you think you achieved Goal 3.

J3: Today, would you make the same decision to join the Peace Corps?

	No	Not likely	Possibly	Probably	Definitely	Total
J3	1%	1%	6%	17%	74%	81

J4: Would you recommend Peace Corps service to others you think are qualified?

	No	Not likely	Possibly	Probably	Definitely	Total
J4		4%	6%	17%	73%	81

J5: Do you intend to complete your Peace Corps service?

-	No	Not sure	Yes	Might extend	Total
J5	1%	1%	84%	14%	81

J6: Would your host country benefit most if the Peace Corps program was---?

			Refocused/redesig			
	Discontinued	Reduced	ned	Maintained as is	Expanded	Total
J6	2%	1%	38%	41%	17%	81

K. Activities After Peace Corps Service

This section reports on Volunteers' plans for after they have completed their Peace Corps Service.

K1: What are your plans after your Peace Corps service? Work in government.

	Gover	nment	
In the U.S.	In your host country	In another country	N
85%	23%	•	13

^{*} Percent of cases was used. Percentages will be greater than 100 since Volunteers were asked to select all that applied.

K1: What are your plans after your Peace Corps service? Work in the private sector.

	Private	Sector	
	In your host		
In the U.S.	country	In another country	N
93%	21%	21%	14

^{*} Percent of cases was used. Percentages will be greater than 100 since Volunteers were asked to select all that applied.

K1: What are your plans after your Peace Corps service? Work for an NGO.

NGO				
1. 1. 1. 0	In your host			
In the U.S.	country	In another country	N	
83%	33%	0%	6	

^{*} Percent of cases was used. Percentages will be greater than 100 since Volunteers were asked to select all that applied.

K1: What are your plans after your Peace Corps service? Work for PC Response.

Peace Corps Response				
In your host In the U.S. country In another country N				
50%	0%	50%	2	

^{*} Percent of cases was used. Percentages will be greater than 100 since Volunteers were asked to select all that applied.

K1: What are your plans after your Peace Corps service? Continue to participate in volunteer activities.

Volunteer Activities				
la tha III O	In your host	la anathan ann ann a		
In the U.S.	country	In another country	N	
100%	0%	0%	10	

^{*} Percent of cases was used. Percentages will be greater than 100 since Volunteers were asked to select all that applied.

K1: What are your plans after your Peace Corps service? Graduate school/academic credentialing.

Graduate School				
In the U.S.	In your host country In another country N			
	,	•		
100%	6%	12%	17	

^{*} Percent of cases was used. Percentages will be greater than 100 since Volunteers were asked to select all that applied.

K1: What are your plans after your Peace Corps service? Travel.

Travel					
In the U.S.	In your host country	In another country	N		
iii tile 0.3.	Country	in another country	11		
56%	11%	67%	18		

^{*} Percent of cases was used. Percentages will be greater than 100 since Volunteers were asked to select all that applied.

K1: What are your plans after your Peace Corps service? Other.

Other				
In the U.S.	In your host country	In another country	Z	
100%	,	•	4	

^{*} Percent of cases was used. Percentages will be greater than 100 since Volunteers were asked to select all that applied.

K2:How prepared do you feel to share your Peace Corps experience and knowledge of your host country with others in the United States when you return?

	Not at all	Minimally	Moderately	Considerably	Total
How prepared do you feel to	0%	3%	45%	52%	
share your Peace Corps					
experience and knowledge of					
your host country with others in					33
the United States when you					
return?					

K3: How well do you feel Peace Corps has prepared you for life in the U. S. after you return?

	Not at all	Minimally	Moderately	Considerably	Exceptionally	Total
How well do you feel Peace	3%	6%	39%	39%	12%	
Corps has prepared you for life						
in the U. S. after your return?						33

K6: Have your life/career goals changed because of your Peace

Corps service?

	No	Yes	Total
Have your life/career goals	57%	43%	
changed because of your			
Peace Corps service?			30

K7: How well informed are you about the following opportunities for returned Volunteers:

	Not informed	Somewhat informed	Well informed	N
Peace Corps Response	3%	18%	79%	33
Peace Corps' Fellows/USA program	9%	45%	45%	33
Noncompetitive eligibility	3%	42%	55%	33
RPCV Career Center in Washington, D.C.	24%	42%	33%	33
Returned Volunteer Services	34%	41%	25%	32

K8: How did you first learn about the Fellows/USA program?

Learn about Fellows/USA	PC Website	48%	n.
program	From a recruiter	23%	
	Word of mouth	23%	ii.
	At COS Conference	16%	ii.
	From staff in the host country's PC office	16%	
	At PST	6%	1
	Other	6%	1
	Hotline	3%	1
	University website	3%	i.
	At IST	0%	i.
	Mid-service mailing from PC	0%	i.
	At post's information resource center	0%	
	N		31

^{*} Percent of cases was used. Percentages will be greater than 100 since Volunteers were asked to select all that applied.

K9: Which of the following resources do you think will be helpful as you exit Peace Corps service?

Peace Corps service?					
K9 Resources	Career Resource Manual	61%			
	List of RPCVs willing to talk to me about their careers	58%			
	Applying to federal government with RPCV noncompetitive eligibility	52%			
	Electronic newsletter with job postings and career advice	48%			
	Access to free job bulletins	45%			
	RPCV Handbook	39%			
	RPCV career conferences	27%			
	Guide to speaking about my PC service to others (third goal)	24%			
	Connection with RPCVs through a mentoring program	24%			
	RPCV job search webinars	21%			
	Self-assessment software (SIGI 3)	18%			
	Other	9%			
	NOT SURE	6%			
	N		33		

^{*} Percent of cases was used. Percentages will be greater than 100 since Volunteers were asked to select all that applied.

K10: Which of the following third goal (helping promote a better understanding of peoples on the part of Americans) activities do you plan to do when you return to the U. S.?

	-		
K10 Third Goal	Continue with volunteerism and service learning	79%	
	Speak to a group of adults about my experience	52%	
	Speak to school age children about my experience	48%	
	Write stories from my PC service on my own	45%	
	Join a RPCV group	39%	
	Participate in PC Week	12%	
	Obtain and use PC third goal resources	12%	
	NOT SURE	12%	
	Other	6%	
	Write stories from my PC		
	service in conjunction with CWWS	3%	
	N		33

^{*} Percent of cases was used. Percentages will be greater than 100 since Volunteers were asked to select all that applied.