

Peace Corps Volunteer 2009 Annual Volunteer Survey

Peru October 4, 2009

Office of Strategic Information, Research and Planning

Table of Contents

Introduction to the 2009 Annual Volunteer Survey Report	<u>3</u>
Overview of the Post's 2009 Volunteer Survey Respondents	4
A. Applying to the Peace Corps	6
B. Preparation for the Peace Corps	8
C. Your Peace Corps Assignment	9
D. Training for Peace Corps Assignment	15
E. Volunteer Assignment Goals and Impact	19
F. Peace Corps Support	27
G. Your Safety and Security	35
H. Volunteers working in HIV/AIDS	44
I. Your Life in the Peace Corps	45
J. Overall Assessment of Peace Corps Service	49
K. Activities After Peace Corps Service	58

Introduction to the 2009 Annual Volunteer Survey Report

This country report contains the tables and charts from the Volunteers in your country who completed the 2009 Annual Volunteer Survey (AVS). The results provide a picture of the activities, experiences and views of Peace Corps Volunteers in 2009. The results show areas where Volunteers' needs are met and identify areas where improvements may be needed. The survey was fielded from May through August 2009.

A core set of questions was asked of all Volunteers. For the first time, Volunteers were also asked a series of questions relevant to their time in country:

- Volunteers in country 8 or less months were asked about applying to and preparing for the Peace Corps.
- Volunteers in country 18 or less months were asked about the effectiveness of their preservice training (PST).
- Volunteers in country 19 or more months were asked about their post-service plans, as well as the Peace Corps' resources for their post-service transition.

Tables and graphs are labeled by survey section and the survey question. The tables show the <u>percent</u> of post respondents that selected each choice and the <u>total number</u> of post respondents that answered the question. The number of responses for each question will vary, depending on:

- whether the question was asked of all Volunteers or only the Volunteers in-country a certain number of months and
- how many of the Volunteers who were "eligible" to answer the question did respond.

Most survey questions asked respondents to select only one from a set of choices. The percentages for the "select one" responses add up to 100 percent. Other questions asked Volunteers to "mark all that apply" in situations, for example, where it is likely that respondents are involved in more than one secondary activity. The percentages of the "mark all that apply" responses will total more than 100 percent; each percentage equals the number of respondents selecting that choice divided by the number of respondents who answered the question.

Posts are encouraged to compare these 2009 results with the 2006 and 2008 survey results to note trends and changes over time. Because questions are revised from one survey to the next, a crosswalk between the 2008 and 2009 questions is posted on the OSIRP intranet page under 2009 AVS Reports "Reference Documents." The earlier 2008 survey global, regional and post reports are also posted on the OSIRP Intranet page.

Volunteers' extensive narrative responses to the 29 open-ended questions on the survey are in the post's 2009 Annual Volunteer Survey Open Ended Reponses report. All Volunteers' narrative responses to key questions will be analyzed for global themes and presented in a later report.

The number of surveys for each post includes surveys submitted online by Volunteers and completed paper surveys sent to the Peace Corps headquarters for hand-entry into the online survey system. The final count may include mostly completed partial surveys added to the final dataset after the survey closed.

Overview of the Post's 2009 Volunteer Survey Respondents

This overview presents basic information about the characteristics of Volunteers who completed the 2009 Annual Volunteer Survey at post.

Completed Surveys by Months in Country

	8 months or less		9 to 18 months		19 months or more		Total	
	Number	Percent	Number	Percent	Number	Percent	Number	Percent
Months3grp	7	7%	50	51%	41	42%	98	100%

L1: What is your age?

	20-29	30-49	50+	Total	
AGE3grp	96%	4%	0%	93	

L2: What is your gender?

	Female	Male	Total	
GENDER	51%	49%	95	

Completed surveys by project.

	Count	Column N %
Community-Based Environmental Management	20	20%
Community Health Promotion	20	20%
Small Business Development	23	23%
Water and Sanitation Project	11	11%
Youth Development	24	24%
Other. Please specify		
Total	98	100%

C2: Which best describes the focus of your primary assignment/work?

		Percent	Number
C2	Youth development	22%	22
	Business education/advising	19%	19
	Health extension	17%	17
	Environmental education	14%	14
	Water sanitation	10%	10
	Other: Please specify	5%	5
	Forestry/parks	3%	3
	HIV/AIDS	2%	2
	Community development	2%	2
	Teacher training	1%	1
	English teaching	1%	1
	NGO development	1%	1
	Agriculture/fish/livestock	1%	1
	Urban & regional planning/municipal development		
	Other education		
	Math/science teaching		
	Agroforestry		
	Information & communications technology (ICT)		
	Total	100%	98

C2.TEXT: Which of the following initiatives does your primary work include? Other (specify)

	, i	,	\ 1 3 /	_
		PERCENT	NUMBER	
C2.TEXT	Open-ended results. Not responsive to request.			
	_			
	_			
	_			
	_			
	_			
	Total	100%	98	

A. Applying to the Peace Corps

This section reports Volunteers' motivations in applying and accepting a Peace Corps assignment.

A1: How important were the following factors in accepting a PC assignment?

	Not Important	Somewhat important	Important	NA	Total
Different culture			100%		7
Work experience		14%	86%		7
Help others			100%		7
International experience			100%		7
Language		14%	86%		7
Personal growth			100%		6
U. S. job market	29%	71%			7
Serve my country	14%	71%	14%		7
Travel/adventure		29%	71%		7
Other: Please specify below	25%			75%	4

A1_OTHER: How important were the following factors in accepting a PC assignment? Other (specify)

		PERCENT	NUMBER
A1_OTHER		100%	98
	Total	100%	98

A2. What prompted you to apply to the PC? Mark all that apply.

		PCV Responses	% Involved in Initiative	Total PCVs Responding
What prompted you to apply to PC	Personal interest in the Peace Corps	6	86%	
	Returned Peace Corps Volunteer (e.g., someone you met or know personally	5	71%	
	Peace Corps website	3	43%	
	Peace Corps campus or community information session	2	29%	
	Peace Corps recruiter	1	14%	
	Peace Corps material in the mail	1	14%	
	Other: Please specify	1	14%	
	Returned Peace Corps Volunteer who spoke to your school or group about the Peace Corps			
	Article or book about the Peace Corps			
	Radio, TV, or print advertisement			
	Total			7

Percents may total to more than 100% since Volunteers were asked to "Mark all that apply."

A2.OTHER.TEXT: What prompted you to apply to the PC? Other (specify)

		PERCENT	NUMBER	
A2.OTHER.TEXT	Open-ended results. Not resp	onsive to requ	iest.	
	Total	100%	98	

B. Preparation for the Peace Corps

This section reports on Volunteers' assessment of the materials and information available before their service.

B1: How useful was the information on the PC website in preparing you for the realities of living and working as a Volunteer?

						Don't know (did	
	Not at all 1	2	3	4	Extremely 5	information)	Total
B1		14%	29%	29%	29%		7

B2: How useful were the PC materials about your country in helping you prepare for your service?

	Not at all 1	2	3	4	Evtromoly 5	Don't know (did not access information)	Total
	NOT at all 1	2	S	4	Extremely 5	iniormation)	Total
B2			14%	71%	14%		7

B3: How useful were the materials you received from the PC about your primary assignment in helping you prepare for your service?

				,			
						Don't know (did	
						not access	
	Not at all 1	2	3	4	Extremely 5	information)	Total
В3		43%	29%	29%			7

B4: How useful were the materials you received from the PC regarding the need for flexibility in adapting to your work?

						Don't know (did	
						not access	
	Not at all 1	2	3	4	Extremely 5	information)	Total
B4				57%	29%	14%	7

B7: How prepared do you feel to meet the challenges of PC service?

	Not at all 1	2	3	4	Exceptionally 5	Total
B7			29%	71%		7

C. Your Peace Corps Assignment

This section reports Volunteers' primary assignment work and secondary activities. The term "primary assignment" refers to the Volunteers' assignment which is part of an overall project plan designed by your host country partners and in-country Peace Corps staff.

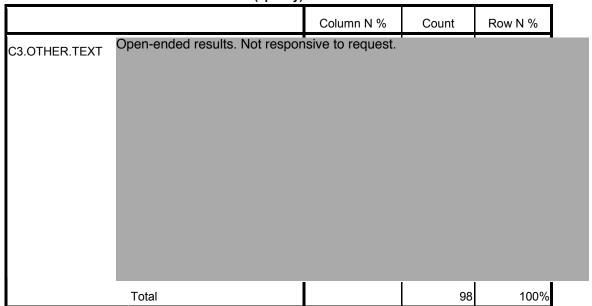
C3: Which of the following activities does your primary assignment/work include? Mark all that apply.

		арріу.		
		DOV D	% Involved in	Total PCVs
	-	PCV Responses	Initiative	Responding
\$C3PrmAct	Working with youth	60	61%	
	Working with NGO(s)	34	35%	
	Environment work	33	34%	
	Nutrition education	29	30%	
	HIV/AIDS	28	29%	
	Water and sanitation	25	26%	
	English teaching	24	24%	
	Income generation	23	23%	
	Business advertising	21	21%	
	Girls' education	19	19%	
	Natural resources management	19	19%	
	Rural development	19	19%	
	Microenterprise development	18	18%	
	Sports/fitness	15	15%	
	Information and communications technology	13	13%	
	(ICT)	10	10 /0	
	Arts	12	12%	
	Household food security	12	12%	
	WID/GAD	12	12%	
	Community food security (production/marketing)	10	10%	
	World Wise Schools/ Correspondence Match	10	10%	

Working with special groups (e.g., disabled, elderly, ethnic	8	8%	
minorities, orphans) Other: Please specify	8	8%	
Biodiversity conservation	7	7%	
Urban development/municipal development	7	7%	
Mobilize host country nationals (HCNs) to volunteer	6	6%	
Literacy	5	5%	
Child survival	4	4%	
Library development	4	4%	
Total			98

Percents may total to more than 100% since Volunteers were asked to "Mark all that apply."

C3: Which of the following activities does your primary assignment/work include? Other (specify)



C4: Hours Spent on Primary Assignment During Average Work Week

	None	1-10 hrs	11-20 hrs	21-30 hrs	31-40 hrs	More than 40 hrs	Total
C4Hrs6grp		22%	41%	19%	15%	4%	96

C4: How many hours do you spend on your primary assignment during an average work week?

_	All Volunteers	Average	Lowest reported	Highest reported	Did not answer
C4	98	21.7	3	70	2

C5: Which of the following do your secondary activities (other than your primary assignment work) include? Mark all that apply.

		PCV Responses	% Involved in Initiative	Total PCVs Responding
\$C5SecAct	English teaching	49	53%	
	Working with youth	44	47%	
	Sports/fitness	36	39%	
	Arts	24	26%	
	HIV/AIDS	22	24%	
	Nutrition education	22	24%	
	Environment work	19	20%	
	World Wise Schools/ Correspondence Match	18	19%	
	Library development	17	18%	
	Working with NGO(s)	16	17%	
	Working with special groups (e.g., disabled, elderly, ethnic minorities, orphans)	13	14%	
	Girls' education	11	12%	

			-
Information and communications technology (ICT)	11	12%	
Business advertising	9	10%	5
Income generation	9	10%	5
Literacy	8	9%	
Rural development	6	6%	
Biodiversity conservation	5	5%	
Microenterprise development	5	5%	
Natural resources management	5	5%	1
Water and sanitation	5	5%	
Other: Please specify	5	5%	
Mobilize host country nationals (HCNs) to volunteer	4	4%	
Urban development/municipal development	4	4%	s
WID/GAD	4	4%	
Household food security	3	3%	
Child survival			
Community food security (production/marketing)			
Total			93

Percents may total to more than 100% since Volunteers were asked to "Mark all that apply."

C5: Which of the following do your secondary activities include? Other (specify)

		Column N %	Count	Row N %	
C5.OTHER.TEXT	Open-ended results. Not respor	nsive to request.			
	Total		98	100%	

C5: No Secondary Activities

	-	Percent	Number
C5.NONE	No	95%	93
	Yes	5%	5
	Total	100%	98

C6: Hours Spent on Secondary Activities During Average Work Week

	None	1-10 hrs	11-20 hrs	21-30 hrs	31-40 hrs	More than 40 hrs	Total
C6Hrs6grp		69%	22%	8%	1%		97

C6. How many hours do you spend on secondary activities during an average work week?

	All Volunteers	Average	Lowest reported	Highest reported	Did not answer
C6	98	10.8	1	40	1

C7: How personally satisfying is your--?

	Not at all 1	2	3	4	Exceptionally 5	Total
Primary assignment		10%	24%	46%	19%	98
Secondary project/activities	4%	3%	25%	46%	21%	95

D. Training for Peace Corps Assignment

This section reports Volunteers' assessments of the effectiveness of their Pre-Service Training and In-Service Training at post. In-Service Training (IST) includes: Reconnect; Technical IST; Mid-Service and Close of Service conferences; project management/leadership conferences; and other post-sponsored training sessions.

D1: (PCVs at post 18 months or less) How effective was your Pre-Service Training (PST) in preparing you to--

	Not effective	Poor	Adequate	Effective	Very Effective	NA/No training	Total
Manage cultural differences			16%	47%	37%		57
Deal with adjustment issues		5%	16%	52%	27%		56
Work with							
counterparts/community		12%	44%	35%	9%		57
partners	,						
Use language needed in		5%	18%	32%	46%		57
work and social interactions	,	370	1070	J2 /0	4070		37
Perform technical aspects of	9%	25%	30%	18%	18%	2%	57
your work	0 70	2070	0070	1070	1070	270	07
Work on your project goals	4%	11%	25%	32%	28%	2%	57
and objectives	770	1170	2070	02 <i>7</i> 0	2070	270	07
Conduct a participatory							
community needs		16%	21%	35%	23%	5%	57
assessment (e.g., PACA)							
Monitor your project goals	2%	11%	37%	40%	7%	4%	57
and outcomes	270	1170	07.70	10 70	7,0	170	07
Maintain your physical health		2%	19%	42%	33%	4%	57
Maintain your	2%	7%	16%	40%	32%	4%	57
mental/emotional health	2%	1%	10%	40%	32%	4%	57
Maintain your personal safety			140/	400/	400/	20/	F-7
and security			11%	46%	42%	2%	57

D5: How effective was your In-Service Training (IST) in preparing you to--

	Not effective	Poor	Adequate	Effective	Very Effective	NA/No training	Total
Manage cultural differences		1%	27%	40%	9%	23%	86
Deal with adjustment issues		5%	28%	37%	9%	21%	86
Build and strengthen working relationships with counterparts/community partners		8%	17%	43%	24%	7%	86
Use language needed in work and social interactions	1%	8%	17%	34%	19%	21%	86
Perform technical aspects of your work	1%	9%	22%	36%	20%	12%	86
Work on your project goals and objectives	1%	2%	20%	43%	29%	5%	86
Conduct a participatory community needs assessment (e.g.,PACA)		6%	24%	38%	8%	23%	86
Monitor project goals and outcomes	1%	8%	23%	41%	17%	9%	86
Maintain your physical health	1%	6%	15%	33%	14%	31%	86
Maintain your mental/emotional health	1%	5%	13%	36%	15%	30%	86
Maintain your personal safety and security		1%	15%	35%	19%	30%	86

D8: Did you have this skill before joining the Peace Corps?

	No/ No answer	Yes	Total
Skills specific to my assignment	42	56	98
Assessing community needs	76	20	96
Organizing/implementing community activities	42	55	97
Building capacity of local organizations	78	19	97
Monitoring, reporting, and evaluating my work	34	63	97
Designing and implementing training sessions	71	26	97

D8: Is the skill needed for your Peace Corps work?

	No/ No answer	Yes	Total
Skills specific to my assignment	5	92	97
Assessing community needs	1	95	96
Organizing/implementing community activities	2	94	96
Building capacity of local organizations	8	89	97
Monitoring, reporting, and evaluating my work	3	94	97
Designing and implementing training sessions	10	87	97

D8: Have you had adequate Peace Corps training to acquire the skill?

	No/ No answer	Yes	Total
Skills specific to my assignment	23	64	87
Assessing community needs	9	86	95
Organizing/implementing community activities	13	80	93
Building capacity of local organizations	31	59	90
Monitoring, reporting, and evaluating my work	14	76	90
Designing and implementing training sessions	21	71	92

E. Volunteer Assignment Goals and Impact

This section reports Volunteers' self-assessments of their impact on the individuals and organizations in the communities in which they serve. At the end of this section, Volunteers' third goal activities, participation in Coverdell World Wise School/Correspondence Match (CWWS/CM) and use of Peace Corps resources to support their work are reported in questions.

E1: To what extent does your Volunteer work assignment address the following?

	Not at all 1	2	3	4	Exceptionally 5	NA	Total
Meets the objectives of the project plan		2%	27%	47%	24%		98
Builds local capacity for sustainability	2%	10%	40%	34%	14%		98
Involves local people in planning and implementing activities		8%	23%	42%	27%		98
Complements other local development activities	4%	7%	31%	38%	20%		98
Transfers skills to host country individuals and organizations	1%	5%	25%	53%	16%		97
Mobilizes host country nationals (HCNs) to volunteer	10%	32%	27%	16%	11%	4%	98
Helps promote a better understanding of Americans on the part of the peoples served (goal 2)		4%	15%	41%	39%	1%	98
Helps promote a better understanding of other peoples on the part of Americans (goal 3)	2%	5%	18%	31%	41%	3%	98

E2: To what extent does your host community--?

	Not at all 1	2	3	4	Exceptionally 5	NA	Total
Need the assistance that you provided		10%	27%	32%	32%		41
Want the assistance that you provided	2%	17%	29%	29%	22%		41

E3: How much impact does your assignment have on the capacities of your host counterparts/community partners?

	None 1	2	3	4	Exceptional 5	NA	Total
Ability to access information (e.g., library, Internet, etc.)	15%	27%	23%	20%	7%	7%	98
Leadership skills	2%	12%	33%	43%	7%	3%	98
Planning and management	2%	9%	29%	42%	15%	3%	98
Problem solving/critical thinking	3%	12%	41%	35%	6%	3%	98
Self-esteem	6%	22%	22%	31%	11%	7%	98
Technical skills	8%	12%	29%	38%	9%	4%	98
Use of local resources	4%	16%	32%	29%	15%	4%	98
Use of external resources (e.g., grants, international NGOs)	17%	18%	29%	22%	8%	5%	98
Better understanding of Americans	3%	5%	17%	39%	32%	4%	98
Other: Please specify below				3%	3%	94%	31

E3: How much impact does your assignment have on the capacities of your host counterparts/community partners? Other (specify)

		Column N %	Count	Row N %	
E3_OTHER	Open-ende	d results. Not res	sponsive to re	equest.	
_					
	Total		98	100%	

E4: How much impact does your assignment have on the capacities of your host individuals with whom you work?

	None 1	2	3	4	Exceptional 5	NA	Total
Ability to access information (e.g., library, Internet, etc.)	10%	17%	33%	23%	11%	5%	98
Leadership skills	1%	4%	44%	39%	12%		98
Planning and management	1%	21%	34%	38%	6%		98
Problem solving/critical thinking	3%	21%	31%	40%	5%		98
Self-esteem	1%	8%	26%	45%	19%	1%	96
Technical skills	3%	19%	37%	36%	5%		97
Use of local resources	4%	15%	40%	28%	13%		98
Use of external resources (e.g., grants, international NGOs)	21%	31%	28%	11%	6%	3%	98
Better understanding of Americans	2%	1%	12%	39%	45%	1%	98
Other: Please specify below				11%	14%	74%	35

E4: How much impact does your assignment have on the capacities of your host individuals with whom you work? Other (specify)

	Column N %	Count	Row N %
E4_OTHER	100%	98	
Total		98	100%

E5: To what extent does your assignment enhance the capacities of organizations with whom you work?

	None 1	2	3	4	Exceptional 5	NA	Total
Identifying and prioritizing organizational needs	6%	14%	39%	32%	5%	3%	97
Leadership	6%	14%	37%	31%	8%	3%	97
Management	7%	16%	37%	27%	7%	5%	97
Monitoring and evaluation	10%	18%	36%	27%	5%	3%	96
Planning and implementing organizational activities	3%	7%	29%	45%	12%	3%	97
Teamwork/participatory decision-making	3%	7%	34%	38%	16%	2%	96
Use of local resources	9%	15%	30%	32%	10%	3%	97
Ability to mobilize, manage, and sustain local volunteers	11%	30%	27%	21%	7%	4%	97
Other: Please specify below				4%	4%	93%	28

E5: To what extent does your assignment enhance the capacities of organizations with whom you work? Other (specify)

		Column N %	Count	Row N %
E5_OTHER		100%	98	
-	Total		98	100%

E6: How effective have you been in transferring knowledge and skills to help the following personsor groups build their capacities?

	Not at all 1	2	3	4	Exceptionally 5	NA	Total
Your counterpart/community partner	7%	11%	28%	33%	17%	4%	98
Another institution/organization	4%	10%	44%	27%	11%	4%	98
Members of your host community	2%	9%	28%	50%	11%		98
Other: Please specify below				3%	10%	86%	29

E7: To what extent have HC individuals gained a better understanding of Americans? Includes "Too early to tell."

	Not at all	Minimally	Moderately	Considerably	Exceptionally	Too early to tell	Total
E7	0%	1%	20%	47%	24%	7%	98

E7: To what extent have HC individuals gained a better understanding of Americans? Excludes "Too early to tell."

_	Not at all	Minimally	Moderately	Considerably	Exceptionally	Total
E7		1%	22%	51%	26%	91

E9. In which of the following third goal activities have you participated during your PC service?

		PCV Responses	% Doing This	Total PCVs Responding
\$E9Goal3Acts	Electronic updates	85	89%	
	Hosting American visitors	76	79%	
	Personal website or blog	59	61%	
	Enrollment in the CWWS/CMS program	37	39%	
	Hard copy/paper update	28	29%	
	Podcasted/created a slide show or video posted online	13	14%	
	While on home leave, spoke at a school or community group	13	14%	
	Pen pal program/letter exchange	9	9%	
	Peace Corps Week activities	2	2%	
	Other please specify	2	2%	
	Total			96

E9: When asked about third goal activities, Volunteer answered "No involvement in third goal activities."

		r	
	Have done third goal activities	No third goal activities	Total
Peace Corps' third goal is to "help promote a better understanding of other peoples on the part of Americans." In which of the following third goal activities, including your contact with family and friends, have you participated during your Peace Corps	99%	1%	98

E10: Would you recommend participation in the CWWS CMS to other Volunteers?

	I have not participated in CWWS/CM.	I have participated in CWWS/CM & would recommend it	I have participated in CWWS/CM and would NOT recommend it	Total
E10	59%	37%	4%	95

E11: To what extent have Americans gained a better understanding of HCNs? Includes "Too early to tell."

	Not at all	Minimally	Moderately	Considerably	Exceptionally	Too early to tell	Total
E11	2%	7%	24%	40%	18%	9%	97

E11: To what extent have Americans gained a better understanding of HCNs? Excludes "Too early to tell."

	Not at all	Minimally	Moderately	Considerably	Exceptionally	Total
E11	2%	8%	26%	44%	19%	88

E12: Which of the following resources have been useful to you in your third goal activities?

Yes


Coverdell World Wise Schools staff (Useful)	24
Contact with other Peace Corps staff in Washington, D.C. (Useful)	15
Information at staging (Useful)	49
Information from your post sent to you before departure (Useful)	51
Internet (Useful)	79
Invitation kits (Useful)	53
Material in staging packet (Useful)	44
Peace Corps staff at post (e.g., World Wise School contact) (Useful)	22
Recruiting (Useful)	27
Resources available from Coverdell World Wise Schools (Useful)	13
Resources available on Peace Corps website (e.g., third goal section) (Useful)	28
Training on third goal (Useful)	27

E12: Which of the following resources would/will be helpful to you in your third goal activities?

	Yes
Coverdell World Wise Schools staff (Would be helpful)	23
Contact with other Peace Corps staff in Washington, D.C. (Would be helpful)	27
Information at staging (Would be helpful)	12
Information from your post sent to you before departure (Would be helpful)	15
Internet (Would be helpful)	12
Invitation kits (Would be helpful)	5
Material in staging packet (Would be helpful)	7
Peace Corps staff at post (e.g., World Wise School contact) (Would be helpful)	11
Recruiting (Would be helpful)	10
Resources available from Coverdell World Wise Schools(Would be helpful)	14
Resources available on Peace Corps website (e.g., third goal section) (Would be helpful)	16
Training on third goal (Would be helpful)	33
Other: Please specify below (Would/will be helpful)	1

E12: Other useful/helpful resources? Other (specify)

Column N % Count Row N %



E13: Do you know about the Peace Corps Partnership Program (PCPP)?

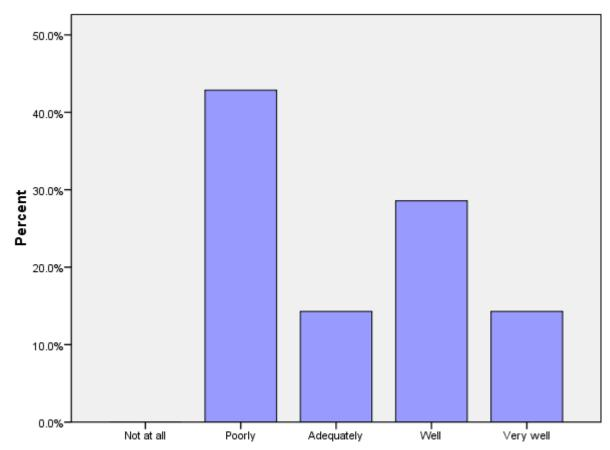
	No	Yes, but I haven't used it.	Yes, I have used it.	Total
E13	49%	49%	2%	96

F. Peace Corps Support

This section reports Volunteers' assessments of in-country Peace Corps.

F1 (PCVs at post 9+ months): How prepared for your arrival were the host people with whom you work?

	Not at all	Poorly	Adequately	Well	Very well	Total
F1		43%	14%	29%	14%	7



F1: When you arrived at your community, how prepared for your arrival were the host people with whom you work?

F2: How satisfied are you with the health care you received from your PCMO(s)?

	Not at all	Minimally	Adequately	Considerably	Exceptionally	Not Used	Total
F2		1%	7%	19%	73%		96

F3: How satisfied are you with the following support provided by in-country PC staff?

	Not at all 1	2	3	4	Completely 5	NA	Total
Administrative/logistical	2%	15%	29%	34%	20%		98
Cross-cultural		9%	29%	37%	23%	2%	98
Emotional	1%	16%	27%	26%	26%	5%	98
Feedback on my work reports	10%	14%	27%	23%	26%		98
Job assignment	1%	7%	22%	39%	31%		98
Language learning	1%	6%	18%	39%	36%		98
Medical		2%	5%	20%	72%		98
Safety and security		6%	14%	34%	46%		98
Site selection/preparation	5%	14%	20%	34%	27%		98
Technical skills	6%	15%	36%	31%	12%		98

F4: How satisfied are you with the PC time and resources allocated to mental health/adjustment

issues?

	Not at all satisfied				Completely	
	1	2	3	4	satisfied 5	Total
F4	1%	16%	29%	34%	20%	97

F5: What level of PC support have you received to help cope with stress from issues such as HIV/AIDS, food insecurity, etc. in your community? (Including PCVs w/no need for support)

				_			
				Considerable	Exceptional	NA / I have no	
	No support	Minimal support	Adequate support	support	support	need for support	Total
F5	2%	9%	23%	13%	6%	46%	97

F5: What level of PC support have you received to help cope with stress from issues such as HIV/AIDS, food insecurity, etc. in your community? (Excluding PCVs w/no need for support)

	No support	Minimal support	Adequate support	Considerable support	Exceptional support	Total
F5	4%	17%	42%	25%	12%	52

F6: How would you rate your interaction with the Country Director in terms of the following?

	Not adequate	Adequate	Total
Responsiveness to my issues	19%	81%	95
Informative content	12%	88%	95
My comfort level discussing issues	41%	59%	95
Adequacy of visits	40%	60%	94

F6: How would you rate your interaction with the PTO/SRPTC in terms of the following?

	Not adequate	Adequate	Total
Responsiveness to my issues	7%	93%	94
Informative content	5%	95%	94
My comfort level discussing issues	5%	95%	93
Adequacy of visits	20%	80%	93

F6: How would you rate your interaction with the APCD/Program Manager in terms of the following?

	Not adequate	Adequate	Total
Responsiveness to my issues	15%	85%	95
Informative content	14%	86%	95
My comfort level discussing issues	20%	80%	95
Adequacy of visits	17%	83%	95

F6: How would you rate your interaction with the PCMO in terms of the following?

	Not adequate	Adequate	Total
Responsiveness to my issues	1%	99%	95
Informative content	0%	100%	94
My comfort level discussing issues	1%	99%	95
Adequacy of visits	6%	94%	94

F6: How would you rate your interaction with the Safety and Security

Coordinator in terms of the following?

	Not adequate	Adequate	Total
Responsiveness to my issues	7%	93%	96
Informative content	4%	96%	95
My comfort level discussing issues	2%	98%	95
Adequacy of visits	11%	89%	93

F6: How would you rate your interaction with the Training Manager in terms of the following?

	Not adequate	Adequate	Total
Responsiveness to my issues	2%	98%	94
Informative content	2%	98%	94
My comfort level discussing issues	2%	98%	93
Adequacy of visits	10%	90%	88

30

F6: How would you rate your interaction with administrative staff in terms of the following?

	Not adequate	Adequate	Total
Responsiveness to my issues	12%	88%	96
Informative content	6%	94%	95
My comfort level discussing issues	10%	90%	93
Adequacy of visits	14%	86%	92

F6: How would you rate your interaction with other post staff (please specify) in terms of the following?

	Not adequate	Adequate	Total	
Responsiveness to my issues	20%	80%	5	
Informative content	17%	83%	6	
My comfort level discussing issues	0%	100%	7	
Adequacy of visits	29%	71%	7	

F7: To what extent is your CD aware of Volunteer issues and concerns through interactions with Volunteers?

_	Not at all	Minimally	Adequately	Considerably	Completely	Total
F7	4%	27%	36%	28%	5%	97

F8: What is the most effective way you use to communicate with PC staff?

Most effective	Cellphone (voice)	53%	51
	Email/ Internet	40%	39
	Telephone not at residence or work	2%	2
	In-person visits	2%	2
	Other. Please specify	1%	1
	Text messaging	1%	1
	Telephone at residence or work	1%	1
	Letters		
	CB radio		
	Total	100%	97

F8: What is the second most effective way you use to communicate with PC staff?

Second most effective	Email/ Internet	52%	50
	Cellphone (voice)	38%	37
	In-person visits	6%	6
	Text messaging	2%	2
	Other. Please specify	1%	1
	Telephone not at residence or work	1%	1
	Telephone at residence or work		
	Letters		
	CB radio		
	Total	100%	97

F8: What is the third most effective way you use to communicate with PC staff?

(C11_THREE) Third most	In-person visits	63%	59
effective	·		
enective	Telephone at residence or work	14%	13
	Email/ Internet	7%	7
	Text messaging	4%	4
	Cellphone (voice)	4%	4
	Other. Please specify	3%	3
	Telephone not at residence or work	2%	2
	Letters	2%	2
	Letters	2 70	2
	CB radio		
	Total	100%	94

F9: How do you rate the effectiveness of your communication resources for contacting in-country PC staff?

	Very poor	Poor	Adequate	Good	Excellent	Total
F9	3%	8%	19%	30%	40%	97

G. Your Safety and Security

This section reports on how safe and informed about their safety Volunteers feel. Their experiences with reported and unreported crimes are summarized.

G1: How safe do you feel ...?

			Adequately			
	Not at All Safe	Often Safe	Safe	Usually Safe	Very Safe	Total
Where you live		5%	5%	28%	62%	97
Where you work	2%	4%	3%	26%	65%	97
When you travel in-country	2%	6%	37%	45%	9%	97
City where main Peace Corps	2%	7%	36%	38%	16%	97
office is located	2 /0	7 70	30 /6	36 /6	10 /6	97

G2: Please indicate the number of times you experienced the following types of discrimination/harassment.

	Never	Once	2-5 times	6-10 times	11-25 times	26+ times	Total
Age	93.0%	2.8%	2.8%		1.4%		71
Anti-American	56.5%	14.5%	26.1%	1.4%	1.4%		69
Disability	100.0%						69
Gender	67.2%	1.5%	14.9%	3.0%	7.5%	6.0%	67
Racial/color	75.4%	1.4%	7.2%	7.2%	4.3%	4.3%	69
Religious	92.4%	1.5%	4.5%	1.5%			66
Sexual (verbal)	50.0%	2.9%	10.0%	8.6%	11.4%	17.1%	70
Sexual (physical)	88.2%	10.3%	1.5%				68
Sexual orientation	98.5%		1.5%				66

G2: Please indicate the number of times you reported discrimination/harassment events to PC.

	Never	Once	2-5 times	6-10 times	11-25 times	26+ times	Total
Age	100.0%						3
Anti-American	87.5%	8.3%	4.2%				24
Gender	100.0%						18
Racial/color	87.5%	6.2%		6.2%			16
Religious	100.0%						4
Sexual (verbal)	79.2%	8.3%	12.5%				24
Sexual (physical)	25.0%	50.0%	25.0%				8
Sexual orientation	100.0%						1

G3: Please indicate the number of times you experienced the following types of crimes.

	Never	Once	2-5 times	6-10 times	11-25 times	26+ times	Total
Burglary	91.5%	8.5%					71
Theft	54.2%	26.4%	19.4%				72
Robbery	74.0%	23.3%	2.7%				73
Physical assault	92.6%	5.9%	1.5%				68
Aggravated assault	91.3%	7.2%	1.4%				69
Sexual assault	91.3%	7.2%	1.4%				69
Rape	97.0%	3.0%					66

G3: Please indicate the number of times you reported the following crimes to Peace Corps.

	Never	Once	2-5 times	6-10 times	11-25 times	26+ times	Total
Burglary	33.3%	66.7%					6
Theft	27.3%	51.5%	21.2%				33
Robbery		88.2%	11.8%				17
Physical assault	25.0%	25.0%	50.0%				4
Aggravated assault	14.3%	71.4%	14.3%				7
Sexual assault	50.0%	33.3%	16.7%				6
Rape		100.0%					2

G4: If you did not report your experience with burglary, please your reason(s) for not reporting.

		, , , , , , , , , , , , , , , , , , ,	, , , , , , , , , , , , , , , , , , , ,	
		PCV Responses	% Reason Not Rptd	Total PCVs Responding
\$NoRpBurg	I did not think the PC could help	2	100%	
	I felt it was too minor or common to report	1	50%	
	I believed it could result in changing sites		4	4
	Concerns of a possible breach in confidentiality		4	4
	Reporting might result in disciplinary action against me			
	It might hurt my relationship with the community			
	Other			
	Total			2

^{*}Percents may total to more than 100% since Volunteers were asked to "mark all that apply."

G4: If you did not report your experience with theft, please your reason(s) for not reporting.

		DCV/ Pagagagaga	% Reason Not	Total PCVs
		PCV Responses	Rptd	Responding
\$NoRpTheft	I felt it was too minor or common to report	13	76%	
	I did not think the PC could help	6	35%	
	Reporting might result in disciplinary action against me	1	6%	
	It might hurt my relationship with the community	1	6%	
	I believed it could result in changing sites			
	Concerns of a possible breach in confidentiality			
	Other			
	Total			17

^{*}Percents may total to more than 100% since Volunteers were asked to "mark all that apply."

G4: If you did not report your experience with robbery, please your reason(s) for not reporting.

		PCV Responses	% Reason Not	Total PCVs Responding
\$NoRpRobb	I felt it was too minor or common to report	2	100%	
	I did not think the PC could help			
	I believed it could result in changing sites			
	Concerns of a possible breach in confidentiality			
	Reporting might result in disciplinary action against me			
	It might hurt my relationship with the community			
	Other			
	Total			2

^{*}Percents may total to more than 100% since Volunteers were asked to "mark all that apply."

G4: If you did not report your experience with physical assault, please your reason(s) for not reporting.

		PCV Responses	% Reason Not Rptd	Total PCVs Responding
\$NoRpPhAs	I felt it was too minor or common to report	1	50%	
	Reporting might result in disciplinary action against me	1	50%	
	I did not think the PC could help			
	I believed it could result in changing sites			
	Concerns of a possible breach in confidentiality			
	It might hurt my relationship with the community			
	Other			
	Total			2

^{*}Percents may total to more than 100% since Volunteers were asked to "mark all that apply."

G4: If you did not report your experience with aggravated assault, please your reason(s) for not reporting.

		oporting.		
		PCV Responses	% Reason Not Rptd	Total PCVs Responding
\$NoRpAgAs	I did not think the PC could help I believed it could result in changing sites I felt it was too minor or common to report Concerns of a possible breach in confidentiality Reporting might result in disciplinary action against me It might hurt my relationship		Rptd 100%	Responding
	with the community Other Total			1

^{*}Percents may total to more than 100% since Volunteers were asked to "mark all that apply."

G4: If you did not report your experience with sexual assault, please your reason(s) for not reporting.

		PCV Responses	% Reason Not	Total PCVs Responding
\$NoRpSxAs	I did not think the PC could help	3	100%	
	I felt it was too minor or common to report	1	33%	
	Concerns of a possible breach in confidentiality	1	33%	
	Reporting might result in disciplinary action against me	1	33%	
	I believed it could result in changing sites			
	It might hurt my relationship with the community			
	Other			
	Total			3

^{*}Percents may total to more than 100% since Volunteers were asked to "mark all that apply."

G4: If you did not report your experience with rape, please your reason(s) for not reporting.

		PCV Responses	% Reason Not Rptd	Total PCVs Responding
\$NoRpRape	I did not think the PC could help I believed it could result in changing sites I felt it was too minor or common to report Concerns of a possible breach in confidentiality Reporting might result in disciplinary action against me It might hurt my relationship with the community		Rptd	Responding
	Other Total			

^{*}Percents may total to more than 100% since Volunteers were asked to "mark all that apply."

H. Volunteers working in HIV/AIDS

This section reports Volunteers' involvement in HIV/AIDS and their perceived effectiveness of their HIV/AIDS related activities.

H1: Which of the following best describes your involvement in HIV/AIDS activities?

			Involved in		
		HIV/AIDS work is	HIV/AIDS efforts,		
	HIV/AIDS work is	part of my	not	Not involved in	
	my primary	secondary	primary/secondary	any HIV/AIDS	
	assignment.	activities.	work	related activities	Total
H1	19%	21%	22%	39%	96

H2: How well has PC training prepared you to undertake your HIV/AIDS activities?

	Not at all	Poorly	Adequately	Well	Very well	NA	Total
H2	7%	27%	31%	19%	15%	2%	59

H3: In working with HC individuals or groups, how would you rate the effectiveness of your specific HIV/AIDS activities? (Including the "Don't Know" responses)

	Seldom effective	Sometimes effective	Often effective	Almost always effective	Don't know	Total
НЗ	5%	24%	39%	2%	31%	59

H3: In working with HC individuals or groups, how would you rate the effectiveness of your specific HIV/AIDS activities? (Excluding the "Don't Know" responses)

	Seldom effective	Sometimes effective	Often effective	Almost always effective	Total
H3	7%	34%	56%	2%	41

I. Your Life in the Peace Corps

This section reports on Volunteers' descriptions of and adjustments to their living conditions, including stress factors and how Volunteers cope with stress.

I1: Have you lived with a host country individual or family?

	No, I have never lived with a host	Yes, I lived with a host country	Yes, in my	Yes, both during	
	or f	individual or family only	community (not during PST).	my community.	Total
l1		2%		98%	95

12: How often do you interact with HCNs in community/family social events?

	Daily	Several times a week	Weekly	Several times a month	Monthly	Less than once a month	Total
12	61%	22%	11%	4%	2%		95

I3: How well can you communicate in the language used by most people in your

community?

	Not at all	Poorly	Adequately	Well	Very well	Total
13		4%	12%	37%	47%	95

14: Do you have the following at your worksite?

		Sometimes or	
	Never	more often	Total
Electricity	1%	99%	95
Running water	7%	93%	94

I4: Do you have the following at your residence?

	Never	Sometimes or more often	Total
Electricity	2%	98%	93
Running water	5%	95%	92

15: How well do your PC experiences match the expectations you had before you became a

Volunteer?

	Not at all	Minimally	Moderately	Considerably	Exceptionally	Total
15	2%	12%	32%	43%	12%	95

17: To what extent do the following create stress and/or emotional health issues for you?

	Not at all stressful 1	2	3	4	Exceptionally stressful 5	NA	Total
Cultural issues	12%	21%	34%	25%	8%		95
Dealing with violence in country (e.g., civil unrest, domestic violence, corporal punishment)	26%	35%	23%	9%	4%	2%	95
Health/medical problems	18%	40%	28%	10%	4%		94
Issues including family, friends, loved ones in U.S.	20%	32%	22%	16%	11%		95
Isolation/loneliness	15%	31%	24%	23%	7%		95
Local language	29%	39%	12%	16%	4%		95
Primary assignment	19%	26%	29%	18%	7%		95
Romantic relationships in- country	45%	16%	13%	14%	3%	9%	95
Interactions with other Volunteers	55%	35%	7%	3%			95
Interactions with PC Staff	34%	38%	17%	9%	2%		95
Safety and security	24%	49%	12%	11%	4%		94
Other: Please specify below	24%	_	6%	6%		65%	17

18: Please mark all of the typical ways in which you cope with stress.

		PCV Responses	% Using This Stress Reducer	Total PCVs Responding
\$I8LessStress	Talk with PCVs outside my community	83	88%	
	Pursue personal hobbies	83	88%	
	Talk with friends and family in US	80	85%	
	Do sports	75	80%	
	Leave the community for a time	68	72%	
	Get involved in other projects	58	62%	
	Talk with my host family	49	52%	
	Talk with PCVs in my community	38	40%	
	Talk with co-workers or friends (not PCVs)	36	38%	
	Meditate	23	24%	
	Talk with PC in-country staff	22	23%	
	Pray	22	23%	
	Do other activity (specify)	4	4%	1
	Talk with Office of Special Services staff	1	1%	
	Total			94

^{*}Percents total to more than 100% since Volunteers were asked to "mark all that apply."

18: Others I talk with to reduce stress

		Percent	Number	
I8.OTHRS.TEXT	Open-ended results. Not responsive to request.			
	Total	100%	98	

18: Other activities to reduce stress

		Percent	Number
I8.OTHRACT.TEXT2	Open-ended results. Not responsive to request		
	Total	100%	98

18: When asked about ways of coping with stress, Volunteers who answered "No stress"

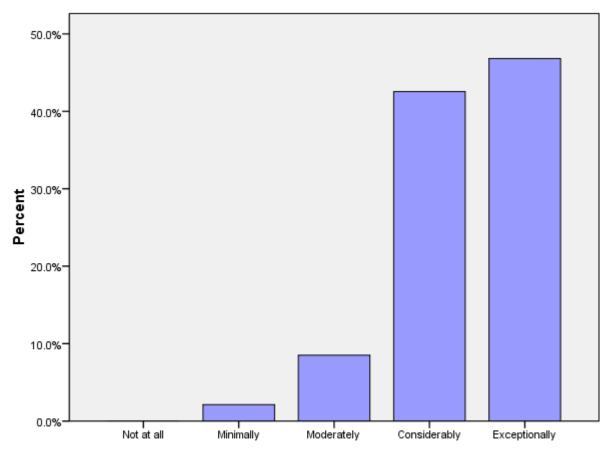
	No	Yes, I have no stress	Total
I8.NOSTRESS	99%	1%	98

J. Overall Assessment of Peace Corps Service

This section reports Volunteers' level of satisfaction with their Peace Corps service and their expectations about completing their service.

J1a: How personally rewarding do you find your overall Peace Corps service?

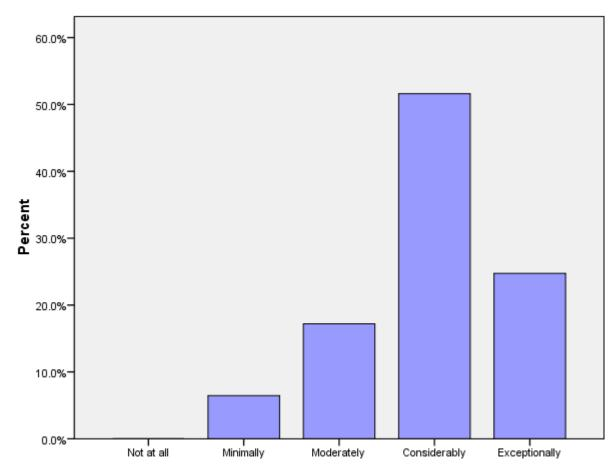
	Not at all	Minimally	Moderately	Considerably	Exceptionally	Total
J1A		2%	9%	43%	47%	94



J1a: How personally rewarding do you find your overall Peace Corps service?

J1b: How personally rewarding do you find your community involvement?

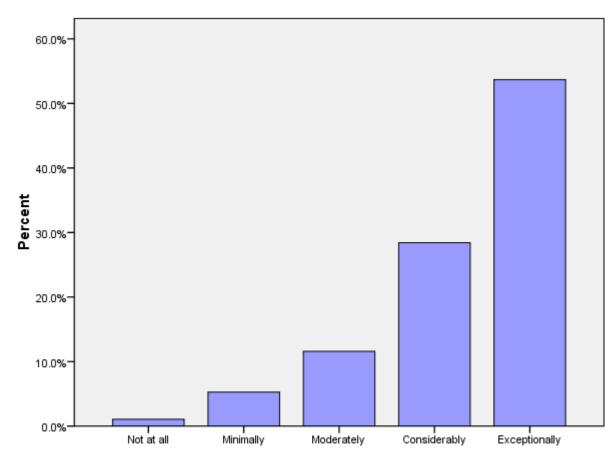
	Not at all	Minimally	Moderately	Considerably	Exceptionally	Total
J1B		6%	17%	52%	25%	93



J1b: How personally rewarding do you find your community involvement?

J1c: How personally rewarding do you find your experience with other Volunteers?

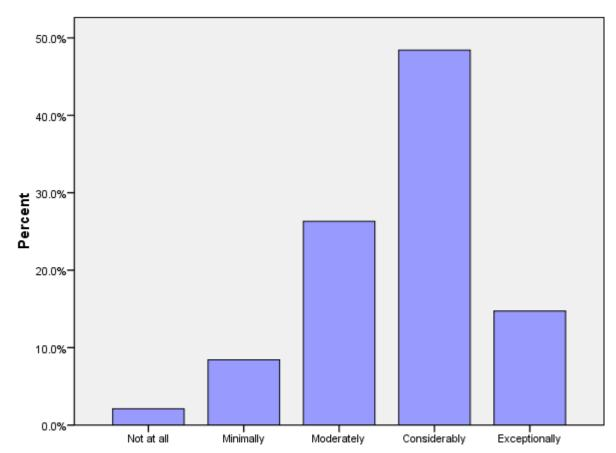
	Not at all	Minimally	Moderately	Considerably	Exceptionally	Total
J1C	1%	5%	12%	28%	54%	95



J1c: How personally rewarding do you find your experience with other Volunteers?

J1d: How personally rewarding do you find your work with counterparts/community partners?

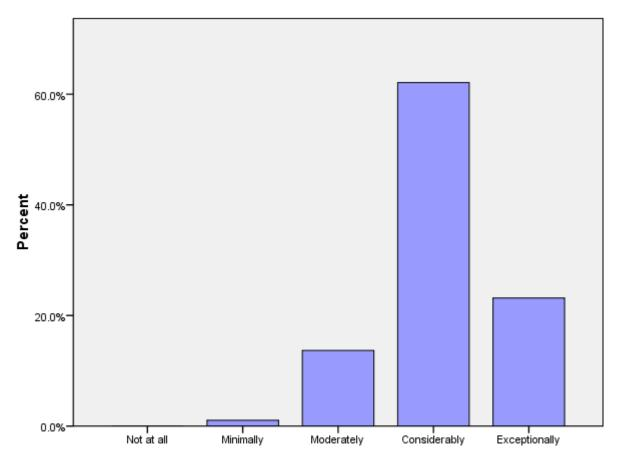
	Not at all	Minimally	Moderately	Considerably	Exceptionally	Total
J1D	2%	8%	26%	48%	15%	95



J1d: How personally rewarding do you find your work with counterparts/community partners?

J1e: How personally rewarding do you find your experience with other HCNs?

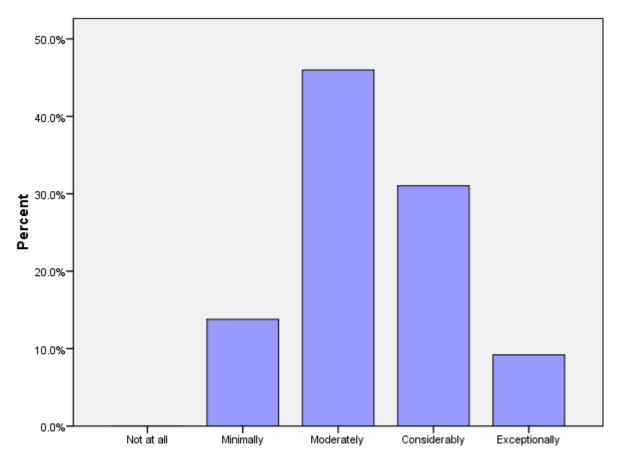
	Not at all	Minimally	Moderately	Considerably	Exceptionally	Total
J1E		1%	14%	62%	23%	95



J1e: How personally rewarding do you find your experience with other HCNs?

J2a (PCVs at post 9 months+ months): Please rate how well you think you achieved Goal 1.

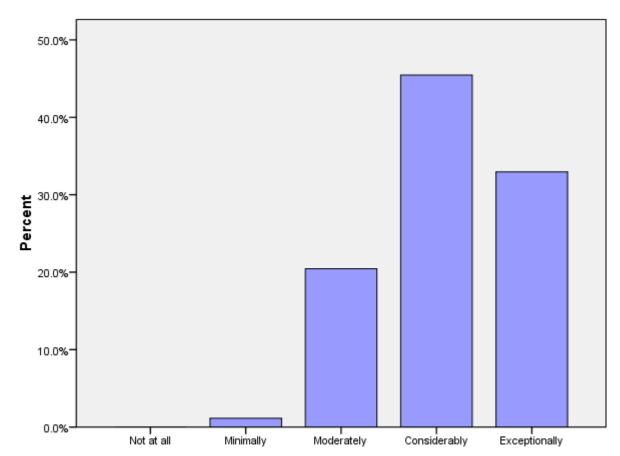
	Not at all	Minimally	Moderately	Considerably	Exceptionally	Total
J2A		14%	46%	31%	9%	87



J2a (PCVs at post 9 months+ months): Rate how well you think you achieved Goal 1.

J2b: (PCVs at post 9 months+ months): Please rate how well you think you achieved Goal 2.

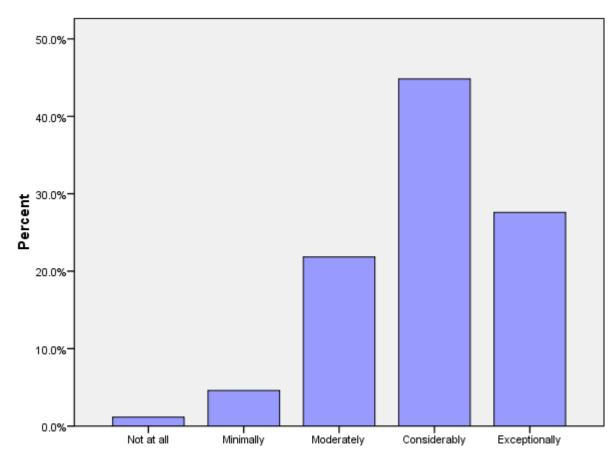
	Not at all	Minimally	Moderately	Considerably	Exceptionally	Total
J2B		1%	20%	45%	33%	88



J2b (PCVs at post 9 months+ months): Rate how well you think you achieved Goal 2.

J2c (PCVs at post 9 months+ months): Please rate how well you think you achieved Goal 3.

	Not at all	Minimally	Moderately	Considerably	Exceptionally	Total
J2C	1%	5%	22%	45%	28%	87



J2c (PCVs at post 9 months+ months): Please rate how well you think you achieved Goal 3.

J3: Today, would you make the same decision to join the Peace Corps?

	No	Not likely	Possibly	Probably	Definitely	Total
J3	1%		8%	14%	77%	95

J4: Would you recommend Peace Corps service to others you think are qualified?

	No	Not likely	Possibly	Probably	Definitely	Total
J4			4%	15%	81%	95

J5: Do you intend to complete your Peace Corps service?

		No	Not sure	Yes	Might extend	Total
J	J5	2%	2%	75%	21%	95

J6: Would your host country benefit most if the Peace Corps program was---?

			Refocused/redesig			
	Discontinued	Reduced	ned	Maintained as is	Expanded	Total
J6		1%	20%	22%	57%	95

K. Activities After Peace Corps Service

This section reports on Volunteers' plans for after they have completed their Peace Corps Service.

K1: What are your plans after your Peace Corps service? Work in government.

Government							
In the LLC	In your host	la canthan acceptant	N				
In the U.S.	country	In another country	IN				
100%	7%	7%	14				

^{*} Percent of cases was used. Percentages will be greater than 100 since Volunteers were asked to select all that applied.

K1: What are your plans after your Peace Corps service? Work in the private sector.

Private Sector						
In the LLC	In your host	In another country	N			
In the U.S.	country	In another country	IN			
88%	19%	12%	16			

^{*} Percent of cases was used. Percentages will be greater than 100 since Volunteers were asked to select all that applied.

K1: What are your plans after your Peace Corps service? Work for an NGO.

NGO			
In the U.S.	In your host country	In another country	Z
50%	10%	•	10

^{*} Percent of cases was used. Percentages will be greater than 100 since Volunteers were asked to select all that applied.

K1: What are your plans after your Peace Corps service? Work for PC Response.

Peace Corps Response					
In the U.S.	In your host In the U.S. country In another country N				
33%	33%		3		

^{*} Percent of cases was used. Percentages will be greater than 100 since Volunteers were asked to select all that applied.

K1: What are your plans after your Peace Corps service? Continue to participate in volunteer activities.

Volunteer Activities				
In the U.S.	In your host In the U.S. country In another country N			
	,			
83%	13%	13%	23	

^{*} Percent of cases was used. Percentages will be greater than 100 since Volunteers were asked to select all that applied.

K1: What are your plans after your Peace Corps service? Graduate school/academic credentialing.

Graduate School				
	In your host			
In the U.S.	country	In another country	N	
95%	0%	5%	20	

^{*} Percent of cases was used. Percentages will be greater than 100 since Volunteers were asked to select all that applied.

K1: What are your plans after your Peace Corps service? Travel.

Travel				
In the U.S.	In your host country	In another country	Z	
56%	15%		27	

^{*} Percent of cases was used. Percentages will be greater than 100 since Volunteers were asked to select all that applied.

K1: What are your plans after your Peace Corps service? Other.

Other			
In the U.S.	In your host country	In another country	N
100%	0%	0%	2

^{*} Percent of cases was used. Percentages will be greater than 100 since Volunteers were asked to select all that applied.

K2:How prepared do you feel to share your Peace Corps experience and knowledge of your host country with others in the United States when you return?

	Not at all	Minimally	Moderately	Considerably	Total
How prepared do you feel to	0%	5%	18%	78%	
share your Peace Corps					
experience and knowledge of					
your host country with others in					40
the United States when you					
return?					

K3: How well do you feel Peace Corps has prepared you for life in the U. S. after you return?

norman ac year corr cace corpo nac propared years me in the creation year canno						
	Not at all	Minimally	Moderately	Considerably	Exceptionally	Total
How well do you feel Peace	2%	12%	40%	38%	8%	
Corps has prepared you for life						
in the U.S. after your return?						40

K6: Have your life/career goals changed because of your Peace

Corps service?

	No	Yes	Total
Have your life/career goals	58%	42%	
changed because of your			
Peace Corps service?			38

K7: How well informed are you about the following opportunities for returned Volunteers:

	Not informed	Somewhat informed	Well informed	N
Peace Corps Response	58%	42%	0%	40
Peace Corps' Fellows/USA program	22%	35%	42%	40
Noncompetitive eligibility	32%	52%	15%	40
RPCV Career Center in Washington, D.C.	70%	28%	2%	40
Returned Volunteer Services	75%	25%	0%	40

K8: How did you first learn about the Fellows/USA program?

Learn about Fellows/USA	PC Website	47%	II.
program	Word of mouth	32%	li.
	From a recruiter	15%	li.
	At COS Conference	12%	li.
	Other	9%	li.
	At PST	6%	li.
	Mid-service mailing from PC	6%	li.
	From staff in the host country's PC office	6%	
	University website	3%	i.
	Hotline	0%	i.
	At IST	0%	
	At post's information resource center	0%	
	N		34

^{*} Percent of cases was used. Percentages will be greater than 100 since Volunteers were asked to select all that applied.

K9: Which of the following resources do you think will be helpful as you exit Peace Corps service?

	Peace Corps service	-	
K9 Resources	Career Resource Manual	72%	
	RPCV Handbook	62%	
	Applying to federal government with RPCV noncompetitive eligibility	60%	
	Electronic newsletter with job postings and career advice	58%	
	Access to free job bulletins	52%	
	RPCV career conferences	50%	
	List of RPCVs willing to talk to me about their careers	42%	
	RPCV job search webinars	42%	
	Connection with RPCVs through a mentoring program	40%	
	Guide to speaking about my PC service to others (third goal)	28%	
	Self-assessment software (SIGI 3)	12%	
	NOT SURE	12%	
	Other	0%	
	N		40

^{*} Percent of cases was used. Percentages will be greater than 100 since Volunteers were asked to select all that applied.

K10: Which of the following third goal (helping promote a better understanding of peoples on the part of Americans) activities do you plan to do when you return to the U. S.?

K10 Third Goal	Continue with volunteerism and service learning	82%	
	Join a RPCV group	70%	
	Speak to school age children about my experience	68%	
	Speak to a group of adults about my experience	60%	
	Write stories from my PC service on my own	50%	
	Participate in PC Week	38%	
	Obtain and use PC third goal resources	25%	
	NOT SURE	8%	
	Write stories from my PC service in conjunction with CWWS	2%	
	Other	2%	
	N		40

^{*} Percent of cases was used. Percentages will be greater than 100 since Volunteers were asked to select all that applied.