

Peace Corps Volunteer 2009 Annual Volunteer Survey

Suriname October 4, 2009

Office of Strategic Information, Research and Planning

Table of Contents

Introduction to the 2009 Annual Volunteer Survey Report	<u>3</u>
Overview of the Post's 2009 Volunteer Survey Respondents	4
A. Applying to the Peace Corps	6
B. Preparation for the Peace Corps	6
C. Your Peace Corps Assignment	<u>7</u>
D. Training for Peace Corps Assignment	12
E. Volunteer Assignment Goals and Impact	16
F. Peace Corps Support	25
G. Your Safety and Security	32
H. Volunteers working in HIV/AIDS	41
I. Your Life in the Peace Corps	42
J. Overall Assessment of Peace Corps Service	47
K. Activities After Peace Corps Service	56

Introduction to the 2009 Annual Volunteer Survey Report

This country report contains the tables and charts from the Volunteers in your country who completed the 2009 Annual Volunteer Survey (AVS). The results provide a picture of the activities, experiences and views of Peace Corps Volunteers in 2009. The results show areas where Volunteers' needs are met and identify areas where improvements may be needed. The survey was fielded from May through August 2009.

A core set of questions was asked of all Volunteers. For the first time, Volunteers were also asked a series of questions relevant to their time in country:

- Volunteers in country 8 or less months were asked about applying to and preparing for the Peace Corps.
- Volunteers in country 18 or less months were asked about the effectiveness of their preservice training (PST).
- Volunteers in country 19 or more months were asked about their post-service plans, as well as the Peace Corps' resources for their post-service transition.

Tables and graphs are labeled by survey section and the survey question. The tables show the <u>percent</u> of post respondents that selected each choice and the <u>total number</u> of post respondents that answered the question. The number of responses for each question will vary, depending on:

- whether the question was asked of all Volunteers or only the Volunteers in-country a certain number of months and
- how many of the Volunteers who were "eligible" to answer the question did respond.

Most survey questions asked respondents to select only one from a set of choices. The percentages for the "select one" responses add up to 100 percent. Other questions asked Volunteers to "mark all that apply" in situations, for example, where it is likely that respondents are involved in more than one secondary activity. The percentages of the "mark all that apply" responses will total more than 100 percent; each percentage equals the number of respondents selecting that choice divided by the number of respondents who answered the question.

Posts are encouraged to compare these 2009 results with the 2006 and 2008 survey results to note trends and changes over time. Because questions are revised from one survey to the next, a crosswalk between the 2008 and 2009 questions is posted on the OSIRP intranet page under 2009 AVS Reports "Reference Documents." The earlier 2008 survey global, regional and post reports are also posted on the OSIRP Intranet page.

Volunteers' extensive narrative responses to the 29 open-ended questions on the survey are in the post's 2009 Annual Volunteer Survey Open Ended Reponses report. All Volunteers' narrative responses to key questions will be analyzed for global themes and presented in a later report.

The number of surveys for each post includes surveys submitted online by Volunteers and completed paper surveys sent to the Peace Corps headquarters for hand-entry into the online survey system. The final count may include mostly completed partial surveys added to the final dataset after the survey closed.

Overview of the Post's 2009 Volunteer Survey Respondents

This overview presents basic information about the characteristics of Volunteers who completed the 2009 Annual Volunteer Survey at post.

Completed Surveys by Months in Country

	8 month	s or less	9 to 18 months		19 months or more		Total	
	Number	Percent	Number	Percent	Number	Percent	Number	Percent
Months3grp			22	67%	11	33%	33	100%

L1: What is your age?

	20-29	30-49	50+	Total
AGE3grp	83%	3%	13%	30

L2: What is your gender?

	Female	Male	Total	
GENDER	52%	48%	29	

Completed surveys by project.

	Count	Column N %
Community Health Education	17	55%
Micro-Enterprise and Tourism Development	12	39%
Other. Please specify	2	6%
Total	31	100%

C2: Which best describes the focus of your primary assignment/work?

		Percent	Number
C2	Business education/advising	21%	7
	Community development	18%	6
	Water sanitation	15%	5
	Health extension	15%	5
	Other: Please specify	9%	3
	Youth development	6%	2
	HIV/AIDS	6%	2
	English teaching	3%	1
	NGO development	3%	1
	Agriculture/fish/livestock	3%	1
	Urban & regional planning/municipal development		
	Forestry/parks		
	Environmental education		
	Other education		
	Teacher training		
	Math/science teaching		
	Agroforestry		
	Information & communications technology (ICT)		
	Total	100%	33

C2.TEXT: Which of the following initiatives does your primary work include? Other (specify)

	,	. ,,
	PERCENT	NUMBER
Open-ended results. Not responsive to request.		
Total	100%	33

A. Applying to the Peace Corps

This section reports Volunteers' motivations in applying and accepting a Peace Corps assignment.

B. Preparation for the Peace Corps

This section reports on Volunteers' assessment of the materials and information available before their service.

Sections A and B are only completed by Volunteers who have been in country less than 9 months. No Volunteers in Fiji reported they had been in country 8 months or less.

C. Your Peace Corps Assignment

This section reports Volunteers' primary assignment work and secondary activities. The term "primary assignment" refers to the Volunteers' assignment which is part of an overall project plan designed by your host country partners and in-country Peace Corps staff.


C3: Which of the following activities does your primary assignment/work include? Mark all that apply.

		appiy.		
			% Involved in	Total PCVs
	_	PCV Responses	Initiative	Responding
\$C3PrmAct	Water and sanitation	18	55%	
	Nutrition education	15	45%	
	HIV/AIDS	13	39%	
	Business advertising	12	36%	
	Income generation	10	30%	
	Microenterprise development	10	30%	
	Working with NGO(s)	10	30%	
	Sports/fitness	7	21%	
	Rural development	7	21%	
	English teaching	6	18%	
	Working with youth	6	18%	
	Community food security (production/marketing)	5	15%	
	Environment work	5	15%	
	Household food security	5	15%	
	Child survival	3	9%	
	Information and communications technology (ICT)	3	9%	
	WID/GAD	3	9%	
	Girls' education	2	6%	
	Natural resources management	2	6%	
	Other: Please specify	2	6%	
	Arts	1	3%	

Library development	1	3%	
Literacy	1	3%	
Mobilize host country nationals (HCNs) to volunteer	1	3%	
Working with special groups (e.g., disabled, elderly, ethnic minorities, orphans)	1	3%	
Biodiversity conservation			
Urban development/municipal development			
World Wise Schools/ Correspondence Match			
Total			33

Percents may total to more than 100% since Volunteers were asked to "Mark all that apply."

C3: Which of the following activities does your primary assignment/work include? Other (specify)



C4: Hours Spent on Primary Assignment During Average Work Week

	None	1-10 hrs	11-20 hrs	21-30 hrs	31-40 hrs	More than 40 hrs	Total
C4Hrs6grp	3%	50%	16%	22%	6%	3%	32

C4: How many hours do you spend on your primary assignment during an average work week?

	All Volunteers	Average	Lowest reported	Highest reported	Did not answer
C4	33	14.8	0	45	1


C5: Which of the following do your secondary activities (other than your primary assignment work) include? Mark all that apply.

			% Involved in	Total PCVs
	_	PCV Responses	Initiative	Responding
\$C5SecAct	English teaching	15	48%	
	Working with youth	11	35%	
	Sports/fitness	10	32%	
	HIV/AIDS	8	26%	
	Working with NGO(s)	8	26%	
	Library development	6	19%	
	Literacy	5	16%	
	Other: Please specify	5	16%	
	Nutrition education	4	13%	
	Rural development	4	13%	
	World Wise Schools/	4	13%	
	Correspondence Match	4	1370	
	Arts	3	10%	
	Environment work	3	10%	
	Girls' education	3	10%	
	Income generation	3	10%	
	Business advertising	2	6%	
	Community food security	2	6%	
	(production/marketing)	_		
	Information and		00/	
	communications technology (ICT)	2	6%	
	WID/GAD	2	6%	

			ı
Biodiversity conservation	1	3%	
Microenterprise development	1	3%	
Water and sanitation	1	3%	
Child survival			
Household food security			
Mobilize host country nationals (HCNs) to volunteer			
Natural resources management			5
Urban development/municipal development			
Working with special groups (e.g., disabled, elderly, ethnic minorities, orphans)			
Total			31

Percents may total to more than 100% since Volunteers were asked to "Mark all that apply."





C5: No Secondary Activities

		Percent	Number
C5.NONE	No	97%	32
	Yes	3%	1
	Total	100%	33

C6: Hours Spent on Secondary Activities During Average Work Week

	None	1-10 hrs	11-20 hrs	21-30 hrs	31-40 hrs	More than 40 hrs	Total
C6Hrs6grp		66%	34%				32

C6. How many hours do you spend on secondary activities during an average work week?

	All Volunteers	Average	Lowest reported	Highest reported	Did not answer
C6	33	8.9	1	20	1

C7: How personally satisfying is your --?

	Not at all 1	2	3	4	Exceptionally 5	Total
Primary assignment	18%	12%	39%	24%	6%	33
Secondary project/activities	6%	12%	36%	33%	12%	33

D. Training for Peace Corps Assignment

This section reports Volunteers' assessments of the effectiveness of their Pre-Service Training and In-Service Training at post. In-Service Training (IST) includes: Reconnect; Technical IST; Mid-Service and Close of Service conferences; project management/leadership conferences; and other post-sponsored training sessions.

D1: (PCVs at post 18 months or less) How effective was your Pre-Service Training (PST) in preparing you to--

	Not effective	Poor	Adequate	Effective	Very Effective	NA/No training	Total
Manage cultural differences			41%	45%	14%		22
Deal with adjustment issues	5%	5%	36%	36%	18%		22
Work with							
counterparts/community	9%	41%	41%	9%			22
partners							
Use language needed in		9%	32%	32%	27%		22
work and social interactions		0,0		0=70	=. , ,		
Perform technical aspects of	9%	50%	36%	5%			22
your work		3373		• 70			
Work on your project goals	5%	41%	36%	14%		5%	22
and objectives	070	1170	0070	1170		370	
Conduct a participatory							
community needs		14%	45%	32%	9%		22
assessment (e.g., PACA)							
Monitor your project goals	5%	18%	45%	23%		9%	22
and outcomes	070	1070	1070	2070		370	
Maintain your physical health		5%	14%	43%	38%		21
Maintain your		5%	19%	48%	29%		21
mental/emotional health		3%	19%	40%	29%		۷۱
Maintain your personal safety		5%	36%	36%	23%		22
and security		3%	30%	30%	23%		22

D5: How effective was your In-Service Training (IST) in preparing you to--

	Not effective	Poor	Adequate	Effective	Very Effective	NA/No training	Total
Manage cultural differences	3%	19%	41%	28%	3%	6%	32
Deal with adjustment issues		12%	47%	25%	3%	12%	32
Build and strengthen working relationships with counterparts/community partners	9%	41%	34%	9%		6%	32
Use language needed in work and social interactions	3%	10%	39%	19%	6%	23%	31
Perform technical aspects of your work	16%	26%	42%	16%			31
Work on your project goals and objectives	10%	26%	45%	19%			31
Conduct a participatory community needs assessment (e.g.,PACA)	9%	25%	34%	19%		12%	32
Monitor project goals and outcomes	9%	22%	50%	19%			32
Maintain your physical health		9%	19%	38%	22%	12%	32
Maintain your mental/emotional health	3%	9%	25%	34%	12%	16%	32
Maintain your personal safety and security	3%	9%	44%	19%	19%	6%	32

D8: Did you have this skill before joining the Peace Corps?

	No/ No answer	Yes	Total
Skills specific to my assignment	12	20	32
Assessing community needs	24	8	32
Organizing/implementing community activities	13	19	32
Building capacity of local organizations	27	5	32
Monitoring, reporting, and evaluating my work	13	19	32
Designing and implementing training sessions	14	18	32

D8: Is the skill needed for your Peace Corps work?

	No/ No answer	Yes	Total
Skills specific to my assignment	6	25	31
Assessing community needs	2	29	31
Organizing/implementing community activities	6	25	31
Building capacity of local organizations	4	27	31
Monitoring, reporting, and evaluating my work	5	26	31
Designing and implementing training sessions	5	27	32

D8: Have you had adequate Peace Corps training to acquire the skill?

	No/ No answer	Yes	Total
Skills specific to my assignment	16	9	25
Assessing community needs	3	27	30
Organizing/implementing community activities	12	16	28
Building capacity of local organizations	14	14	28
Monitoring, reporting, and evaluating my work	10	20	30
Designing and implementing training sessions	14	14	28

E. Volunteer Assignment Goals and Impact

This section reports Volunteers' self-assessments of their impact on the individuals and organizations in the communities in which they serve. At the end of this section, Volunteers' third goal activities, participation in Coverdell World Wise School/Correspondence Match (CWWS/CM) and use of Peace Corps resources to support their work are reported in questions.

E1: To what extent does your Volunteer work assignment address the following?

	Not at all 1	2	3	4	Exceptionally 5	NA	Total
Meets the objectives of the project plan	15%	12%	45%	18%	9%		33
Builds local capacity for sustainability	12%	15%	39%	27%	6%		33
Involves local people in planning and implementing activities	9%	12%	39%	30%	9%		33
Complements other local development activities	18%	15%	39%	18%	6%	3%	33
Transfers skills to host country individuals and organizations	6%	15%	33%	30%	15%		33
Mobilizes host country nationals (HCNs) to volunteer	24%	33%	33%	6%	3%		33
Helps promote a better understanding of Americans on the part of the peoples served (goal 2)	3%	12%	33%	18%	33%		33
Helps promote a better understanding of other peoples on the part of Americans (goal 3)	3%	12%	33%	15%	36%		33

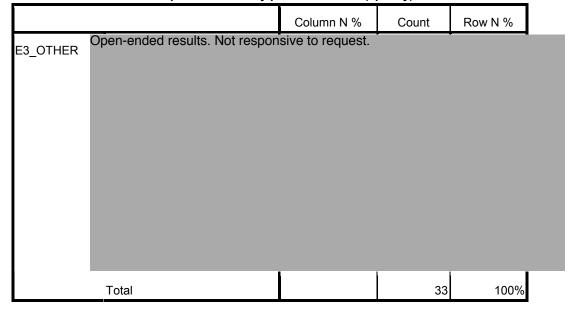
E2: To what extent does your host community--?

	Not at all 1	2	3	4	Exceptionally 5	NA	Total
Need the assistance that you provided	18%	18%	18%	36%	9%		11
Want the assistance that you provided	18%	9%	18%	45%	9%		11

E3: How much impact does your assignment have on the capacities of your host counterparts/community partners?

	None 1	2	3	4	Exceptional 5	NA	Total
Ability to access information (e.g., library, Internet, etc.)	39%	9%	30%	12%	3%	6%	33
Leadership skills	12%	6%	44%	31%	3%	3%	32
Planning and management	12%	12%	33%	36%	3%	3%	33
Problem solving/critical thinking	9%	18%	42%	24%	3%	3%	33
Self-esteem	21%	12%	27%	18%	12%	9%	33
Technical skills	15%	21%	33%	30%			33
Use of local resources	18%	3%	42%	21%	12%	3%	33
Use of external resources (e.g., grants, international NGOs)	21%	12%	33%	21%	9%	3%	33
Better understanding of Americans	12%	3%	24%	27%	33%		33
Other: Please specify below	7%		13%		7%	73%	15

E3: How much impact does your assignment have on the capacities of your host counterparts/community partners? Other (specify)



E4: How much impact does your assignment have on the capacities of your host individuals with whom you work?

	None 1	2	3	4	Exceptional 5	NA	Total
Ability to access information (e.g., library, Internet, etc.)	42%	15%	30%	6%		6%	33
Leadership skills	12%	15%	45%	18%	6%	3%	33
Planning and management	12%	27%	42%	9%	6%	3%	33
Problem solving/critical thinking	9%	24%	45%	12%	6%	3%	33
Self-esteem	6%	18%	42%	12%	18%	3%	33
Technical skills	6%	30%	42%	18%	3%		33
Use of local resources	12%	15%	39%	18%	12%	3%	33
Use of external resources (e.g., grants, international NGOs)	18%	21%	45%	9%	3%	3%	33
Better understanding of Americans	15%	3%	27%	18%	36%		33
Other: Please specify below			18%			82%	11

E4: How much impact does your assignment have on the capacities of your host individuals with whom you work? Other (specify)

	Column N %	Count	Row N %
E4_OTHER	100%	33	
Total		33	100%

E5: To what extent does your assignment enhance the capacities of organizations with whom you work?

	None 1	2	3	4	Exceptional 5	NA	Total
Identifying and prioritizing organizational needs	12%	24%	21%	12%	9%	21%	33
Leadership	12%	30%	15%	12%	6%	24%	33
Management	12%	27%	24%	12%	3%	21%	33
Monitoring and evaluation	12%	21%	30%	12%	3%	21%	33
Planning and implementing organizational activities	6%	21%	36%	12%	3%	21%	33
Teamwork/participatory decision-making	3%	27%	33%	6%	9%	21%	33
Use of local resources	9%	18%	24%	12%	15%	21%	33
Ability to mobilize, manage, and sustain local volunteers	12%	24%	24%	12%	6%	21%	33
Other: Please specify below	7%	7%	13%			73%	15

E5: To what extent does your assignment enhance the capacities of organizations with whom you work? Other (specify)

	-	Column N %	Count	Row N %	
E5_OTHER C	Open-ended results. Not respons	ive to request.			
	Total		33	100%	7

E6: How effective have you been in transferring knowledge and skills to help the following persons or groups build their capacities?

	Not at all 1	2	3	4	Exceptionally 5	NA	Total
Your counterpart/community partner	12%	9%	34%	38%	6%		32
Another institution/organization	16%	16%	28%	22%	6%	12%	32
Members of your host community	6%	9%	50%	19%	16%		32
Other: Please specify below			27%			73%	11

E7: To what extent have HC individuals gained a better understanding of Americans? Includes "Too early to tell."

	Not at all	Minimally	Moderately	Considerably	Exceptionally	Too early to tell	Total
E7	0%	0%	33%	58%	6%	3%	33

E7: To what extent have HC individuals gained a better understanding of Americans? Excludes "Too early to tell."

	Not at all	Minimally	Moderately	Considerably	Exceptionally	Total
E7			34%	59%	6%	32

E9. In which of the following third goal activities have you participated during your PC service?

		PCV Responses	% Doing This	Total PCVs Responding
\$E9Goal3Acts	Electronic updates	28	88%	
φ20 00 α.ο. τοτο	Hard copy/paper update	15	47%	
	Hosting American visitors	15	47%	
	Enrollment in the CWWS/CMS program	10	31%	
	Pen pal program/letter exchange	8	25%	
	While on home leave, spoke at a school or community group	8	25%	
	Personal website or blog	6	19%	
	Podcasted/created a slide show or video posted online	2	6%	
	Other please specify	2	6%	
	Peace Corps Week activities	1	3%	
	Total			32

E9: When asked about third goal activities, Volunteer answered "No involvement in third goal activities."

	Have done third goal activities	No third goal activities	Total
Peace Corps' third goal is to "help promote a better understanding of other peoples on the part of Americans." In which of the following third goal activities, including your contact with family and friends, have you participated during your Peace Corps	100%		33

E10: Would you recommend participation in the CWWS CMS to other Volunteers?

		I have participated in	I have participated in	
	I have not participated in	CWWS/CM & would	CWWS/CM and would	
	CWWS/CM.	recommend it	NOT recommend it	Total
E10	68%	32%		31

E11: To what extent have Americans gained a better understanding of HCNs? Includes "Too early to tell."

	Not at all	Minimally	Moderately	Considerably	Exceptionally	Too early to tell	Total
E11	0%	12%	25%	34%	28%	0%	32

E11: To what extent have Americans gained a better understanding of HCNs? Excludes "Too early to tell."

	Not at all	Minimally	Moderately	Considerably	Exceptionally	Total
E11		12%	25%	34%	28%	32


E12: Which of the following resources have been useful to you in your third goal activities?

	Yes
Coverdell World Wise Schools staff (Useful)	5
Contact with other Peace Corps staff in Washington, D.C. (Useful)	4
Information at staging (Useful)	6
Information from your post sent to you before departure (Useful)	13
Internet (Useful)	24
Invitation kits (Useful)	8
Material in staging packet (Useful)	10
Peace Corps staff at post (e.g., World Wise School contact) (Useful)	9
Recruiting (Useful)	5
Resources available from Coverdell World Wise Schools (Useful)	5
Resources available on Peace Corps website (e.g., third goal section) (Useful)	5
Training on third goal (Useful)	6
Other: Please specify below (Useful)	2

E12: Which of the following resources would/will be helpful to you in your third goal activities?

	Yes
Coverdell World Wise Schools staff (Would be helpful)	6
Contact with other Peace Corps staff in Washington, D.C. (Would be helpful)	7
Information at staging (Would be helpful)	8
Information from your post sent to you before departure (Would be helpful)	7
Internet (Would be helpful)	5
Invitation kits (Would be helpful)	6
Material in staging packet (Would be helpful)	5
Peace Corps staff at post (e.g., World Wise School contact) (Would be helpful)	8
Recruiting (Would be helpful)	6
Resources available from Coverdell World Wise Schools(Would be helpful)	5
Resources available on Peace Corps website (e.g., third goal section) (Would be helpful)	8
Training on third goal (Would be helpful)	6
Other: Please specify below (Would/will be helpful)	1

E12: Other useful/helpful resources? Other (specify)



E13: Do you know about the Peace Corps Partnership Program (PCPP)?

	No	Yes, but I haven't used it.	Yes, I have used it.	Total
E13	3%	79%	18%	33

F. Peace Corps Support

This section reports Volunteers' assessments of in-country Peace Corps.

F2: How satisfied are you with the health care you received from your PCMO(s)?

	Not at all	Minimally	Adequately	Considerably	Exceptionally	Not Used	Total
F2		3%	9%	30%	58%		33

F3: How satisfied are you with the following support provided by in-country PC staff?

	Not at all 1	2	3	4	Completely 5	NA	Total
Administrative/logistical	13%	29%	35%	16%	6%		31
Cross-cultural	3%	39%	30%	18%	3%	6%	33
Emotional	6%	24%	39%	21%	3%	6%	33
Feedback on my work reports	39%	24%	21%	15%			33
Job assignment	15%	33%	24%	21%	6%		33
Language learning	3%	9%	42%	24%	21%		33
Medical		3%	9%	27%	61%		33
Safety and security	9%	9%	39%	30%	12%		33
Site selection/preparation	27%	30%	24%	12%	6%		33
Technical skills	12%	42%	39%	6%			33

F4: How satisfied are you with the PC time and resources allocated to mental health/adjustment

issues?

	Not at all satisfied				Completely	
	1	2	3	4	satisfied 5	Total
F4	3%	18%	39%	21%	18%	33

F5: What level of PC support have you received to help cope with stress from issues such as HIV/AIDS, food insecurity, etc. in your community? (Including PCVs w/no need for support)

	No support	Minimal support	Adequate support	Considerable support	Exceptional support	NA / I have no need for support	Total
F5	3%	27%	27%	9%		33%	33

F5: What level of PC support have you received to help cope with stress from issues such as HIV/AIDS, food insecurity, etc. in your community? (Excluding PCVs w/no need for support)

				Considerable	Exceptional	
	No support	Minimal support	Adequate support	support	support	Total
F5	5%	41%	41%	14%	0%	22

F6: How would you rate your interaction with the Country Director in terms of the following?

	Not adequate	Adequate	Total
Responsiveness to my issues	16%	84%	32
Informative content	31%	69%	32
My comfort level discussing issues	6%	94%	32
Adequacy of visits	25%	75%	32

F6: How would you rate your interaction with the PTO/SRPTC in terms of the following?

	Not adequate	Adequate	Total
Responsiveness to my issues	31%	69%	32
Informative content	50%	50%	32
My comfort level discussing issues	38%	62%	32
Adequacy of visits	25%	75%	32

F6: How would you rate your interaction with the APCD/Program Manager in terms of the following?

	Not adequate	Adequate	Total
Responsiveness to my issues	47%	53%	32
Informative content	53%	47%	32
My comfort level discussing issues	38%	62%	32
Adequacy of visits	31%	69%	32

F6: How would you rate your interaction with the PCMO in terms of the following?

	Not adequate	Adequate	Total
Responsiveness to my issues	3%	97%	32
Informative content	6%	94%	32
My comfort level discussing issues	0%	100%	32
Adequacy of visits	16%	84%	31

F6: How would you rate your interaction with the Safety and Security Coordinator in terms of the following?

	Not adequate	Adequate	Total
Responsiveness to my issues	38%	62%	32
Informative content	38%	62%	32
My comfort level discussing issues	19%	81%	32
Adequacy of visits	47%	53%	32

F6: How would you rate your interaction with the Training Manager in terms of the following?

	Not adequate	Adequate	Total
Responsiveness to my issues	29%	71%	31
Informative content	58%	42%	31
My comfort level discussing issues	42%	58%	31
Adequacy of visits	48%	52%	31

F6: How would you rate your interaction with administrative staff in terms of the following?

	Not adequate	Adequate	Total
Responsiveness to my issues	10%	90%	30
Informative content	32%	68%	31
My comfort level discussing issues	19%	81%	31
Adequacy of visits	32%	68%	31

F6: How would you rate your interaction with other post staff (please specify) in terms of the following?

	Not adequate	Adequate	Total
Responsiveness to my issues	43%	57%	7
Informative content	33%	67%	9
My comfort level discussing issues	38%	62%	8
Adequacy of visits	44%	56%	9

F7: To what extent is your CD aware of Volunteer issues and concerns through interactions with Volunteers?

	Not at all	Minimally	Adequately	Considerably	Completely	Total
F7	13%	16%	32%	32%	6%	31

F8: What is the most effective way you use to communicate with PC staff?

Most effective	In-person visits	36%	12
	Cellphone (voice)	36%	12
	Other. Please specify	9%	3
	Text messaging	6%	2
	Email/ Internet	6%	2
	Telephone not at residence or work	3%	1
	CB radio	3%	1
	Telephone at residence or work		
	Letters		
	Total	100%	33

F8: What is the second most effective way you use to communicate with PC staff?

Second most effective	In-person visits	35%	11
	Cellphone (voice)	26%	8
	Telephone at residence or work	13%	4
	Text messaging	10%	3
	Email/ Internet	10%	3
	CB radio	6%	2
	Other. Please specify		
	Telephone not at residence or work		
	Letters		
	Total	100%	31

F8: What is the third most effective way you use to communicate with PC staff?

(C11_THREE) Third most	Email/ Internet	40%	12
effective	Text messaging	27%	8
	Cellphone (voice)	13%	4
	In-person visits	10%	3
	Letters	7%	2
	CB radio	3%	1
	Other. Please specify		
	Telephone not at residence or work		12
	Telephone at residence or work		
	Total	100%	30

F9: How do you rate the effectiveness of your communication resources for contacting in-country PC staff?

	Very poor	Poor	Adequate	Good	Excellent	Total
F9	9%	27%	33%	18%	12%	33

G. Your Safety and Security

This section reports on how safe and informed about their safety Volunteers feel. Their experiences with reported and unreported crimes are summarized.

G1: How safe do you feel ...?

			Adequately			
	Not at All Safe	Often Safe	Safe	Usually Safe	Very Safe	Total
Where you live		9%	6%	38%	47%	32
Where you work			9%	31%	59%	32
When you travel in-country		9%	47%	31%	12%	32
City where main Peace Corps		25%	28%	28%	19%	32
office is located		25%	20 70	20 70	1970	32

G2: Please indicate the number of times you experienced the following types of discrimination/harassment.

	Never	Once	2-5 times	6-10 times	11-25 times	26+ times	Total
Age	78.9%		15.8%			5.3%	19
Anti-American	50.0%	5.0%	25.0%	5.0%	15.0%		20
Disability	100.0%						19
Gender	88.9%					11.1%	18
Racial/color	61.9%		9.5%	14.3%	4.8%	9.5%	21
Religious	84.2%	5.3%	5.3%			5.3%	19
Sexual (verbal)	57.1%	9.5%	9.5%	9.5%		14.3%	21
Sexual (physical)	73.7%	10.5%	15.8%				19
Sexual orientation	94.7%			5.3%			19

G2: Please indicate the number of times you reported discrimination/harassment events to PC.

	Never	Once	2-5 times	6-10 times	11-25 times	26+ times	Total
Age	75.0%		25.0%				4
Anti-American	100.0%						9
Gender	100.0%						2
Racial/color	71.4%	28.6%					7
Religious	100.0%						3
Sexual (verbal)	83.3%		16.7%				6
Sexual (physical)	100.0%						5

G3: Please indicate the number of times you experienced the following types of crimes.

	Never	Once	2-5 times	6-10 times	11-25 times	26+ times	Total
Burglary	73.9%	17.4%	8.7%				23
Theft	73.9%	17.4%	8.7%				23
Robbery	90.9%	9.1%					22
Physical assault	95.7%	4.3%					23
Aggravated assault	95.7%		4.3%				23
Sexual assault	85.7%	9.5%	4.8%				21
Rape	100.0%						21

G3: Please indicate the number of times you reported the following crimes to Peace Corps.

	Never	Once	2-5 times	6-10 times	11-25 times	26+ times	Total
Burglary	16.7%	66.7%	16.7%				6
Theft	50.0%	50.0%					6
Robbery		100.0%					2
Physical assault		100.0%					1
Aggravated assault			100.0%				1
Sexual assault	100.0%						3

G4: If you did not report your experience with burglary, please your reason(s) for not reporting.

		PCV Responses	% Reason Not Rptd	Total PCVs Responding
\$NoRpBurg	I did not think the PC could help	2	100%	
	I felt it was too minor or common to report	2	100%	
	I believed it could result in changing sites	1	50%	
	It might hurt my relationship with the community	1	50%	
	Concerns of a possible breach in confidentiality			
	Reporting might result in disciplinary action against me			
	Other			
	Total			2

^{*}Percents may total to more than 100% since Volunteers were asked to "mark all that apply."

G4: If you did not report your experience with theft, please your reason(s) for not reporting.

		DCV/ Decreases	% Reason Not	Total PCVs
		PCV Responses	Rptd	Responding
\$NoRpTheft	I felt it was too minor or common to report	3	60%	
	Other	3	60%	
	I did not think the PC could help			
	I believed it could result in changing sites			
	Concerns of a possible breach in confidentiality			
	Reporting might result in disciplinary action against me			
	It might hurt my relationship with the community			
	Total			5

^{*}Percents may total to more than 100% since Volunteers were asked to "mark all that apply."

G4: If you did not report your experience with robbery, please your reason(s) for not reporting.

		PCV Responses	% Reason Not	Total PCVs Responding
\$NoRpRobb	I did not think the PC could help			2
	I believed it could result in changing sites			
	I felt it was too minor or common to report			
	Concerns of a possible breach in confidentiality			s
	Reporting might result in disciplinary action against me			s
	It might hurt my relationship with the community			9
	Other			
	Total			

^{*}Percents may total to more than 100% since Volunteers were asked to "mark all that apply."

G4: If you did not report your experience with physical assault, please your reason(s) for not reporting.

		PCV Responses	% Reason Not Rptd	Total PCVs Responding
\$NoRpPhAs	I did not think the PC could help I believed it could result in changing sites I felt it was too minor or common to report Concerns of a possible breach in confidentiality Reporting might result in disciplinary action against me It might hurt my relationship with the community	PCV Responses	Rptd	Responding
	Other Total			

^{*}Percents may total to more than 100% since Volunteers were asked to "mark all that apply."

G4: If you did not report your experience with aggravated assault, please your reason(s) for not reporting.

\$NoRpAgAs I did not think the PC could help I believed it could result in changing sites		=	oporang.	
I believed it could result in changing sites			PCV Responses	
common to report Concerns of a possible breach in confidentiality Reporting might result in disciplinary action against me It might hurt my relationship with the community Other Total	\$NoRpAgAs	I believed it could result in changing sites I felt it was too minor or common to report Concerns of a possible breach in confidentiality Reporting might result in disciplinary action against me It might hurt my relationship with the community Other		

^{*}Percents may total to more than 100% since Volunteers were asked to "mark all that apply."

G4: If you did not report your experience with sexual assault, please your reason(s) for not reporting.

		PCV Responses	% Reason Not Rptd	Total PCVs Responding
\$NoRpSxAs	I did not think the PC could help	2	67%	
	I felt it was too minor or common to report	1	33%	
	Other	1	33%	
	I believed it could result in changing sites			
	Concerns of a possible breach in confidentiality			
	Reporting might result in disciplinary action against me			
	It might hurt my relationship with the community			
	Total			3

^{*}Percents may total to more than 100% since Volunteers were asked to "mark all that apply."

G4: If you did not report your experience with rape, please your reason(s) for not reporting.

		PCV Responses	% Reason Not Rptd	Total PCVs Responding
\$NoRpRape	I did not think the PC could help I believed it could result in changing sites I felt it was too minor or common to report Concerns of a possible breach in confidentiality Reporting might result in disciplinary action against me It might hurt my relationship with the community		Rptd	Responding
	Other Total			

^{*}Percents may total to more than 100% since Volunteers were asked to "mark all that apply."

H. Volunteers working in HIV/AIDS

This section reports Volunteers' involvement in HIV/AIDS and their perceived effectiveness of their HIV/AIDS related activities.

H1: Which of the following best describes your involvement in HIV/AIDS activities?

	-				
			Involved in		
		HIV/AIDS work is	HIV/AIDS efforts,		
	HIV/AIDS work is	part of my	not	Not involved in	
	my primary	secondary	primary/secondary	any HIV/AIDS	
	assignment.	activities.	work	related activities	Total
H1	16%	41%	41%	3%	32

H2: How well has PC training prepared you to undertake your HIV/AIDS activities?

	Not at all	Poorly	Adequately	Well	Very well	NA	Total
H2		10%	45%	35%	6%	3%	31

H3: In working with HC individuals or groups, how would you rate the effectiveness of your specific HIV/AIDS activities? (Including the "Don't Know" responses)

	Seldom effective	Sometimes effective	Often effective	Almost always effective	Don't know	Total
H3		35%	32%	26%	6%	31

H3: In working with HC individuals or groups, how would you rate the effectiveness of your specific HIV/AIDS activities? (Excluding the "Don't Know" responses)

		Sometimes		Almost always	
	Seldom effective	effective	Often effective	effective	Total
Н3		38%	34%	28%	29

I. Your Life in the Peace Corps

This section reports on Volunteers' descriptions of and adjustments to their living conditions, including stress factors and how Volunteers cope with stress.

I1: Have you lived with a host country individual or family?

	No, I have never lived with a host	Yes, I lived with a host country individual or family	Yes, in my	Yes, both during PST and later in	
	or f	only	during PST).	my community.	Total
l1	7%	80%	3%	10%	30

12: How often do you interact with HCNs in community/family social events?

	Daily	Several times a week	Weekly	Several times a month	Monthly	Less than once a month	Total
12	61%	19%	6%		3%	10%	31

13: How well can you communicate in the language used by most people in your

community?

	Not at all	Poorly	Adequately	Well	Very well	Total
13		6%	35%	23%	35%	31

14: Do you have the following at your worksite?

		Sometimes or	
	Never	more often	Total
Electricity	23%	77%	31
Running water	52%	48%	31

I4: Do you have the following at your residence?

		Sometimes or	
	Never	more often	Total
Electricity	23%	77%	26
Running water	50%	50%	26

15: How well do your PC experiences match the expectations you had before you became a

Volunteer?

	Not at all	Minimally	Moderately	Considerably	Exceptionally	Total
15	10%	16%	52%	19%	3%	31

17: To what extent do the following create stress and/or emotional health issues for you?

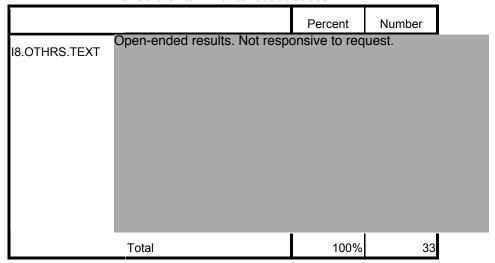
	Not at all stressful 1	2	3	4	Exceptionally stressful 5	NA	Total
Cultural issues	7%	33%	50%	10%			30
Dealing with violence in country (e.g., civil unrest, domestic violence, corporal punishment)	33%	43%	17%	7%			30
Health/medical problems	20%	17%	53%	3%	3%	3%	30
Issues including family, friends, loved ones in U.S.	10%	30%	23%	27%	7%	3%	30
Isolation/loneliness	10%	17%	23%	33%	17%		30
Local language	17%	30%	40%	13%			30
Primary assignment	13%	23%	33%	23%	7%		30
Romantic relationships in- country	20%	30%	17%	17%	7%	10%	30
Interactions with other Volunteers	33%	40%	13%	7%	3%	3%	30
Interactions with PC Staff	3%	27%	23%	30%	17%		30
Safety and security	20%	50%	27%		3%		30
Other: Please specify below			29%	14%	29%	29%	7

18: Please mark all of the typical ways in which you cope with stress.

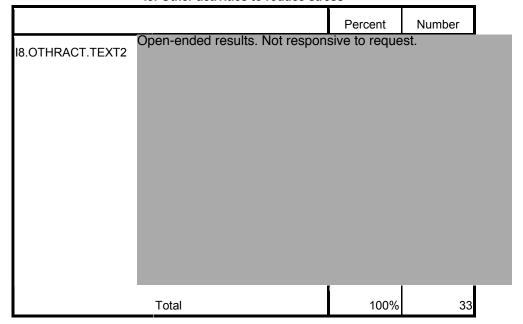
		PCV Responses	% Using This Stress Reducer	Total PCVs Responding
\$I8LessStress	Talk with friends and family in US	24	80%	
	Do sports	24	80%	
	Pursue personal hobbies	22	73%	
	Talk with PCVs outside my community	21	70%	
	Leave the community for a time	21	70%	
	Get involved in other projects	17	57%	
	Talk with co-workers or friends (not PCVs)	15	50%	
	Pray	11	37%	
	Talk with PC in-country staff	10	33%	
	Talk with PCVs in my community	8	27%	
	Meditate	5	17%	
	Do other activity (specify)	5	17%	
	Talk with my host family	2	7%	
	Talk with Office of Special Services staff	1	3%	
	Total			30

^{*}Percents total to more than 100% since Volunteers were asked to "mark all that apply."

18: Others I talk with to reduce stress



18: Other activities to reduce stress



I8: When asked about ways of coping with stress, Volunteers who answered "No stress"

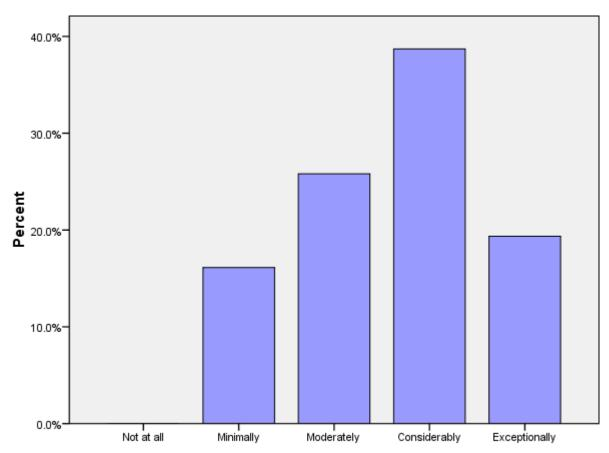
	No	Yes, I have no stress	Total
I8.NOSTRESS	100%		33

J. Overall Assessment of Peace Corps Service

This section reports Volunteers' level of satisfaction with their Peace Corps service and their expectations about completing their service.

J1a: How personally rewarding do you find your overall Peace Corps service?

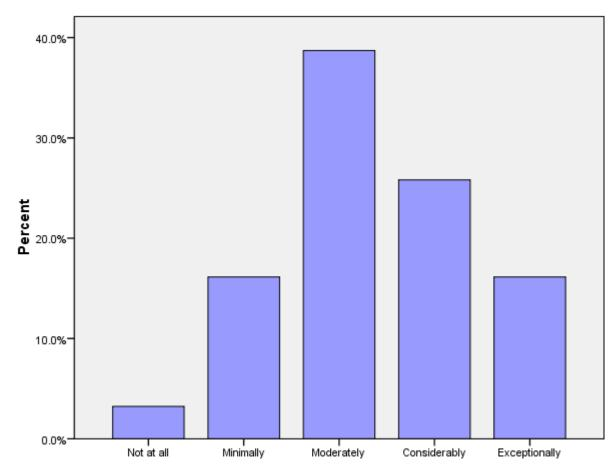
	Not at all	Minimally	Moderately	Considerably	Exceptionally	Total
J1A		16%	26%	39%	19%	31



J1a: How personally rewarding do you find your overall Peace Corps service?

J1b: How personally rewarding do you find your community involvement?

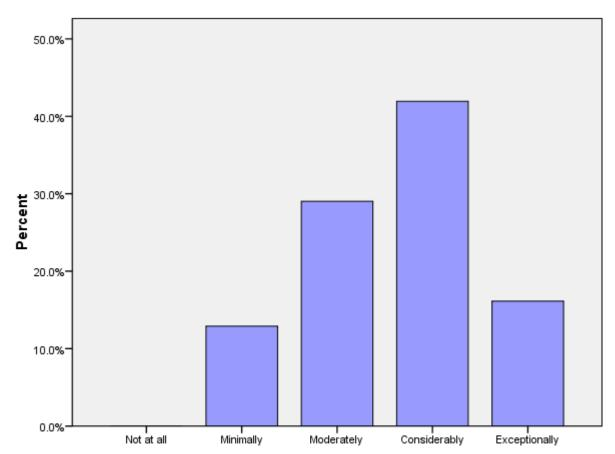
	Not at all	Minimally	Moderately	Considerably	Exceptionally	Total
J1B	3%	16%	39%	26%	16%	31



J1b: How personally rewarding do you find your community involvement?

J1c: How personally rewarding do you find your experience with other Volunteers?

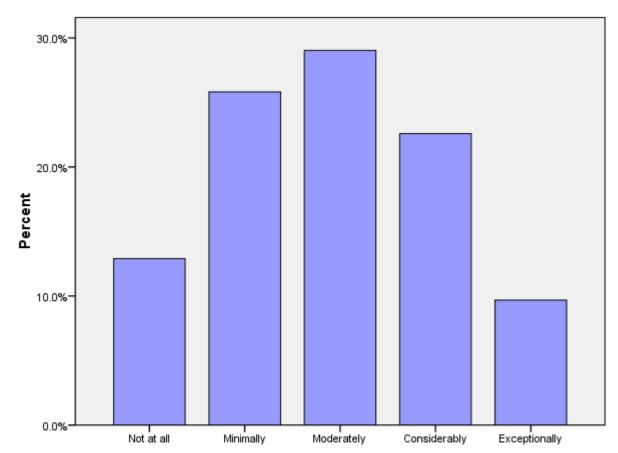
	Not at all	Minimally	Moderately	Considerably	Exceptionally	Total
J1C		13%	29%	42%	16%	31



J1c: How personally rewarding do you find your experience with other Volunteers?

J1d: How personally rewarding do you find your work with counterparts/community partners?

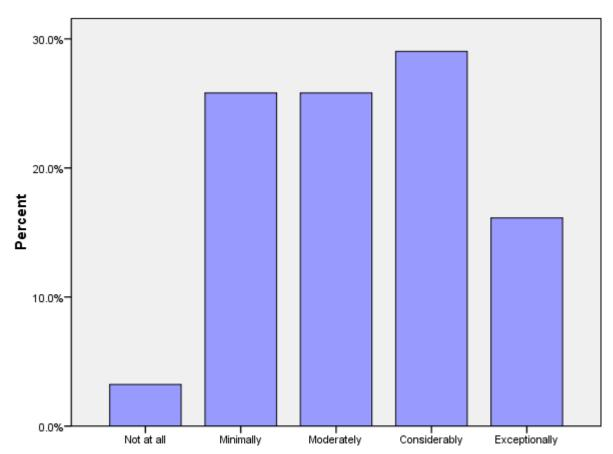
	Not at all	Minimally	Moderately	Considerably	Exceptionally	Total
J1D	13%	26%	29%	23%	10%	31



J1d: How personally rewarding do you find your work with counterparts/community partners?

J1e: How personally rewarding do you find your experience with other HCNs?

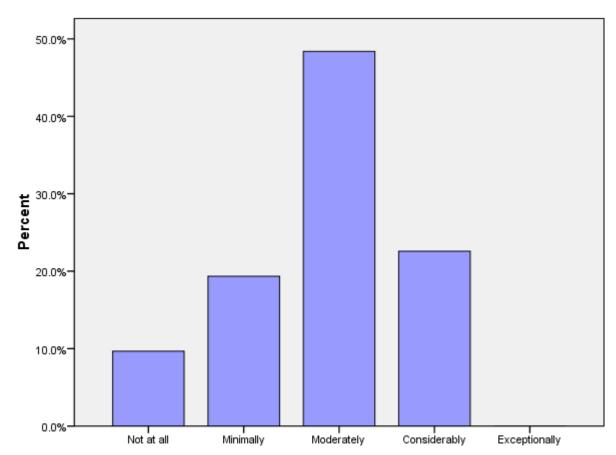
	Not at all	Minimally	Moderately	Considerably	Exceptionally	Total
J1E	3%	26%	26%	29%	16%	31



J1e: How personally rewarding do you find your experience with other HCNs?

J2a (PCVs at post 9 months+ months): Please rate how well you think you achieved Goal 1.

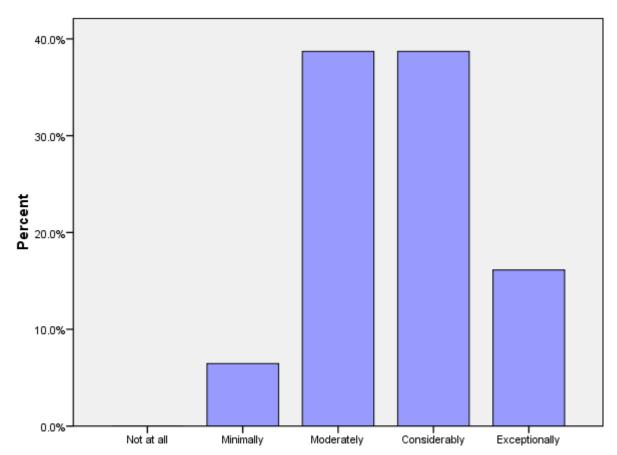
	Not at all	Minimally	Moderately	Considerably	Exceptionally	Total
J2A	10%	19%	48%	23%		31



J2a (PCVs at post 9 months+ months): Rate how well you think you achieved Goal 1.

J2b: (PCVs at post 9 months+ months): Please rate how well you think you achieved Goal 2.

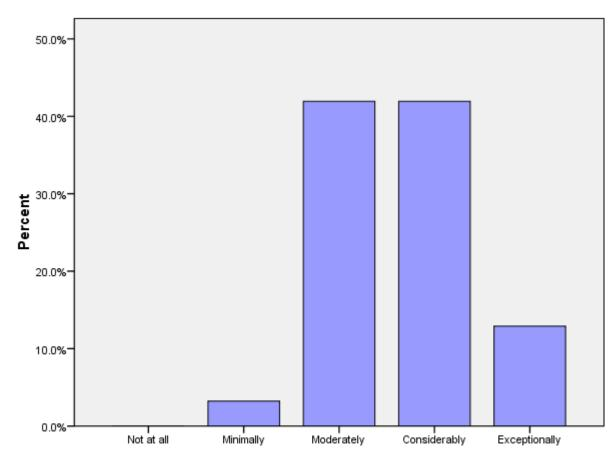
	Not at all	Minimally	Moderately	Considerably	Exceptionally	Total
J2B		6%	39%	39%	16%	31



J2b (PCVs at post 9 months+ months): Rate how well you think you achieved Goal 2.

J2c (PCVs at post 9 months+ months): Please rate how well you think you achieved Goal 3.

	Not at all	Minimally	Moderately	Considerably	Exceptionally	Total
J2C		3%	42%	42%	13%	31



J2c (PCVs at post 9 months+ months): Please rate how well you think you achieved Goal 3.

J3: Today, would you make the same decision to join the Peace Corps?

	No	Not likely	Possibly	Probably	Definitely	Total
J3	6%	6%	32%	23%	32%	31

J4: Would you recommend Peace Corps service to others you think are qualified?

	No	Not likely	Possibly	Probably	Definitely	Total
J4	10%	10%	16%	32%	32%	31

J5: Do you intend to complete your Peace Corps service?

-	No	Not sure	Yes	Might extend	Total
J5		19%	68%	13%	31

J6: Would your host country benefit most if the Peace Corps program was---?

			Refocused/redesig			
	Discontinued	Reduced	ned	Maintained as is	Expanded	Total
J6	13%	6%	61%	16%	3%	31

K. Activities After Peace Corps Service

This section reports on Volunteers' plans for after they have completed their Peace Corps Service.

K1: What are your plans after your Peace Corps service? Work in government.

Government					
In the U.S.	In your host	In another country	N		
in the 0.3.	country	in another country	IN		
100%	14%	71%	7		

^{*} Percent of cases was used. Percentages will be greater than 100 since Volunteers were asked to select all that applied.

K1: What are your plans after your Peace Corps service? Work in the private sector.

Private Sector					
In the U.S.	In your host	In another country	N		
in the 0.5.	country	In another country	IN		
83%	17%	50%	6		

^{*} Percent of cases was used. Percentages will be greater than 100 since Volunteers were asked to select all that applied.

K1: What are your plans after your Peace Corps service? Work for an NGO.

NGO					
In the U.S.	In your host country	In another country	Z		
100%	,	•	5		

^{*} Percent of cases was used. Percentages will be greater than 100 since Volunteers were asked to select all that applied.

K1: What are your plans after your Peace Corps service? Work for PC Response.

Peace Corps Response					
In the U.S.	In your host country	In another country	N		
0%	25%	, and the second	4		

^{*} Percent of cases was used. Percentages will be greater than 100 since Volunteers were asked to select all that applied.

K1: What are your plans after your Peace Corps service? Continue to participate in volunteer activities.

Volunteer Activities					
In the U.S.	In your host	In another country	N		
III tile 0.3.	country	in another country	IN		
80%	20%	40%	5		

^{*} Percent of cases was used. Percentages will be greater than 100 since Volunteers were asked to select all that applied.

K1: What are your plans after your Peace Corps service? Graduate school/academic credentialing.

Graduate School					
	In your host				
In the U.S.	country	In another country	N		
75%	0%	25%	4		

^{*} Percent of cases was used. Percentages will be greater than 100 since Volunteers were asked to select all that applied.

K1: What are your plans after your Peace Corps service? Travel.

Travel					
In the U.S.	In your host country	In another country	N		
50%	12%	62%	8		

^{*} Percent of cases was used. Percentages will be greater than 100 since Volunteers were asked to select all that applied.

K1: What are your plans after your Peace Corps service? Other.

Other				
In the U.S.	In your host country	In another country	N	
100%	,	•	1	

^{*} Percent of cases was used. Percentages will be greater than 100 since Volunteers were asked to select all that applied.

K2:How prepared do you feel to share your Peace Corps experience and knowledge of your host country with others in the United States when you return?

	Not at all	Minimally	Moderately	Considerably	Total
How prepared do you feel to	0%	9%	18%	73%	
share your Peace Corps					
experience and knowledge of					
your host country with others in					11
the United States when you					
return?					

K3: How well do you feel Peace Corps has prepared you for life in the U. S. after you return?

	Not at all	Minimally	Moderately	Considerably	Exceptionally	Total
How well do you feel Peace	0%	18%	73%	9%	0%	
Corps has prepared you for life						
in the U.S. after your return?						11

K6: Have your life/career goals changed because of your Peace

Corps service?

	No	Yes	Total
Have your life/career goals	50%	50%	
changed because of your			
Peace Corps service?			10

K7: How well informed are you about the following opportunities for returned Volunteers:

	Not informed	Somewhat informed	Well informed	N
Peace Corps Response	0%	91%	9%	11
Peace Corps' Fellows/USA program	18%	73%	9%	11
Noncompetitive eligibility	27%	64%	9%	11
RPCV Career Center in Washington, D.C.	0%	100%	0%	11
Returned Volunteer Services	18%	82%	0%	11

K8: How did you first learn about the Fellows/USA program?

	ou mot louin about the remember		
Learn about Fellows/USA	At COS Conference	40%	Ti.
program	Word of mouth	40%	Ti.
	PC Website	30%	Ti.
	From a recruiter	20%	li.
	At PST	10%	li.
	At IST	10%	li.
	Mid-service mailing from PC	10%	li.
	University website	10%	
	From staff in the host country's PC office	10%	
	Other	10%	i.
	Hotline	0%	li li
	At post's information resource center	0%	
	N		10

^{*} Percent of cases was used. Percentages will be greater than 100 since Volunteers were asked to select all that applied.

K9: Which of the following resources do you think will be helpful as you exit Peace Corps service?

	Peace Corps service		
K9 Resources	Applying to federal government with RPCV noncompetitive eligibility	64%	
	RPCV career conferences	45%	
	RPCV Handbook	36%	
	Electronic newsletter with job postings and career advice	36%	
	Career Resource Manual	27%	
	List of RPCVs willing to talk to me about their careers	27%	
	RPCV job search webinars	27%	
	Access to free job bulletins	27%	
	Guide to speaking about my PC service to others (third goal)	18%	
	NOT SURE	18%	
	Connection with RPCVs through a mentoring program	9%	
	Self-assessment software (SIGI 3)	9%	
	Other	9%	
	N		11

^{*} Percent of cases was used. Percentages will be greater than 100 since Volunteers were asked to select all that applied.

K10: Which of the following third goal (helping promote a better understanding of peoples on the part of Americans) activities do you plan to do when you return to the U. S.?

K10 Third Goal	Speak to a group of adults about my experience	64%	
	Write stories from my PC service on my own	64%	
	Continue with volunteerism and service learning	55%	
	Speak to school age children about my experience	55%	
	Join a RPCV group	55%	
	NOT SURE	27%	
	Participate in PC Week	18%	
	Write stories from my PC service in conjunction with CWWS	9%	
	Obtain and use PC third goal resources	9%	
	Other	0%	
	N		11

^{*} Percent of cases was used. Percentages will be greater than 100 since Volunteers were asked to select all that applied.