

Peace Corps Volunteer 2009 Annual Volunteer Survey

Togo October 7, 2009

Office of Strategic Information, Research and Planning

Table of Contents

Introduction to the 2009 Annual Volunteer Survey Report	3
Overview of the Post's 2009 Volunteer Survey Respondents	4
A. Applying to the Peace Corps	7
B. Preparation for the Peace Corps	10
C. Your Peace Corps Assignment	11
D. Training for Peace Corps Assignment	16
E. Volunteer Assignment Goals and Impact	19
F. Peace Corps Support	27
G. Your Safety and Security	33
H. Volunteers Working in HIV/AIDS	42
I. Your Life in the Peace Corps	43
J. Overall Assessment of Peace Corps Service	47
K. Activities After Peace Corps Service	56

Introduction to the 2009 Annual Volunteer Survey Report

This country report contains the tables and charts from the Volunteers in your country who completed the 2009 Annual Volunteer Survey (AVS). The results provide a picture of the activities, experiences and views of Peace Corps Volunteers in 2009. The results show areas where Volunteers' needs are met and identify areas where improvements may be needed. The survey was fielded from May through August 2009.

A core set of questions was asked of all Volunteers. For the first time, Volunteers were also asked a series of questions relevant to their time in country:

- Volunteers in country 8 or less months were asked about applying to and preparing for the Peace Corps.
- Volunteers in country 18 or less months were asked about the effectiveness of their preservice training (PST).
- Volunteers in country 19 or more months were asked about their post-service plans, as well as the Peace Corps' resources for their post-service transition.

Tables and graphs are labeled by survey section and the survey question. The tables show the <u>percent</u> of post respondents that selected each choice and the <u>total number</u> of post respondents that answered the question. The number of responses for each question will vary, depending on:

- whether the question was asked of all Volunteers or only the Volunteers in-country a certain number of months and
- how many of the Volunteers who were "eligible" to answer the question did respond.

Most survey questions asked respondents to select only one from a set of choices. The percentages for the "select one" responses add up to 100 percent. Other questions asked Volunteers to "mark all that apply" in situations, for example, where it is likely that respondents are involved in more than one secondary activity. The percentages of the "mark all that apply" responses will total more than 100 percent; each percentage equals the number of respondents selecting that choice divided by the number of respondents who answered the question.

Posts are encouraged to compare these 2009 results with the 2006 and 2008 survey results to note trends and changes over time. Because questions are revised from one survey to the next, a crosswalk between the 2008 and 2009 questions is posted on the OSIRP intranet page under 2009 AVS Reports "Reference Documents." The earlier 2008 survey global, regional and post reports are also posted on the OSIRP Intranet page.

Volunteers' extensive narrative responses to the 29 open-ended questions on the survey are in the post's 2009 Annual Volunteer Survey Open Ended Reponses report. All Volunteers' narrative responses to key questions will be analyzed for global themes and presented in a later report.

The number of surveys for each post includes surveys submitted online by Volunteers and completed paper surveys sent to the Peace Corps headquarters for hand-entry into the online survey system. The final count may include mostly completed partial surveys added to the final dataset after the survey closed.

Overview of the Post's 2009 Volunteer Survey Respondents

This overview presents basic information about the characteristics of Volunteers who completed the 2009 Annual Volunteer Survey at post.

Completed Surveys by Months in Country

	8 months or less		9 to 18 months		19 months or more		Total	
	Number	Percent	Number	Percent	Number	Percent	Number	Percent
Months3grp	13	19%	24	35%	32	46%	69	100%

L1: What is your age?

	20-29	30-49	50+	Total	
AGE3grp	87%	12%	1%	67	

L2: What is your gender?

	Female	Male	Total	
GENDER	58%	42%	66	

Completed surveys by project.

	Count	Column N %
Community Health and AIDS Prevention	14	20%
Girls Education & Empowerment	17	25%
Natural Resources Management	15	22%
Small Enterprise Development	21	30%
Other. Please specify	2	3%
Total	69	100%

C2: Which best describes the focus of your primary assignment/work?

		Percent	Number
C2	Business education/advising	21%	14
	Youth development	18%	12
	HIV/AIDS	10%	7
	Health extension	10%	7
	Other: Please specify	9%	6
	Environmental education	6%	4
	Agriculture/fish/livestock	6%	4
	Other education	4%	3
	Agroforestry	4%	3
	NGO development	4%	3
	Information & communications technology (ICT)	3%	2
	Water sanitation	1%	1
	Teacher training	1%	1
	Community development	1%	1
	Urban & regional planning/municipal development		
	Forestry/parks		
	Math/science teaching		
	English teaching		
	Total	100%	68

C2.TEXT: Which of the following initiatives does your primary work include? Other (specify)

		PERCENT	NUMBER	
C2.TEXT	Open-ended results. Not responsive to request.			
	Total	100%	69	

A. Applying to the Peace Corps

This section reports Volunteers' motivations in applying and accepting a Peace Corps assignment.

A1: How important were the following factors in accepting a PC assignment?

	Not Important	Somewhat important	Important	NA	Total
Different culture		23%	77%		13
Work experience		23%	77%		13
Help others	8%	8%	85%		13
International experience			100%		13
Language		54%	46%		13
Personal growth		23%	77%		13
U. S. job market	31%	38%	15%	15%	13
Serve my country	31%	23%	38%	8%	13
Travel/adventure		15%	85%		13
Other: Please specify below			40%	60%	5

A1_OTHER: How important were the following factors in accepting a PC assignment? Other (specify)

		PERCENT	NUMBER	
A1_OTHER	Open-ended results. Not responsive to request.			
	Total	100%	69	

A2. What prompted you to apply to the PC? Mark all that apply.

		PCV Responses	% Involved in Initiative	Total PCVs Responding
What prompted you to apply to PC	Personal interest in the Peace Corps	9	69%	
	Returned Peace Corps Volunteer (e.g., someone you met or know personally	7	54%	
	Peace Corps campus or community information session	4	31%	
	Article or book about the Peace Corps	3	23%	
	Peace Corps website	3	23%	
	Other: Please specify	3	23%	
	Returned Peace Corps Volunteer who spoke to your school or group about the Peace Corps	2	15%	
	Peace Corps recruiter	2	15%	
	Radio, TV, or print advertisement Peace Corps material in the mail			
	Total			13

Percents may total to more than 100% since Volunteers were asked to "Mark all that apply."

A2.OTHER.TEXT: What prompted you to apply to the PC? Other (specify)

		PERCENT	NUMBER	
A2.OTHER.TEXT	Open-ended results. Not responsive to request.			
	Total	100%	l 69	
	Total	100%	69	

B. Preparation for the Peace Corps

This section reports on Volunteers' assessment of the materials and information available before their service

B1: How useful was the information on the PC website in preparing you for the realities of living and working as a

Volunteer?

							Don't know (did not	
		Not at all 1	2	3	4	Extremely 5	access information)	Total
Е	31	8%	31%	31%	15%	8%	8%	13

B2: How useful were the PC materials about your country in helping you prepare for your service?

	Not at all 1	c	2	4	Fytromoly F	Don't know (did not access information)	
	Not at all 1	2	ა	4	Extremely 5	access information)	Total
B2	8%	38%	15%	38%			13

B3: How useful were the materials you received from the PC about your primary assignment in helping you prepare for your service?

						Don't know (did not	
	Not at all 1	2	3	4	Extremely 5	access information)	Total
B3	23%	15%	38%	23%			13

B4: How useful were the materials you received from the PC regarding the need for flexibility in adapting to your work?

						Don't know (did not	
	Not at all 1	2	3	4	Extremely 5	access information)	Total
B4			54%	31%	15%		13

B7: How prepared do you feel to meet the challenges of PC service?

	Not at all 1	2	3	4	Exceptionally 5	Total
B7	8%	15%	15%	46%	15%	13

C. Your Peace Corps Assignment

This section reports Volunteers' primary assignment work and secondary activities. The term "primary assignment" refers to the Volunteers' assignment which is part of an overall project plan designed by your host country partners and in-country Peace Corps staff.

C3: Which of the following activities does your primary assignment/work include? Mark all that apply.

				Total PCVs
		PCV Responses	% Involved in Initiative	Responding
\$C3PrmAct	Income generation	35	51%	
	Working with youth	35	51%	
	HIV/AIDS	33	49%	
	Girls' education	24	35%	
	Business advertising	23	34%	
	Nutrition education	22	32%	
	Working with NGO(s)	22	32%	
	Microenterprise development	20	29%	
	Environment work	18	26%	
	Community food security (production/marketing)	16	24%	
	Natural resources management	16	24%	
	WID/GAD	15	22%	
	Rural development	14	21%	
	English teaching	13	19%	
	Household food security	11	16%	
	Water and sanitation	11	16%	
	Working with special groups (e.g., disabled, elderly, ethnic minorities, orphans)	10	15%	
	Child survival	9	13%	
	Literacy	8	12%	
	Arts	7	10%	
	Biodiversity conservation	7	10%	

Information and communications technology (ICT)	7	10%	
World Wise Schools/ Correspondence Match	7	10%	
Mobilize host country nationals (HCNs) to volunteer	6	9%	
Sports/fitness	5	7%	
Other: Please specify	3	4%	
Library development	2	3%	
Urban development/municipal development	2	3%	
Total			68

Percents may total to more than 100% since Volunteers were asked to "Mark all that apply."

C3: Which of the following activities does your primary assignment/work include? Other (specify)

		Column N %	Count	Row N %
C3.OTHER.TEXT	Open-ended results. Not responsive to request.			
	Total		69	100%

C4: Hours Spent on Primary Assignment During Average Work Week

	None	1-10 hrs	11-20 hrs	21-30 hrs	31-40 hrs	More than 40 hrs	Total
C4Hrs6grp		38%	41%	15%	3%	3%	66

C4: How many hours do you spend on your primary assignment during an average work week?

	All Volunteers	Average	Lowest reported	Highest reported	Did not answer
C4	69	16.6	1	55	3

C5: Which of the following do your secondary activities (other than your primary assignment work) include? Mark all that apply.

				Total PCVs
		PCV Responses	% Involved in Initiative	Responding
\$C5SecAct	English teaching	25	42%	
	HIV/AIDS	25	42%	
	Income generation	23	38%	
	Working with youth	21	35%	
	Girls' education	20	33%	
	Working with NGO(s)	17	28%	
	Environment work	15	25%	
	Arts	13	22%	
	Nutrition education	13	22%	
	Sports/fitness	13	22%	
	WID/GAD	12	20%	
	Business advertising	11	18%	
	Natural resources management	11	18%	
	World Wise Schools/ Correspondence Match	11	18%	
	Mobilize host country nationals (HCNs) to volunteer	10	17%	
	Literacy	9	15%	
	Water and sanitation	9	15%	
	Microenterprise development	8	13%	
	Community food security (production/marketing)	7	12%	
	Information and communications technology (ICT)	7	12%	
	Working with special groups (e.g., disabled, elderly, ethnic minorities, orphans)	7	12%	
	Child survival	6	10%	

Household food security	5	8%	
Library development	5	8%	
Rural development	4	7%	
Biodiversity conservation	3	5%	
Urban development/municipal development	1	2%	
Other: Please specify	1	2%	
Total			60

Percents may total to more than 100% since Volunteers were asked to "Mark all that apply."

C5: Which of the following do your secondary activities include? Other (specify)

	<u> </u>	,	\ i ,	<u>/</u>
		Column N %	Count	Row N %
C5.OTHER.TEXT	Open-ended results. Not responsive to re	equest.		
	-			4000/
	Total		69	100%

C5: No Secondary Activities

		Percent	Number
C5.NONE	No	87%	60
	Yes, I have no secondary activities	13%	9
	Total	100%	69

C6: Hours Spent on Secondary Activities During Average Work Week

	None	1-10 hrs	11-20 hrs	21-30 hrs	31-40 hrs	More than 40 hrs	Total
C6Hrs6grp		77%	16%	2%	5%		57

C6. How many hours do you spend on secondary activities during an average work week?

	All Volunteers	Average	Lowest reported	Highest reported	Did not answer
C6	69	10.3	2	40	12

C7: How personally satisfying is your --?

	Not at all 1	2	3	4	Exceptionally 5	Total
Primary assignment	1%	9%	35%	42%	13%	69
Secondary project/activities	2%	8%	34%	34%	23%	62

D. Training for Peace Corps Assignment

This section reports Volunteers' assessments of the effectiveness of their Pre-Service Training and In-Service Training at post. In-Service Training (IST) includes: Reconnect; Technical IST; Mid-Service and Close of Service conferences; project management/leadership conferences; and other post-sponsored training sessions.

D1: (PCVs at post 18 months or less) How effective was your Pre-Service Training (PST) in preparing you to-

	Not effective	Poor	Adequate	Effective	Very Effective	NA/No training	Total
Manage cultural differences	6%	6%	28%	36%	19%	6%	36
Deal with adjustment issues	3%	14%	24%	38%	14%	8%	37
Work with counterparts/community partners	3%	27%	41%	19%	8%	3%	37
Use language needed in work and social interactions	3%	19%	14%	32%	27%	5%	37
Perform technical aspects of your work	5%	11%	32%	27%	19%	5%	37
Work on your project goals and objectives	6%	22%	17%	42%	11%	3%	36
Conduct a participatory community needs assessment (e.g., PACA)	3%	27%	38%	19%	11%	3%	37
Monitor your project goals and outcomes	5%	30%	41%	11%	8%	5%	37
Maintain your physical health		3%	11%	38%	38%	11%	37
Maintain your mental/emotional health			24%	41%	27%	8%	37
Maintain your personal safety and security			12%	44%	35%	9%	34

16

D5: How effective was your In-Service Training (IST) in preparing you to-

	Not effective	Poor	Adequate	Effective	Very Effective	NA/No training	Total
Manage cultural differences		12%	34%	26%	11%	17%	65
Deal with adjustment issues	2%	9%	31%	27%	12%	19%	64
Build and strengthen working relationships with counterparts/community partners		14%	34%	37%	14%	2%	65
Use language needed in work and social interactions		11%	32%	31%	11%	15%	65
Perform technical aspects of your work	6%	19%	30%	35%	10%		63
Work on your project goals and objectives	3%	12%	40%	31%	12%	2%	65
Conduct a participatory community needs assessment (e.g.,PACA)		25%	23%	20%	8%	25%	65
Monitor project goals and outcomes	5%	19%	48%	19%	6%	3%	64
Maintain your physical health	2%	5%	22%	25%	11%	37%	65
Maintain your mental/emotional health		9%	23%	22%	9%	37%	65
Maintain your personal safety and security		2%	23%	31%	15%	31%	62

D8: Did you have this skill before joining the Peace Corps?

	No/ No answer	Yes	Total
Skills specific to my assignment	29	37	66
Assessing community needs	47	20	67
Organizing/implementing community activities	28	38	66
Building capacity of local organizations	53	14	67
Monitoring, reporting, and evaluating my work	21	48	69
Designing and implementing training sessions	43	26	69

D8: Is the skill needed for your Peace Corps work?

	No/ No answer	Yes	Total
Skills specific to my assignment	1	43	44
Assessing community needs	4	60	64
Organizing/implementing community activities	3	62	65
Building capacity of local organizations	6	60	66
Monitoring, reporting, and evaluating my work	5	62	67
Designing and implementing training sessions	6	61	67

D8: Have you had adequate Peace Corps training to acquire the skill?

	No/ No answer	Yes	Total
Skills specific to my assignment	10	45	55
Assessing community needs	13	50	63
Organizing/implementing community activities	22	45	67
Building capacity of local organizations	30	35	65
Monitoring, reporting, and evaluating my work	21	39	60
Designing and implementing training sessions	19	41	60

E. Volunteer Assignment Goals and Impact

This section reports Volunteers' self-assessments of their impact on the individuals and organizations in the communities in which they serve. At the end of this section, Volunteers' third goal activities, participation in Coverdell World Wise School/Correspondence Match (CWWS/CM) and use of Peace Corps resources to support their work are reported in questions.

E1: To what extent does your Volunteer work assignment address the following?

	Not at all 1	2	3	4	Exceptionally 5	NA	Total
Meets the objectives of the project plan	1%	15%	40%	34%	10%		68
Builds local capacity for sustainability	4%	17%	38%	32%	9%		69
Involves local people in planning and implementing activities	1%	9%	17%	43%	29%		69
Complements other local development activities	4%	16%	30%	38%	12%		69
Transfers skills to host country individuals and organizations		13%	30%	37%	19%		67
Mobilizes host country nationals (HCNs) to volunteer	16%	26%	20%	28%	9%	1%	69
Helps promote a better understanding of Americans on the part of the peoples served (goal 2)	3%	9%	25%	26%	35%	3%	69
Helps promote a better understanding of other peoples on the part of Americans (goal 3)	4%	7%	17%	33%	36%	1%	69

E2: To what extent does your host community--?

	Not at all 1	2	3	4	Exceptionally 5	NA	Total
Need the assistance that you provided	6%	3%	28%	41%	22%		32
Want the assistance that you provided	3%	22%	12%	38%	25%		32

E3: How much impact does your assignment have on the capacities of your host counterparts/community partners?

	None 1	2	3	4	Exceptional 5	NA	Total
Ability to access information (e.g., library, Internet, etc.)	25%	18%	27%	18%	7%	4%	67
Leadership skills	3%	12%	39%	34%	10%	1%	67
Planning and management	4%	13%	30%	42%	9%	1%	67
Problem solving/critical thinking	11%	11%	33%	35%	9%	2%	66
Self-esteem	1%	15%	19%	48%	15%	1%	67
Technical skills	5%	17%	36%	35%	8%		66
Use of local resources	4%	9%	34%	45%	7%		67
Use of external resources (e.g., grants, international NGOs)	13%	22%	22%	28%	9%	4%	67
Better understanding of Americans	2%	9%	15%	36%	36%	2%	66
Other: Please specify below				17%	8%	75%	12

E3: How much impact does your assignment have on the capacities of your host counterparts/community partners? Other (specify)

	\ 1	• • • • • • • • • • • • • • • • • • • •			_
		Column N %	Count	Row N %	
E3_OTHER	Open-ended results. Not responsive to request.				
	Total		69	100%	

E4: How much impact does your assignment have on the capacities of your host individuals with whom you work?

	None 1	2	3	4	Exceptional 5	NA	Total
Ability to access information (e.g., library, Internet, etc.)	25%	16%	24%	21%	7%	7%	68
Leadership skills	1%	7%	38%	41%	9%	4%	69
Planning and management	6%	20%	32%	28%	10%	4%	69
Problem solving/critical thinking	6%	7%	35%	41%	7%	4%	69
Self-esteem		10%	23%	43%	19%	4%	69
Technical skills	7%	16%	38%	28%	7%	3%	68
Use of local resources	3%	7%	38%	42%	9%	1%	69
Use of external resources (e.g., grants, international NGOs)	30%	16%	20%	19%	9%	6%	69
Better understanding of Americans	3%	9%	14%	29%	42%	3%	69
Other: Please specify below			7%	13%	7%	73%	15

E4: How much impact does your assignment have on the capacities of your host individuals with whom you work? Other (specify)

7	Column N %	Count	Row N %	
E4_OTHER Open-ended results. Not responsive	to request.			
Total		69	100%	

E5: To what extent does your assignment enhance the capacities of organizations with whom you work?

	None 1	2	3	4	Exceptional 5	NA	Total
Identifying and prioritizing organizational needs	4%	29%	26%	20%	6%	14%	69
Leadership	6%	16%	38%	22%	6%	12%	68
Management	7%	13%	33%	28%	7%	12%	69
Monitoring and evaluation	9%	22%	22%	32%	3%	12%	68
Planning and implementing organizational activities	6%	12%	18%	51%	4%	9%	68
Teamwork/participatory decision-making	9%	10%	22%	40%	10%	9%	68
Use of local resources	4%	10%	36%	28%	9%	12%	67
Ability to mobilize, manage, and sustain local volunteers	7%	16%	37%	22%	6%	10%	67
Other: Please specify below	7%					93%	14

E5: To what extent does your assignment enhance the capacities of organizations with whom you work? Other (specify)

	Column N %	Count	Row N %
E5_OTHER	100%	69	
Total		69	100%

E6: How effective have you been in transferring knowledge and skills to help the following persons or groups build their capacities?

	Not at all 1	2	3	4	Exceptionally 5	NA	Total
Your counterpart/community partner		13%	29%	36%	20%	1%	69
Another institution/organization	7%	16%	41%	26%	6%	4%	69
Members of your host community	3%	12%	38%	39%	4%	4%	69
Other: Please specify below		8%			17%	75%	12

E7: To what extent have HC individuals gained a better understanding of Americans? Includes "Too early to tell."

	Not at all	Minimally	Moderately	Considerably	Exceptionally	Too early to tell	Total
E7	1%	1%	28%	43%	20%	6%	69

E7: To what extent have HC individuals gained a better understanding of Americans? Excludes "Too early to tell."

	Not at all	Minimally	Moderately	Considerably	Exceptionally	Total
E7	2%	2%	29%	46%	22%	65

E9. In which of the following third goal activities have you participated during your PC service?

		PCV Responses	% Doing This	Total PCVs Responding
\$E9Goal3Acts	Electronic updates	63	93%	
	Hard copy/paper update	51	75%	
	Hosting American visitors	45	66%	
	Personal website or blog	37	54%	
	Enrollment in the CWWS/CMS program	23	34%	
	Pen pal program/letter exchange	7	10%	
	While on home leave, spoke at a school or community group	7	10%	
	Podcasted/created a slide show or video posted online	4	6%	
	Other please specify	4	6%	
	Peace Corps Week activities			
	Total			68

Percents may total to more than 100% since Volunteers were asked to "Mark all that apply."

E9: When asked about third goal activities, Volunteer answered "No involvement in third goal activities."

	Have done third goal activities	No third goal activities	Total
Peace Corps' third goal is to "help promote a better understanding of other peoples on the part			
of Americans." In which of the following third goal	99%	1%	69
activities, including your contact with family and	99 /0	1 /0	09
friends, have you participated during your Peace			
Corps			

E10: Would you recommend participation in the CWWS CMS to other Volunteers?

	I have not participated in CWWS/CM.	I have participated in CWWS/CM & would recommend it	I have participated in CWWS/CM and would NOT recommend it	Total
E10	62%	32%	6%	66

E11: To what extent have Americans gained a better understanding of HCNs? Includes "Too early to tell."

	Not at all	Minimally	Moderately	Considerably	Exceptionally	Too early to tell	Total
E11	0%	1%	30%	35%	30%	3%	69

E11: To what extent have Americans gained a better understanding of HCNs? Excludes "Too early to tell."

	Not at all	Minimally	Moderately	Considerably	Exceptionally	Total
E11		1%	31%	36%	31%	67


E12: Which of the following resources have been useful to you in your third goal activities?

	Yes
Coverdell World Wise Schools staff (Useful)	13
Contact with other Peace Corps staff in Washington, D.C. (Useful)	9
Information at staging (Useful)	28
Information from your post sent to you before departure (Useful)	31
Internet (Useful)	49
Invitation kits (Useful)	34
Material in staging packet (Useful)	33
Peace Corps staff at post (e.g., World Wise School contact) (Useful)	13
Recruiting (Useful)	15
Resources available from Coverdell World Wise Schools (Useful)	9
Resources available on Peace Corps website (e.g., third goal section) (Useful)	15
Training on third goal (Useful)	11

E12: Which of the following resources would/will be helpful to you in your third goal activities?

	Yes
Coverdell World Wise Schools staff (Would be helpful)	25
Contact with other Peace Corps staff in Washington, D.C. (Would be helpful)	20
Information at staging (Would be helpful)	11
Information from your post sent to you before departure (Would be helpful)	12
Internet (Would be helpful)	10
Invitation kits (Would be helpful)	4
Material in staging packet (Would be helpful)	4
Peace Corps staff at post (e.g., World Wise School contact) (Would be helpful)	20
Recruiting (Would be helpful)	9
Resources available from Coverdell World Wise Schools(Would be helpful)	18
Resources available on Peace Corps website (e.g., third goal section) (Would be helpful)	14
Training on third goal (Would be helpful)	24
Other: Please specify below (Would/will be helpful)	1

E12: Other useful/helpful resources? Other (specify)



E13: Do you know about the Peace Corps Partnership Program (PCPP)?

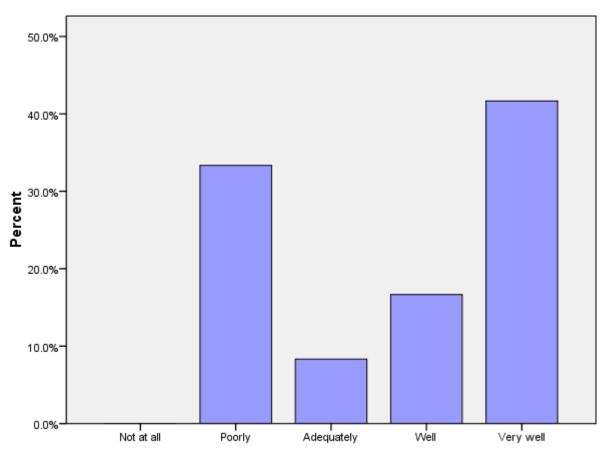
	No	Yes, but I haven't used it.	Yes, I have used it.	Total
E13	4%	61%	35%	69

F. Peace Corps Support

This section reports Volunteers' assessments of in-country Peace Corps.

F1 (PCVs at post 9+ months): How prepared for your arrival were the host people with whom you work?

	Not at all	Poorly	Adequately	Well	Very well	Total
F1		33%	8%	17%	42%	12



F1: When you arrived at your community, how prepared for your arrival were the host people with whom you work?

F2: How satisfied are you with the health care you received from your PCMO(s)?

	Not at all	Minimally	Adequately	Considerably	Exceptionally	Not Used	Total
F2		3%	9%	42%	46%		69

F3: How satisfied are you with the following support provided by in-country PC staff?

	Not at all 1	2	3	4	Completely 5	NA	Total
Administrative/logistical	7%	15%	34%	37%	6%		67
Cross-cultural	4%	12%	29%	38%	12%	4%	68
Emotional	9%	21%	24%	31%	10%	6%	68
Feedback on my work reports	20%	32%	14%	14%	6%	13%	69
Job assignment	6%	25%	35%	28%	6%	1%	69
Language learning	7%	13%	25%	42%	12%	1%	69
Medical		2%	21%	39%	38%		66
Safety and security		10%	34%	34%	22%		68
Site selection/preparation	10%	28%	33%	20%	9%		69
Technical skills	4%	19%	37%	26%	12%	1%	68

F4: How satisfied are you with the Peace Corps allocation of time and resources to mental

health/adjustment issues?

	Not at all satisfied	2	3	4	Completely satisfied 5	Total
F4	1%	29%	22%	35%	12%	68

F5: What level of PC support have you received to help cope with stress from issues such as HIV/AIDS, food insecurity, etc. in your community? (Including PCVs w/no need for support)

	No support	Minimal support	Adequate support	Considerable support	Exceptional support	NA / I have no need for support	Total
F5	6%	22%	19%	9%	3%	40%	67

F5: What level of PC support have you received to help cope with stress from issues such as HIV/AIDS, food insecurity, etc. in your community? (Excluding PCVs w/no need for support)

	No support	Minimal support	Adequate support	Considerable support	Exceptional support	Total
F5	10%	38%	32%	15%	5%	40

F6: How would you rate your interaction with the Country Director in terms of the following?

	Not adequate	Adequate	Total
Responsiveness to my issues	13%	87%	68
Informative content	18%	82%	66
My comfort level discussing issues	16%	84%	67
Adequacy of visits	39%	61%	64

F6b: How would you rate your interaction with the PTO/SRPTC in terms of the following?

	Not adequate	Adequate	Total
Responsiveness to my issues	9%	91%	56
Informative content	9%	91%	56
My comfort level discussing issues	14%	86%	57
Adequacy of visits	26%	74%	53

F6c: How would you rate your interaction with the APCD/Program Manager in terms of the following?

	Not adequate	Adequate	Total
Responsiveness to my issues	22%	78%	63
Informative content	29%	71%	62
My comfort level discussing issues	19%	81%	67
Adequacy of visits	30%	70%	63

F6d: How would you rate your interaction with the PCMO in terms of the following?

	Not adequate	Adequate	Total
Responsiveness to my issues	6%	94%	67
Informative content	5%	95%	64
My comfort level discussing issues	8%	92%	66
Adequacy of visits	8%	92%	66

F6e: How would you rate your interaction with the Safety and Security Coordinator in terms of the following?

	Not adequate	Adequate	Total
Responsiveness to my issues	14%	86%	66
Informative content	17%	83%	65
My comfort level discussing issues	11%	89%	66
Adequacy of visits	11%	89%	62

F6f: How would you rate your interaction with the Training Manager in terms of the following?

	Not adequate Adequate		Total
Responsiveness to my issues	14%	86%	59
Informative content	7%	93%	60
My comfort level discussing issues	10%	90%	59
Adequacy of visits	16%	84%	55

F6g: How would you rate your interaction with administrative staff in terms of the following?

	Not adequate	Adequate	Total
Responsiveness to my issues	24%	76%	62
Informative content	24%	76%	62
My comfort level discussing issues	27%	73%	63
Adequacy of visits	27%	73%	60

F6h: How would you rate your interaction with other post staff (please specify) in terms of the following?

	Not adequate	Adequate	Total	
Responsiveness to my issues	50%	50%	2	
Informative content	0%	100%	5	
My comfort level discussing issues	0%	100%	1	
Adequacy of visits	0%	100%	2	

F7: To what extent is your CD aware of Volunteer issues and concerns through interactions with Volunteers?

	Not at all	Minimally	Adequately	Considerably	Completely	Total
F7		33%	36%	27%	3%	66

F8: What is the most effective way you use to communicate with PC staff?

Most effective	Cellphone (voice)	53%	36
	In-person visits	21%	14
	Telephone at residence or work	9%	6
	Text messaging	6%	4
	Email/ Internet	4%	3
	Telephone not at residence or work	3%	2
	Letters	3%	2
	Other. Please specify	1%	1
	CB radio		
	Total	100%	68

F8: What is the second most effective way you use to communicate with PC staff?

Second most effective	Cellphone (voice)	22%	15
	Text messaging	21%	14
	In-person visits	21%	14
	Email/ Internet	18%	12
	Letters	12%	8
	Telephone at residence or work	7%	5
	Other. Please specify		
	Telephone not at residence or work		
	CB radio		
	Total	100%	68

F8: What is the third most effective way you use to communicate with PC staff?

	,,		
(C11_THREE) Third most	In-person visits	27%	18
effective	Letters	23%	15
	Email/ Internet	23%	15
	Text messaging	15%	10
	Cellphone (voice)	6%	4
	Other. Please specify	2%	1
	Telephone not at residence or work	2%	1
	Telephone at residence or work	2%	1
	CB radio	2%	1
	Total	100%	66

F9: How do you rate the effectiveness of your communication resources for contacting in-country PC staff?

	Very poor	Poor	Adequate	Good	Excellent	Total	
F9		10%	40%	34%	15%	67	

G. Your Safety and Security

This section reports on how safe and informed about their safety Volunteers feel. Their experiences with reported and unreported crimes are summarized.

G1: How safe do you feel ...?

	Not at All Safe	Often Safe	Adequately Safe	Usually Safe	Very Safe	Total
Where you live		1%	10%	24%	65%	68
Where you work		1%	7%	24%	68%	68
When you travel in-country	3%	9%	52%	24%	12%	67
City where main Peace Corps office is located	3%	35%	41%	12%	9%	68

G2: Please indicate the number of times you experienced the following types of discrimination/harassment.

	Never	Once	2-5 times	6-10 times	11-25 times	26+ times	Total
Age	85.5%	3.6%	5.5%	1.8%		3.6%	55
Anti-American	78.2%	7.3%	12.7%		1.8%		55
Disability	100.0%						54
Gender	55.6%	1.9%	18.5%	5.6%	9.3%	9.3%	54
Racial/color	33.9%	5.4%	10.7%	8.9%	5.4%	35.7%	56
Religious	87.3%	1.8%	5.5%	1.8%	1.8%	1.8%	55
Sexual (verbal)	55.4%	3.6%	14.3%	3.6%	8.9%	14.3%	56
Sexual (physical)	81.5%	7.4%	7.4%	1.9%	1.9%		54
Sexual orientation	98.1%	1.9%					52

G2: Please indicate the number of times you reported discrimination/harassment events to PC.

	Never	Once	2-5 times	6-10 times	11-25 times	26+ times	Total
Age	100.0%						7
Anti-American	100.0%						11
Gender	100.0%						21
Racial/color	100.0%						32
Religious	100.0%						6
Sexual (verbal)	100.0%						19
Sexual (physical)	75.0%	25.0%					8
Sexual orientation	100.0%						1

G3: Please indicate the number of times you experienced the following types of crimes.

-						r	
	Never	Once	2-5 times	6-10 times	11-25 times	26+ times	Total
Burglary	82.1%	14.3%	3.6%				56
Theft	61.0%	27.1%	11.9%				59
Robbery	87.0%	13.0%					54
Physical assault	94.4%	3.7%	1.9%				54
Aggravated assault	100.0%						53
Sexual assault	94.4%	1.9%	1.9%	1.9%			54
Rape	100.0%						53

G3: Please indicate the number of times you reported the following crimes to Peace Corps.

	Never	Once	2-5 times	6-10 times	11-25 times	26+ times	Total
Burglary	50.0%	37.5%	12.5%				8
Theft	52.4%	33.3%	14.3%				21
Robbery		100.0%					7
Physical assault	50.0%	50.0%					2
Sexual assault	33.3%	66.7%					3

G4a: If you did not report your experience with burglary, please your reason(s) for not reporting.

		PCV Responses	% Reason Not Rptd	Total PCVs Responding
\$NoRpBurg	Reporting might result in disciplinary action against me	3	60%	
	I did not think the PC could help	2	40%	
	I believed it could result in changing sites	1	20%	
	It might hurt my relationship with the community	1	20%	
	Other	1	20%	
	I felt it was too minor or common to report			
	Concerns of a possible breach in confidentiality			
	Total			5

^{*}Percents may total to more than 100% since Volunteers were asked to "mark all that apply."

G4b: If you did not report your experience with theft, please your reason(s) for not reporting.

		PCV Responses	% Reason Not Rptd	Total PCVs Responding
\$NoRpTheft	I felt it was too minor or common to report	8	62%	
	I did not think the PC could help	5	38%	
	Reporting might result in disciplinary action against me	1	8%	
	Other	1	8%	
	I believed it could result in changing sites			
	Concerns of a possible breach in confidentiality			
	It might hurt my relationship with the community			
	Total			13

^{*}Percents may total to more than 100% since Volunteers were asked to "mark all that apply."

G4c: If you did not report your experience with robbery, please your reason(s) for not reporting.

		PCV Responses	% Reason Not Rptd	Total PCVs Responding
\$NoRpRobb	I felt it was too minor or common to report	1	100%	
	I did not think the PC could help			
	I believed it could result in changing sites			
	Concerns of a possible breach in confidentiality			
	Reporting might result in disciplinary action against me			
	It might hurt my relationship with the community			
	Other			
	Total			1

^{*}Percents may total to more than 100% since Volunteers were asked to "mark all that apply."

G4d: If you did not report your experience with physical assault, please your reason(s) for not reporting.

		PCV Responses	% Reason Not Rptd	Total PCVs Responding
\$NoRpPhAs	I did not think the PC could help I believed it could result in changing sites I felt it was too minor or common to report			
	Concerns of a possible breach in confidentiality			
	Reporting might result in disciplinary action against me			
	It might hurt my relationship with the community			
	Other			
	Total			

^{*}Percents may total to more than 100% since Volunteers were asked to "mark all that apply."

G4: If you did not report your experience with aggravated assault, please your reason(s) for not reporting.

		PCV Responses	% Reason Not Rptd	Total PCVs Responding
\$NoRpAgAs	I did not think the PC could help			
	I believed it could result in changing sites			
	I felt it was too minor or common to report			
	Concerns of a possible breach in confidentiality			
	Reporting might result in disciplinary action against me			
	It might hurt my relationship with the community			
	Other			
	Total			

^{*}Percents may total to more than 100% since Volunteers were asked to "mark all that apply."

G4e: If you did not report your experience with sexual assault, please your reason(s) for not reporting.

		PCV Responses	% Reason Not Rptd	Total PCVs Responding
\$NoRpSxAs	I felt it was too minor or common to report	2	100%	
	I did not think the PC could help	1	50%	
	I believed it could result in changing sites			
	Concerns of a possible breach in confidentiality			
	Reporting might result in disciplinary action against me			
	It might hurt my relationship with the community			
	Other			
	Total			2

^{*}Percents may total to more than 100% since Volunteers were asked to "mark all that apply."

G4f: If you did not report your experience with rape, please your reason(s) for not reporting.

		PCV Responses	% Reason Not Rptd	Total PCVs Responding
\$NoRpRape	I did not think the PC could help			
	I believed it could result in changing sites			
	I felt it was too minor or common to report			
	Concerns of a possible breach in confidentiality			
	Reporting might result in disciplinary action against me			
	It might hurt my relationship with the community			
	Other			
	Total			

^{*}Percents may total to more than 100% since Volunteers were asked to "mark all that apply."

H. Volunteers Working in HIV/AIDS

This section reports Volunteers' involvement in HIV/AIDS and their perceived effectiveness of their HIV/AIDS related activities.

H1: Which of the following best describes your involvement in HIV/AIDS activities?

			Involved in HIV/AIDS			
		HIV/AIDS work is part	efforts, not	Not involved in any		
	HIV/AIDS work is my	of my secondary	primary/secondary	HIV/AIDS related		
	primary assignment.	activities.	work	activities	Total	
H1	34%	37%	26%	3%		68

H2: How well has PC training prepared you to undertake your HIV/AIDS activities?

	Not at all	Poorly	Adequately	Well	Very well	NA	Total
H2	3%	21%	32%	29%	14%	2%	66

H3: In working with HC individuals or groups, how would you rate the effectiveness of your specific HIV/AIDS activities? (Including the "Don't Know" responses)

	Seldom effective	Sometimes effective	Often effective	Almost always effective	Don't know	Total
НЗ	3%	33%	42%	14%	8%	66

H3: In working with HC individuals or groups, how would you rate the effectiveness of your specific HIV/AIDS activities? (Excluding the "Don't Know" responses)

	Seldom effective	Sometimes effective	Often effective	Almost always effective	Total
НЗ	3%	36%	46%	15%	61

I. Your Life in the Peace Corps

This section reports on Volunteers' descriptions of and adjustments to their living conditions, including stress factors and how Volunteers cope with stress.

I1: Have you lived with a host country individual or family?

		Never lived with a host country	Yes, I lived with a host country individual or family	Yes, in my community (not	Yes, both during PST and later in	
L		individual or family	only	during PST).	my community.	Total
I	11	3%	41%	3%	53%	68

12: How often do you interact with HCNs in community/family social events?

	Daily	Several times a	Weekly	Several times a	Monthly	Less than once a	Total
12	40%		16%		,		

13: How well can you communicate in the language used by most people in your community?

	Not at all	Poorly	Adequately	Well	Very well	Total
13	3%	30%	40%	19%	7%	67

I4: Do you have the following at your worksite?

	Never	Sometimes or more often	Total
Electricity	53%	47%	66
Running water	71%	29%	66

14: Do you have the following at your residence?

	Never	Sometimes or more often	Total
Electricity	43%	57%	65
Running water	68%	32%	65

15: How well do your PC experiences match the expectations you had before you became a Volunteer?

	Not at all	Minimally	Moderately	Considerably	Exceptionally	Total
15	8%	8%	45%	33%	6%	66

17: To what extent do the following create stress and/or emotional health issues for you?

	Not at all stressful 1	2	3	4	Exceptionally stressful 5	NA	Total
Cultural issues	9%	14%	41%	23%	11%	3%	66
Dealing with violence in country (e.g., civil unrest, domestic violence, corporal punishment)	10%	33%	31%	9%	6%	10%	67
Health/medical problems	8%	34%	28%	23%	5%	3%	65
Issues including family, friends, loved ones in U.S.	15%	23%	35%	20%	8%		66
Isolation/loneliness	16%	18%	30%	25%	9%	1%	67
Local language	15%	24%	30%	19%	7%	4%	67
Primary assignment	15%	24%	36%	15%	7%	3%	67
Romantic relationships in- country	37%	16%	6%	6%	6%	28%	67
Interactions with other Volunteers	39%	40%	9%	6%	3%	3%	67
Interactions with PC Staff	21%	33%	23%	12%	8%	3%	66
Safety and security	15%	48%	30%	3%		3%	66
Other: Please specify below			33%		33%	33%	3

18: Please mark all of the typical ways in which you cope with stress.

		PCV Responses	% Using This Stress Reducer	Total PCVs Responding
\$I8LessStress	Leave the community for a time	50	75%	
	Talk with friends and family in US	48	72%	
	Talk with PCVs outside my community	45	67%	
	Do sports	45	67%	
	Pursue personal hobbies	44	66%	
	Talk with PCVs in my community	37	55%	
	Get involved in other projects	34	51%	
	Talk with co-workers or friends (not PCVs)	22	33%	
	Pray	17	25%	
	Do other activity (specify)	17	25%	
	Talk with my host family	12	18%	
	Meditate	11	16%	
	Talk with PC in-country staff	9	13%	
	Talk with Office of Special Services staff			
	Total			67

^{*}Percents total to more than 100% since Volunteers were asked to "mark all that apply."

18: Others I talk with to reduce stress

	io. Others I talk with to reduce stress		
		Percent	Number
I8.OTHRS.TEXT	Open-ended results. Not responsive to request.		
	Total	100%	69

18: Other activities to reduce stress

		Percent	Number
I8.OTHRACT.TEXT2	Open-ended results. Not responsive to request.		
	Total	100%	60
	Total	100%	69

18: When asked about ways of coping with stress, Volunteers who answered "No stress"

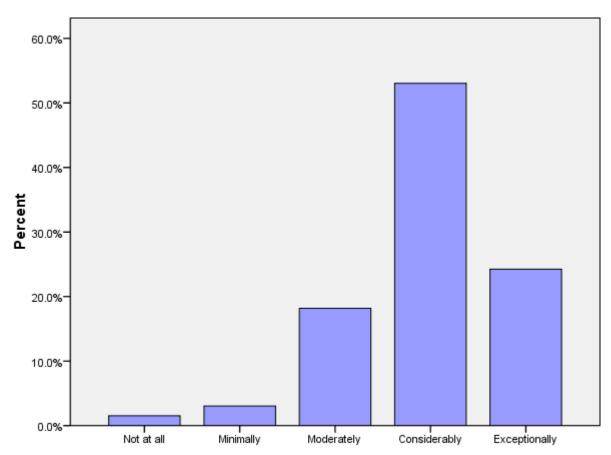
	No	Yes, I have no stress	Total
I8.NOSTRESS	100%		69

J. Overall Assessment of Peace Corps Service

This section reports Volunteers' level of satisfaction with their Peace Corps service and their expectations about completing their service

J1a: How personally rewarding do you find your overall Peace Corps service?

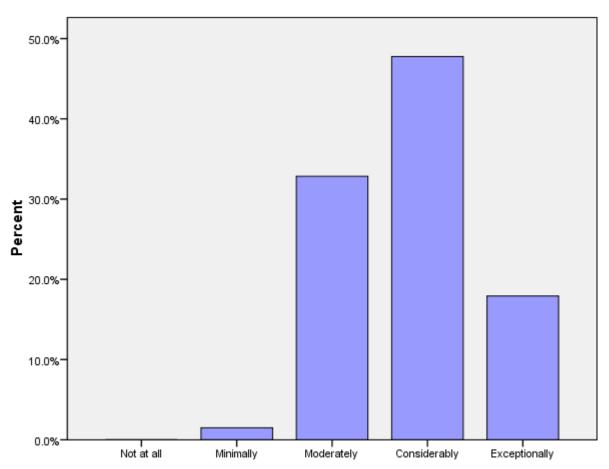
	Not at all	Minimally	Moderately	Considerably	Exceptionally	Total
J1A	2%	3%	18%	53%	24%	66



J1a: How personally rewarding do you find your overall Peace Corps service?

J1b: How personally rewarding do you find your community involvement?

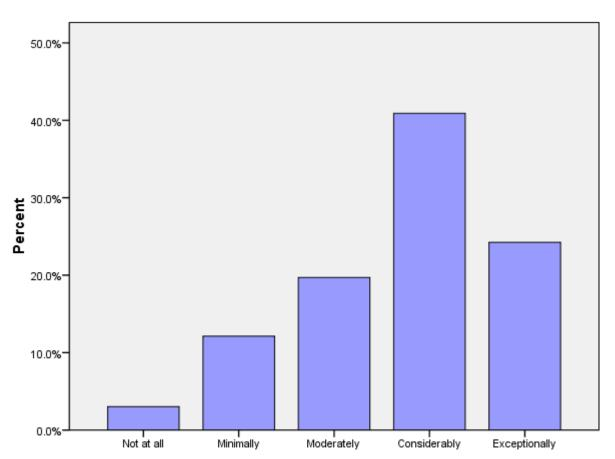
	Not at all	Minimally	Moderately	Considerably	Exceptionally	Total
J1B		1%	33%	48%	18%	67



J1b: How personally rewarding do you find your community involvement?

J1c: How personally rewarding do you find your experience with other Volunteers?

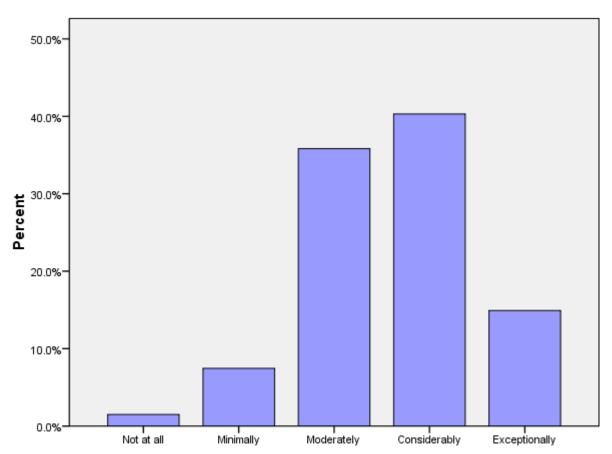
	Not at all	Minimally	Moderately	Considerably	Exceptionally	Total
J1C	3%	12%	20%	41%	24%	66



J1c: How personally rewarding do you find your experience with other Volunteers?

J1d: How personally rewarding do you find your work with counterparts/community partners?

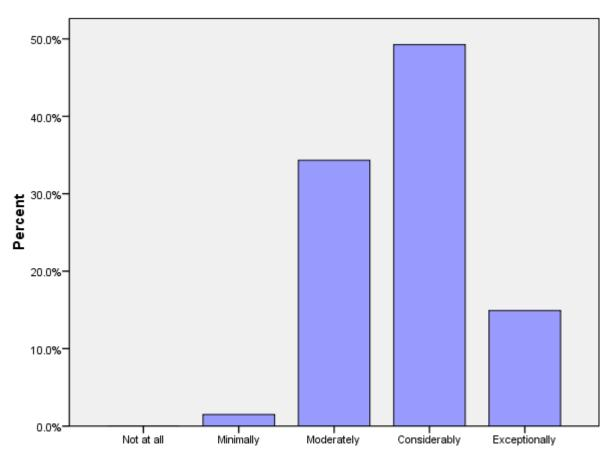
	Not at all	Minimally	Moderately	Considerably	Exceptionally	Total
J1D	1%	7%	36%	40%	15%	67



J1d: How personally rewarding do you find your work with counterparts/community partners?

J1e: How personally rewarding do you find your experience with other HCNs?

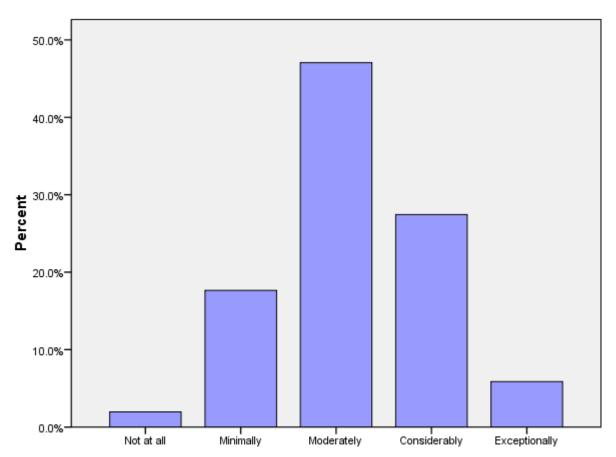
	Not at all	Minimally	Moderately	Considerably	Exceptionally	Total
J1E		1%	34%	49%	15%	67



J1e: How personally rewarding do you find your experience with other HCNs?

J2a (PCVs at post 9 months+ months): Please rate how well you think you achieved Goal 1.

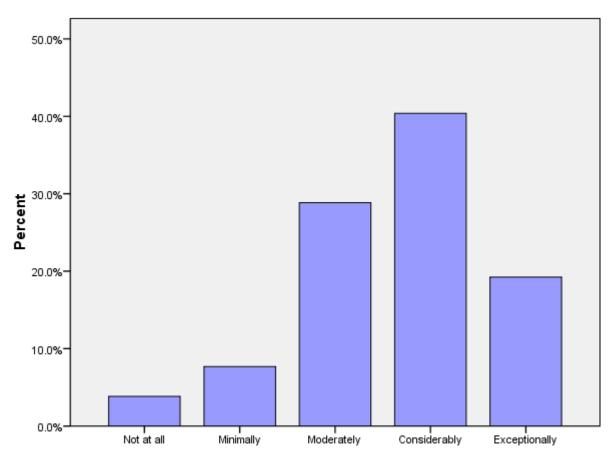
	Not at all	Minimally	Moderately	Considerably	Exceptionally	Total
J2A	2%	18%	47%	27%	6%	51



J2a (PCVs at post 9 months+ months): Rate how well you think you achieved Goal 1.

J2b: (PCVs at post 9 months+ months): Please rate how well you think you achieved Goal 2.

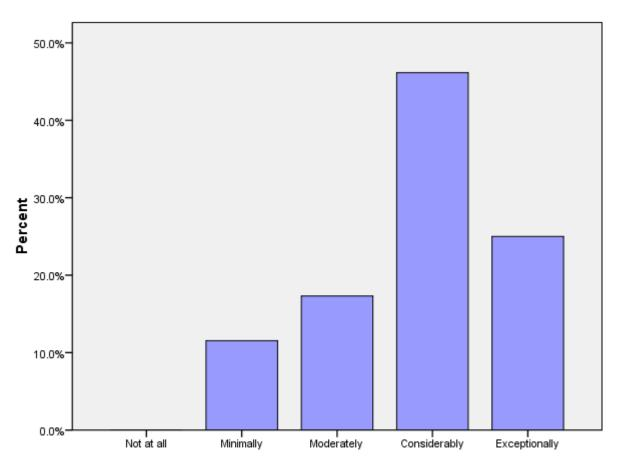
	Not at all	Minimally	Moderately	Considerably	Exceptionally	Total
J2B	4%	8%	29%	40%	19%	52



J2b (PCVs at post 9 months+ months): Rate how well you think you achieved Goal 2.

J2c (PCVs at post 9 months+ months): Please rate how well you think you achieved Goal 3.

	Not at all	Minimally	Moderately	Considerably	Exceptionally	Total
J2C		12%	17%	46%	25%	52



J2c (PCVs at post 9 months+ months): Please rate how well you think you achieved Goal 3.

J3: Today, would you make the same decision to join the Peace Corps?

	No	Not likely	Possibly	Probably	Definitely	Total
J3	2%		11%	27%	60%	63

J4: Would you recommend Peace Corps service to others you think are qualified?

	No	Not likely	Possibly	Probably	Definitely	Total
J4	1%		15%	27%	57%	67

J5: Do you intend to complete your Peace Corps service?

_	No	Not sure	Yes	Might extend	Total
J5	1%	4%	75%	19%	67

J6: Would your host country benefit most if the Peace Corps program was---?

I				Refocused/redesig			
		Discontinued	Reduced	ned	Maintained as is	Expanded	Total
	J6	3%	6%	62%	15%	14%	66

K. Activities After Peace Corps Service

This section reports on Volunteers' plans for after they have completed their Peace Corps Service.

K1a: What are your plans after your Peace Corps service? Work in government.

Government							
In the U.S.	In your host country	In another country	N				
100%	0%	0%	8				

^{*} Percent of cases was used. Percentages will be greater than 100 since Volunteers were asked to select all that applied.

K1b: What are your plans after your Peace Corps service? Work in the private sector.

Private Sector							
In the U.S. In your host country In another country N							
79%	0%	36%	14				

^{*} Percent of cases was used. Percentages will be greater than 100 since Volunteers were asked to select all that applied.

K1c: What are your plans after your Peace Corps service? Work for an NGO.

NGO							
In the U.S.	In your host country	In another country	N				
100%	0%	12%	8				

^{*} Percent of cases was used. Percentages will be greater than 100 since Volunteers were asked to select all that applied.

K1d: What are your plans after your Peace Corps service? Work for PC Response.

Peace Corps Response							
In the U.S.	In your host country	In another country	N				
0%	0%	100%	2				

^{*} Percent of cases was used. Percentages will be greater than 100 since Volunteers were asked to select all that applied.

K1e: What are your plans after your Peace Corps service? Continue to participate in volunteer activities.

Volunteer Activities				
In the U.S. In your host country In another country N				
100%	0%	9%	11	

^{*} Percent of cases was used. Percentages will be greater than 100 since Volunteers were asked to select all that applied.

K1f: What are your plans after your Peace Corps service? Graduate school/academic credentialing.

Graduate School				
In the U.S. In your host country In another country N				
93%	0%	20%	15	

^{*} Percent of cases was used. Percentages will be greater than 100 since Volunteers were asked to select all that applied.

K1g: What are your plans after your Peace Corps service? Travel.

	Tra	vel	
In the U.S.	In your host country	In another country	N
50%	6%	69%	16

^{*} Percent of cases was used. Percentages will be greater than 100 since Volunteers were asked to select all that applied.

K1h: What are your plans after your Peace Corps service? Other.

Other				
In the U.S. In your host country In another country N				
80%	0%	20%	5	

^{*} Percent of cases was used. Percentages will be greater than 100 since Volunteers were asked to select all that applied.

K2:How prepared do you feel to share your Peace Corps experience and knowledge of your host country with others in the United States when you return?

	Not at all	Minimally	Moderately	Considerably	Total
How prepared do you feel to	0%	10%	45%	45%	
share your Peace Corps					
experience and knowledge of your					
host country with others in the					29
United States when you return?					

K3: How well do you feel Peace Corps has prepared you for life in the U. S. after you return?

	Not at all	Minimally	Moderately	Considerably	Exceptionally	Total
How well do you feel Peace	13%	20%	33%	27%	7%	
Corps has prepared you for						
life in the U.S. after your						30
return?						

K6: Have your life/career goals changed because of your Peace Corps service?

	No	Yes	Total
Have your life/career goals changed because of	44%	56%	
your Peace Corps service?			27

K7: How well informed are you about the following opportunities for returned Volunteers:

	Not informed	Somewhat informed	Well informed	N
Peace Corps Response	27%	53%	20%	30
Peace Corps' Fellows/USA program	17%	57%	27%	30
Noncompetitive eligibility	27%	47%	27%	30
RPCV Career Center in Washington, D.C.	40%	43%	17%	30
Returned Volunteer Services	31%	52%	17%	29

K8: How did you first learn about the Fellows/USA program?

Learn about Fellows/USA program	PC Website	44%	TI.
	Hotline	22%	n.
	Word of mouth	19%	n.
	At COS Conference	15%	n.
	At PST	11%	n.
	Mid-service mailing from PC	11%	n.
	From a recruiter	7%	n.
	University website	7%	n.
	From staff in the host country's PC office	7%	
	Other	7%	
	At IST	4%	
	At post's information resource center	4%	
	N		27

^{*} Percent of cases was used. Percentages will be greater than 100 since Volunteers were asked to select all that applied.

K9: Which of the following resources do you think will be helpful as you exit Peace Corps service?

K9 Resources	Career Resource Manual	63%	
	Electronic newsletter with job postings and career advice	60%	
	Access to free job bulletins	60%	
	RPCV job search webinars	53%	
	RPCV Handbook	47%	
	Applying to federal government with RPCV noncompetitive eligibility	43%	
	RPCV career conferences	43%	
	List of RPCVs willing to talk to me about their careers	37%	
	Guide to speaking about my PC service to others (third goal)	30%	
	Connection with RPCVs through a mentoring program	30%	
	Self-assessment software (SIGI 3)	23%	
	NOT SURE	7%	
	Other	0%	
	N		30

^{*} Percent of cases was used. Percentages will be greater than 100 since Volunteers were asked to select all that applied.

K10: Which of the following third goal (helping promote a better understanding of peoples on the part of Americans) activities do you plan to do when you return to the U. S.?

		T:	
K10 Third Goal	Continue with volunteerism and service learning	77%	
	Speak to a group of adults about my experience	57%	
	Speak to school age children about my experience	50%	
	Join a RPCV group	40%	
	Write stories from my PC service on my own	40%	
	Participate in PC Week	30%	
	NOT SURE	17%	
	Obtain and use PC third goal resources	13%	
	Write stories from my PC service in conjunction with CWWS	7%	
	Other	3%	
	N		30

^{*} Percent of cases was used. Percentages will be greater than 100 since Volunteers were asked to select all that applied.