

Peace Corps Volunteer 2009 Annual Volunteer Survey

Tonga October 6, 2009

Office of Strategic Information, Research and Planning

Table of Contents

Introduction to the 2009 Annual Volunteer Survey Report	<u>3</u>
Overview of the Post's 2009 Volunteer Survey Respondents	4
A. Applying to the Peace Corps	7
B. Preparation for the Peace Corps	9
C. Your Peace Corps Assignment	11
D. Training for Peace Corps Assignment	
E. Volunteer Assignment Goals and Impact	
F. Peace Corps Support	28
G. Your Safety and Security	35
H. Volunteers working in HIV/AIDS	44
I. Your Life in the Peace Corps	45
J. Overall Assessment of Peace Corps Service	50
K. Activities After Peace Corps Service	59

Introduction to the 2009 Annual Volunteer Survey Report

This country report contains the tables and charts from the Volunteers in your country who completed the 2009 Annual Volunteer Survey (AVS). The results provide a picture of the activities, experiences and views of Peace Corps Volunteers in 2009. The results show areas where Volunteers' needs are met and identify areas where improvements may be needed. The survey was fielded from May through August 2009.

A core set of questions was asked of all Volunteers. For the first time, Volunteers were also asked a series of questions relevant to their time in country:

- Volunteers in country 8 or less months were asked about applying to and preparing for the Peace Corps.
- Volunteers in country 18 or less months were asked about the effectiveness of their preservice training (PST).
- Volunteers in country 19 or more months were asked about their post-service plans, as well as the Peace Corps' resources for their post-service transition.

Tables and graphs are labeled by survey section and the survey question. The tables show the <u>percent</u> of post respondents that selected each choice and the <u>total number</u> of post respondents that answered the question. The number of responses for each question will vary, depending on:

- whether the question was asked of all Volunteers or only the Volunteers in-country a certain number of months and
- how many of the Volunteers who were "eligible" to answer the question did respond.

Most survey questions asked respondents to select only one from a set of choices. The percentages for the "select one" responses add up to 100 percent. Other questions asked Volunteers to "mark all that apply" in situations, for example, where it is likely that respondents are involved in more than one secondary activity. The percentages of the "mark all that apply" responses will total more than 100 percent; each percentage equals the number of respondents selecting that choice divided by the number of respondents who answered the question.

Posts are encouraged to compare these 2009 results with the 2006 and 2008 survey results to note trends and changes over time. Because questions are revised from one survey to the next, a crosswalk between the 2008 and 2009 questions is posted on the OSIRP intranet page under 2009 AVS Reports "Reference Documents." The earlier 2008 survey global, regional and post reports are also posted on the OSIRP Intranet page.

Volunteers' extensive narrative responses to the 29 open-ended questions on the survey are in the post's 2009 Annual Volunteer Survey Open Ended Reponses report. All Volunteers' narrative responses to key questions will be analyzed for global themes and presented in a later report.

The number of surveys for each post includes surveys submitted online by Volunteers and completed paper surveys sent to the Peace Corps headquarters for hand-entry into the online survey system. The final count may include mostly completed partial surveys added to the final dataset after the survey closed.

Overview of the Post's 2009 Volunteer Survey Respondents

This overview presents basic information about the characteristics of Volunteers who completed the 2009 Annual Volunteer Survey at post.

Completed Surveys by Months in Country

	8 months or less		9 to 18 months		19 months or more		Total	
	Number	Percent	Number	Percent	Number	Percent	Number	Percent
Months3grp	7	26%	5	19%	15	56%	27	100%

L1: What is your age?

	20-29	30-49	50+	Total
AGE3grp	73%	19%	8%	26

L2: What is your gender?

	Female	Male	Total	
GENDER	60%	40%	25	

Completed surveys by project.

	Count	Column N %
Business Education and Development	10	38%
Community Education	16	62%
Other. Please specify		
Total	26	100%

C2: Which best describes the focus of your primary assignment/work?

		Percent	Number
C2	English teaching	48%	13
	Other: Please specify	22%	6
	Business education/advising	11%	3
	Community development	11%	3
	Information & communications technology (ICT)	7%	2
	Urban & regional planning/municipal development		
	Youth development		
	Water sanitation		
	HIV/AIDS		
	Health extension		
	Forestry/parks		
	Environmental education		
	Other education		
	Teacher training		
	Math/science teaching		
	Agroforestry		
	NGO development		
	Agriculture/fish/livestock		
	Total	100%	27

C2.TEXT: Which of the following initiatives does your primary work include? Other (specify)

	•	PERCENT	NUMBER	
C2.TEXT	Open-ended results. Not responsive to request.			

ſ	Open-ended results. Non-responsive to request.		
	Total	100%	27

A. Applying to the Peace Corps

This section reports Volunteers' motivations in applying and accepting a Peace Corps assignment

A1: How important were the following factors in accepting a PC assignment?

	Not Important	Somewhat important	Important	NA	Total
Different culture	14%	14%	71%		7
Work experience	14%	29%	57%		7
Help others			100%		7
International experience			100%		7
Language	14%	43%	43%		7
Personal growth	14%	29%	57%		7
U. S. job market	86%		14%		7
Serve my country	57%	29%	14%		7
Travel/adventure		14%	86%		7
Other: Please specify below				100%	1

A1_OTHER: How important were the following factors in accepting a PC assignment? Other (specify)

		PERCENT	NUMBER
A1_OTHER		100%	27
	Total	100%	27

A2. What prompted you to apply to the PC? Mark all that apply.

		PCV Responses	% Involved in Initiative	Total PCVs Responding
What prompted you to apply to PC	Personal interest in the Peace Corps	7	100%	
	Returned Peace Corps Volunteer (e.g., someone you met or know personally	2	29%	
	Peace Corps website	2	29%	
	Returned Peace Corps Volunteer who spoke to your school or group about the Peace Corps	1	14%	
	Peace Corps recruiter	1	14%	
	Peace Corps campus or community information session	1	14%	
	Article or book about the Peace Corps	1	14%	
	Other: Please specify	1	14%	
	Radio, TV, or print advertisement			
	Peace Corps material in the mail			
	Total			7

Percents may total to more than 100% since Volunteers were asked to "Mark all that apply."

A2.OTHER.TEXT: What prompted you to apply to the PC? Other (specify)

		PERCENT	NUMBER	
A2.OTHER.TEXT	Open-ended results. Not respons	ive to request.		
	Total	100%	27	

B. Preparation for the Peace Corps

This section reports on Volunteers' assessment of the materials and information available before their service.

B1: How useful was the information on the PC website in preparing you for the realities of living and working as a Volunteer?

						Don't know (did not access	
	Not at all 1	2	3	4	Extremely 5	information)	Total
B1		29%	14%	14%	14%	29%	7

B2: How useful were the PC materials about your country in helping you prepare for your service?

						Don't know (did	
						not access	
	Not at all 1	2	3	4	Extremely 5	information)	Total
B2		14%	14%	57%	14%		7

B3: How useful were the materials you received from the PC about your primary assignment in helping you prepare for your service?

						Don't know (did	
						not access	
	Not at all 1	2	3	4	Extremely 5	information)	Total
В3	14%	43%	14%	14%	14%		7

B4: How useful were the materials you received from the PC regarding the need for flexibility in adapting to your work?

						Don't know (did not access	
	Not at all 1	2	3	4	Extremely 5	information)	Total
B4		14%	29%	29%	29%		7

B7: How prepared do you feel to meet the challenges of PC service?

Not at all 1	2	3	4	Exceptionally 5	Total
NOT at all 1	_	3		Exceptionally 5	Total

B7: How prepared do you feel to meet the challenges of PC service?

	Not at all 1	2	3	4	Exceptionally 5	Total
В7			29%	43%	29%	7

C. Your Peace Corps Assignment

This section reports Volunteers' primary assignment work and secondary activities. The term "primary assignment" refers to the Volunteers' assignment which is part of an overall project plan designed by your host country partners and in-country Peace Corps staff.

C3: Which of the following activities does your primary assignment/work include? Mark all that apply.

		PCV Responses	% Involved in Initiative	Total PCVs Responding
\$C3PrmAct	English teaching	15	56%	
	Working with youth	12	44%	
	Library development	11	41%	
	Information and communications technology (ICT)	9	33%	
	Literacy	8	30%	
	Sports/fitness	7	26%	
	Arts	5	19%	
	Business advertising	5	19%	
	Girls' education	5	19%	
	Income generation	5	19%	
	Environment work	4	15%	
	Working with NGO(s)	4	15%	
	Other: Please specify	4	15%	
	Microenterprise development	3	11%	
	Mobilize host country nationals (HCNs) to volunteer	3	11%	
	HIV/AIDS	2	7%	
	Nutrition education	2	7%	
	Working with special groups (e.g., disabled, elderly, ethnic minorities, orphans)	2	7%	
	World Wise Schools/ Correspondence Match	2	7%	

Biodiversity conservation	1	4%	
Child survival	1	4%	
Natural resources management	1	4%	
WID/GAD	1	4%	
Community food security (production/marketing)			
Household food security			
Rural development			
Urban development/municipal development			
Water and sanitation			
Total			27

Percents may total to more than 100% since Volunteers were asked to "Mark all that apply."

C3: Which of the following activities does your primary assignment/work include? Other

Column N % Count Row N %

C3.OTHER.TEXT

Open-ended results. Not responsive to request.

Total

27 100%

C4: Hours Spent on Primary Assignment During Average Work Week

	None	1-10 hrs	11-20 hrs	21-30 hrs	31-40 hrs	More than 40 hrs	Total
C4Hrs6grp		4%	41%	37%	19%		27

C4: How many hours do you spend on your primary assignment during an average work

week?

-	All Volunteers	Average	Lowest reported	Highest reported	Did not answer
C4	27	24.7	10	40	0

C5: Which of the following do your secondary activities (other than your primary assignment work) include? Mark all that apply.

		PCV Responses	% Involved in Initiative	Total PCVs Responding
\$C5SecAct	Working with youth	12	46%	
	English teaching	9	35%	
	Environment work	9	35%	
	HIV/AIDS	9	35%	
	Sports/fitness	7	27%	
	Girls' education	6	23%	
	Information and communications technology (ICT)	6	23%	
	Working with NGO(s)	6	23%	
	Arts	5	19%	
	Library development	5	19%	
	Literacy	5	19%	
	Nutrition education	4	15%	
	Business advertising	3	12%	
	Income generation	3	12%	
	Natural resources management	3	12%	
	WID/GAD	3	12%	
	Other: Please specify	3	12%	
	Biodiversity conservation	2	8%	
	Rural development	2	8%	
	Water and sanitation	2	8%	
	World Wise Schools/ Correspondence Match	2	8%	
	Mobilize host country nationals (HCNs) to volunteer	1	4%	

Working with special groups (e.g., disabled, elderly, ethnic minorities, orphans)	1	4%	
Child survival			
Community food security			
(production/marketing)	ı		
Household food security			
Microenterprise development			
Urban development/municipal			
development			
Total			26

Percents may total to more than 100% since Volunteers were asked to "Mark all that apply."

C5: Which of the following do your secondary activities include? Other (specify)

		Column N %	Count	Row N %	
C5.OTHER.TEXT	Open-ended results. Not respon	sive to request.			
	Total		27	100%	

C5: No Secondary Activities

		Percent	Number
C5.NONE	No	96%	26
	Yes, I have no secondary activities	4%	1
	Total	100%	27

C6: Hours Spent on Secondary Activities During Average Work Week

	None	1-10 hrs	11-20 hrs	21-30 hrs	31-40 hrs	More than 40 hrs	Total
C6Hrs6grp		76%	20%	4%			25

C6. How many hours do you spend on secondary activities during an average work week?

	All Volunteers	Average	Lowest reported	Highest reported	Did not answer
C6	27	10.6	1	25	2

C7: How personally satisfying is your --?

	Not at all 1	2	3	4	Exceptionally 5	Total
Primary assignment	7%	19%	15%	48%	11%	27
Secondary		12%	38%	31%	19%	26
project/activities		1270	36%	31%	1970	20

D. Training for Peace Corps Assignment

This section reports Volunteers' assessments of the effectiveness of their Pre-Service Training and In-Service Training at post. In-Service Training (IST) includes: Reconnect; Technical IST; Mid-Service and Close of Service conferences; project management/leadership conferences; and other post-sponsored training sessions.

D1: (PCVs at post 18 months or less) How effective was your Pre-Service Training (PST) in preparing you to-

	Not effective	Poor	Adequate	Effective	Very Effective	NA/No training	Total
Manage cultural differences			33%	42%	25%		12
Deal with adjustment issues			42%	33%	25%		12
Work with counterparts/community partners		33%	17%	17%	33%		12
Use language needed in work and social interactions	8%		42%	33%	17%		12
Perform technical aspects of your work		18%	27%	45%	9%		11
Work on your project goals and objectives		25%	25%	42%	8%		12
Conduct a participatory community needs assessment (e.g., PACA)		25%	42%	25%		8%	12
Monitor your project goals and outcomes		17%	50%	25%	8%		12
Maintain your physical health		8%	42%	33%	17%		12
Maintain your mental/emotional health		8%	50%	25%	17%		12
Maintain your personal safety and security			50%	33%	17%		12

D5: How effective was your In-Service Training (IST) in preparing you to--

	Not effective	Poor	Adequate	Effective	Very Effective	NA/No training	Total
Manage cultural differences	4%	15%	33%	33%	11%	4%	27
Deal with adjustment issues	4%	11%	37%	41%	4%	4%	27
Build and strengthen working relationships with counterparts/community partners	7%	19%	44%	19%	11%		27
Use language needed in work and social interactions	11%		33%	26%	26%	4%	27
Perform technical aspects of your work	7%	22%	30%	37%	4%		27
Work on your project goals and objectives	7%	11%	41%	37%	4%		27
Conduct a participatory community needs assessment (e.g.,PACA)	7%	26%	33%	15%		19%	27
Monitor project goals and outcomes	7%	22%	30%	41%			27
Maintain your physical health	4%	22%	15%	52%	4%	4%	27
Maintain your mental/emotional health	4%	23%	19%	46%	4%	4%	26
Maintain your personal safety and security	4%	19%	22%	44%	7%	4%	27

D8: Did you have this skill before joining the Peace Corps?

	No/ No answer	Yes	Total
Skills specific to my assignment	7	20	27
Assessing community needs	13	13	26
Organizing/implementing community activities	7	18	25
Building capacity of local organizations	16	9	25
Monitoring, reporting, and evaluating my work	6	19	25
Designing and implementing training sessions	15	11	26

D8: Is the skill needed for your Peace Corps work?

	No/ No answer	Yes	Total
Skills specific to my assignment	1	17	18
Assessing community needs	2	24	26
Organizing/implementing community activities	8	19	27
Building capacity of local organizations	6	21	27
Monitoring, reporting, and evaluating my work	4	22	26
Designing and implementing training sessions	11	16	27

D8: Have you had adequate Peace Corps training to acquire the skill?

	No/ No answer	Yes	Total
Skills specific to my assignment	7	12	19
Assessing community needs	4	21	25
Organizing/implementing community activities	8	15	23
Building capacity of local organizations	9	15	24
Monitoring, reporting, and evaluating my work	5	20	25
Designing and implementing training sessions	8	14	22

E. Volunteer Assignment Goals and Impact

This section reports Volunteers' self-assessments of their impact on the individuals and organizations in the communities in which they serve. At the end of this section, Volunteers' third goal activities, participation in Coverdell World Wise School/Correspondence Match (CWWS/CM) and use of Peace Corps resources to support their work are reported in questions.

E1: To what extent does your Volunteer work assignment address the following?

	Not at all 1	2	3	4	Exceptionally 5	NA	Total
Meets the objectives of the project plan	4%	22%	26%	22%	26%		27
Builds local capacity for sustainability	7%	26%	30%	19%	19%		27
Involves local people in planning and implementing activities	4%	7%	30%	37%	22%		27
Complements other local development activities	4%	19%	26%	30%	15%	7%	27
Transfers skills to host country individuals and organizations		15%	30%	26%	26%	4%	27
Mobilizes host country nationals (HCNs) to volunteer	15%	37%	26%	4%		19%	27
Helps promote a better understanding of Americans on the part of the peoples served (goal 2)	4%	19%	30%	30%	19%		27
Helps promote a better understanding of other peoples on the part of Americans (goal 3)	4%	22%	30%	26%	15%	4%	27

E2: To what extent does your host community--?

	Not at all 1	2	3	4	Exceptionally 5	NA	Total
Need the assistance that you provided	13%	13%	33%	20%	20%		15
Want the assistance that you provided	7%	13%	13%	47%	20%		15

E3: How much impact does your assignment have on the capacities of your host counterparts/community partners?

	None 1	2	3	4	Exceptional 5	NA	Total
Ability to access information (e.g., library, Internet, etc.)	4%	15%	37%	33%	11%		27
Leadership skills	8%	15%	31%	27%	15%	4%	26
Planning and management		11%	48%	22%	19%		27
Problem solving/critical thinking	4%	26%	33%	22%	11%	4%	27
Self-esteem	7%	19%	37%	30%	4%	4%	27
Technical skills		15%	37%	37%	7%	4%	27
Use of local resources		19%	52%	19%	4%	7%	27
Use of external resources (e.g., grants, international NGOs)	11%	19%	44%	19%	4%	4%	27
Better understanding of Americans		15%	26%	44%	15%		27
Other: Please specify below				9%	9%	82%	11

E3: How much impact does your assignment have on the capacities of your host counterparts/community partners? Other (specify)

		Column N %	Count	Row N %
E3_OTHER		100%	27	
	Total		27	100%

E4: How much impact does your assignment have on the capacities of your host individuals with whom you work?

	None 1	2	3	4	Exceptional 5	NA	Total
Ability to access information (e.g., library, Internet, etc.)	15%	11%	30%	33%	11%		27
Leadership skills	7%	22%	44%	19%	4%	4%	27
Planning and management	7%	22%	44%	19%	4%	4%	27
Problem solving/critical thinking	7%	19%	44%	26%	4%		27
Self-esteem	7%	7%	33%	41%	7%	4%	27
Technical skills	7%	22%	22%	33%	11%	4%	27
Use of local resources	11%	22%	41%	22%		4%	27
Use of external resources (e.g., grants, international NGOs)	19%	37%	19%	15%		11%	27
Better understanding of Americans		15%	30%	33%	22%		27
Other: Please specify below				11%	11%	78%	9

E4: How much impact does your assignment have on the capacities of your host individuals with whom you work? Other (specify)

		Column N %	Count	Row N %	
E4 OTHER	Open-ended results. Not resp	onsive to reques	t.		_
	Total		27	100%	

E5: To what extent does your assignment enhance the capacities of organizations with whom you work?

	None 1	2	3	4	Exceptional 5	NA	Total
Identifying and prioritizing organizational needs		19%	30%	37%	7%	7%	27
Leadership	7%	19%	22%	26%	11%	15%	27
Management	7%	15%	37%	15%	15%	11%	27
Monitoring and evaluation	19%	7%	37%	22%	7%	7%	27
Planning and implementing organizational activities	7%	15%	30%	30%	11%	7%	27
Teamwork/participatory decision-making	4%	15%	30%	26%	15%	11%	27
Use of local resources	7%	15%	41%	22%	4%	11%	27
Ability to mobilize, manage, and sustain local volunteers	15%	22%	22%	11%	7%	22%	27
Other: Please specify below						100%	8

E5: To what extent does your assignment enhance the capacities of organizations with whom you work? Other (specify)

_			
	Column N %	Count	Row N %
E5_OTHER	100%	27	
Total		27	100%

E6: How effective have you been in transferring knowledge and skills to help the following persons or groups build their capacities?

	Not at all 1	2	3	4	Exceptionally 5	NA	Total
Your counterpart/community		15%	37%	26%	19%	4%	27
partner		1570	31 /0	2070	1370	770	21
Another institution/organization	4%	11%	44%	22%	11%	7%	27
Members of your host	4%	26%	26%	26%	15%	4%	27
community	-1 70	2070	2070	2070	1070	470	21
Other: Please specify below				10%		90%	10

E7: To what extent have HC individuals gained a better understanding of Americans? Includes "Too early to tell."

	Not at all	Minimally	Moderately	Considerably	Exceptionally	Too early to tell	Total
E7	0%	4%	33%	44%	15%	4%	27

E7: To what extent have HC individuals gained a better understanding of Americans? Excludes "Too early to tell."

	Not at all	Minimally	Moderately	Considerably	Exceptionally	Total
E7		4%	35%	46%	15%	26

E9. In which of the following third goal activities have you participated during your PC service?

_	_			Total DCVa
		PCV Responses	% Doing This	Total PCVs Responding
		1 Ov Responses		
\$E9Goal3Acts	Electronic updates	27	100%	
	Personal website or blog	18	67%	
	Hosting American visitors	17	63%	
	Hard copy/paper update	15	56%	
	Pen pal program/letter exchange	8	30%	
	While on home leave, spoke at a school or community group	8	30%	
	Enrollment in the CWWS/CMS program	4	15%	
	Peace Corps Week activities	4	15%	
	Other please specify	4	15%	
	Podcasted/created a slide show or video posted online	3	11%	
	Total			27

^{*} Percent of cases was used. Percentages will be greater than 100 since Volunteers were asked to select all that applied.

E9: When asked about third goal activities, Volunteer answered "No involvement in third goal activities."

Have done third	No third goal	
goal activities	No third goal activities	Total
100%		27

E10: Would you recommend participation in the CWWS CMS to other Volunteers?

	I have not participated in CWWS/CM.	I have participated in CWWS/CM & would recommend it	I have participated in CWWS/CM and would NOT recommend it	Total
E10	85%	15%		26

E11: To what extent have Americans gained a better understanding of HCNs? Includes "Too early to tell."

	Not at all	Minimally	Moderately	Considerably	Exceptionally	Too early to tell	Total
E11	0%	7%	19%	44%	26%	4%	27

E11: To what extent have Americans gained a better understanding of HCNs? Excludes "Too early to tell."

	Not at all	Minimally	Moderately	Considerably	Exceptionally	Total
E11		8%	19%	46%	27%	26


E12: Which of the following resources have been useful to you in your third goal activities?

	Yes
Coverdell World Wise Schools staff (Useful)	5
Contact with other Peace Corps staff in Washington, D.C. (Useful)	2
Information at staging (Useful)	10
Information from your post sent to you before departure (Useful)	11
Internet (Useful)	25
Invitation kits (Useful)	18
Material in staging packet (Useful)	15
Peace Corps staff at post (e.g., World Wise School contact) (Useful)	7
Recruiting (Useful)	7
Resources available from Coverdell World Wise Schools (Useful)	3
Resources available on Peace Corps website (e.g., third goal section) (Useful)	8
Training on third goal (Useful)	8

E12: Which of the following resources would/will be helpful to you in your third goal activities?

	Yes
Coverdell World Wise Schools staff (Would be helpful)	9
Contact with other Peace Corps staff in Washington, D.C. (Would be helpful)	11
Information at staging (Would be helpful)	6
Information from your post sent to you before departure (Would be helpful)	7
Internet (Would be helpful)	1
Invitation kits (Would be helpful)	4
Material in staging packet (Would be helpful)	4
Peace Corps staff at post (e.g., World Wise School contact) (Would be helpful)	4
Recruiting (Would be helpful)	4
Resources available from Coverdell World Wise Schools(Would be helpful)	6
Resources available on Peace Corps website (e.g., third goal section) (Would be helpful)	6
Training on third goal (Would be helpful)	7
Other: Please specify below (Would/will be helpful)	2

E12: Other useful/helpful resources? Other (specify)



E13: Do you know about the Peace Corps Partnership Program (PCPP)?

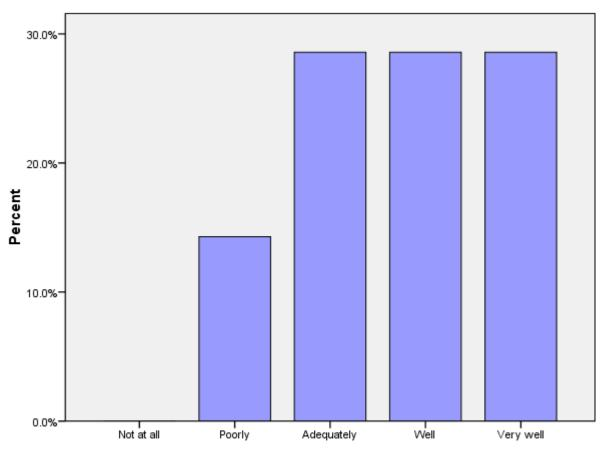
	No	Yes, but I haven't used it.	Yes, I have used it.	Total
E13	59%	41%		27

F. Peace Corps Support

This section reports Volunteers' assessments of in-country Peace Corps

F1 (PCVs at post 9+ months): How prepared for your arrival were the host people with whom you work?

	Not at all	Poorly	Adequately	Well	Very well	Total
F1		14%	29%	29%	29%	7



F1: When you arrived at your community, how prepared for your arrival were the host people with whom you work?

F2: How satisfied are you with the health care you received from your PCMO(s)?

	Not at all	Minimally	Adequately	Considerably	Exceptionally	Not Used	Total
F2		12%	31%	50%	8%		26

F3: How satisfied are you with the following support provided by in-country PC staff?

	Not at all 1	2	3	4	Completely 5	NA	Total
Administrative/logistical	4%	11%	26%	41%	19%		27
Cross-cultural		4%	30%	48%	19%		27
Emotional	7%	15%	26%	30%	15%	7%	27
Feedback on my work reports	11%	19%	37%	7%	11%	15%	27
Job assignment	7%	26%	30%	19%	19%		27
Language learning		4%	33%	44%	15%	4%	27
Medical	4%	19%	33%	33%	11%		27
Safety and security		12%	31%	38%	19%		26
Site selection/preparation	19%	19%	33%	19%	11%		27
Technical skills	4%	22%	41%	19%	15%		27

F4: How satisfied are you with the Peace Corps allocation of time and resources to mental health/adjustment issues?

	Not at all satisfied	2	3	4	Completely satisfied 5	Total
F4	4%	30%	41%	15%	11%	27

F5: What level of PC support have you received to help cope with stress from issues such as HIV/AIDS, food insecurity, etc. in your community? (Including PCVs w/no need for support)

	No support	Minimal support	Adequate support	Considerable support	Exceptional support	NA / I have no need for support	Total
F5		22%	15%	15%		48%	27

F5: What level of PC support have you received to help cope with stress from issues such as HIV/AIDS, food insecurity, etc. in your community? (Excluding PCVs w/no need for support)

	No support	Minimal support	Adequate support	Considerable support	Exceptional support	Total
F5	0%	43%	29%	29%	0%	14

F6: How would you rate your interaction with the Country Director in terms of the following?

	Not adequate	Adequate	Total
Responsiveness to my issues	8%	92%	26
Informative content	0%	100%	25
My comfort level discussing issues	4%	96%	25
Adequacy of visits	16%	84%	25

F6b: How would you rate your interaction with the PTO/SRPTC in terms of the following?

	Not adequate	Adequate	Total
Responsiveness to my issues	12%	88%	24
Informative content	12%	88%	24
My comfort level discussing issues	26%	74%	23
Adequacy of visits	8%	92%	24

F6c: How would you rate your interaction with the APCD/Program Manager in terms of the following?

	Not adequate	Adequate	Total
Responsiveness to my issues	8%	92%	26
Informative content	12%	88%	25
My comfort level discussing issues	4%	96%	25
Adequacy of visits	12%	88%	25

F6d: How would you rate your interaction with the PCMO in terms of the following?

	Not adequate	Adequate	Total
Responsiveness to my issues	8%	92%	25
Informative content	28%	72%	25
My comfort level discussing issues	0%	100%	24
Adequacy of visits	4%	96%	24

F6e: How would you rate your interaction with the Safety and Security Coordinator in terms of the following?

	Not adequate	Adequate	Total
Responsiveness to my issues	15%	85%	26
Informative content	24%	76%	25
My comfort level discussing issues	16%	84%	25
Adequacy of visits	20%	80%	25

F6f: How would you rate your interaction with the Training Manager in terms of the following?

	Not adequate	Adequate	Total
Responsiveness to my issues	8%	92%	26
Informative content	4%	96%	25
My comfort level discussing issues	8%	92%	24
Adequacy of visits	4%	96%	25

F6g: How would you rate your interaction with administrative staff in terms of the following?

	Not adequate	Adequate	Total
Responsiveness to my issues	12%	88%	26
Informative content	12%	88%	25
My comfort level discussing issues	12%	88%	25
Adequacy of visits	8%	92%	25

F6h: How would you rate your interaction with other post staff (please specify) in terms of the following?

	Not adequate	Adequate	Total
Responsiveness to my issues	0%	100%	2
Informative content	0%	100%	2
My comfort level discussing issues	0%	100%	1
Adequacy of visits	0%	100%	1

F7: To what extent is your CD aware of Volunteer issues and concerns through interactions with Volunteers?

	Not at all	Minimally	Adequately	Considerably	Completely	Total
F7		12%	38%	42%	8%	26

F8: What is the most effective way you use to communicate with PC staff?

Most effective	Cellphone (voice)	44%	11
	In-person visits	28%	7
	Email/ Internet	20%	5
	Telephone at residence or work	8%	2
	Other. Please specify		
	Text messaging		
	Telephone not at residence or work		
	Letters		
	CB radio		
	Total	100%	25

F8: What is the second most effective way you use to communicate with PC staff?

Second most effective	Email/ Internet	36%	9
	Cellphone (voice)	28%	7
	In-person visits	24%	6
	Text messaging	8%	2
	Telephone at residence or work	4%	1
	Other. Please specify		
	Telephone not at residence or work		
	Letters		
	CB radio		
	Total	100%	25

F8: What is the third most effective way you use to communicate with PC staff?

(C11_THREE) Third most	Email/ Internet	44%	11
effective	In-person visits	20%	5
	Cellphone (voice)	16%	4
	Telephone at residence or work	12%	3
	Telephone not at residence or work	4%	1
	Letters	4%	1
	Other. Please specify		
	Text messaging		
	CB radio		
	Total	100%	25

F9: How do you rate the effectiveness of your communication resources for contacting in-country PC staff?

	Very poor	Poor	Adequate	Good	Excellent	Total
F9			35%	42%	23%	26

G. Your Safety and Security

This section reports on how safe and informed about their safety Volunteers feel. Their experiences with reported and unreported crimes are summarized.

G1: How safe do you feel ...?

			Adequately			
	Not at All Safe	Often Safe	Safe	Usually Safe	Very Safe	Total
Where you live		4%	4%	46%	46%	26
Where you work			4%	27%	69%	26
When you travel in-country		4%	15%	42%	38%	26
City where main Peace Corps office is located		12%	15%	42%	31%	26

G2: Please indicate the number of times you experienced the following types of discrimination/harassment.

	Never	Once	2-5 times	6-10 times	11-25 times	26+ times	Total
Age	95.5%		4.5%				22
Anti-American	76.2%	14.3%	9.5%				21
Disability	100.0%						21
Gender	77.3%	4.5%	13.6%			4.5%	22
Racial/color	77.3%	13.6%	4.5%		4.5%		22
Religious	81.0%	4.8%	4.8%	4.8%	4.8%		21
Sexual (verbal)	72.7%		13.6%	4.5%	4.5%	4.5%	22
Sexual (physical)	90.5%	4.8%	4.8%				21
Sexual orientation	95.0%		5.0%				20

G2: Please indicate the number of times you reported discrimination/harassment events to PC.

	Never	Once	2-5 times	6-10 times	11-25 times	26+ times	Total
Age	100.0%						1
Anti-American	100.0%						5
Gender	100.0%						4
Racial/color	100.0%						3
Religious	66.7%			33.3%			3
Sexual (verbal)	100.0%						2
Sexual (physical)	100.0%						1
Sexual orientation	100.0%						1

G3: Please indicate the number of times you experienced the following types of crimes.

	Never	Once	2-5 times	6-10 times	11-25 times	26+ times	Total
Burglary	65.2%	34.8%					23
Theft	62.5%	25.0%	12.5%				24
Robbery	100.0%						21
Physical assault	90.5%	4.8%	4.8%				21
Aggravated assault	90.9%	9.1%					22
Sexual assault	95.2%	4.8%					21
Rape	100.0%						20

G3: Please indicate the number of times you reported the following crimes to Peace Corps.

	Never	Once	2-5 times	6-10 times	11-25 times	26+ times	Total
Burglary	12.5%	87.5%					8
Theft	25.0%	75.0%					8
Physical assault	100.0%						1
Aggravated assault		100.0%					1
Sexual assault		100.0%					1

G4: If you did not report your experience with burglary, please your reason(s) for not reporting.

		PCV Responses	% Reason Not Rptd	Total PCVs Responding
\$NoRpBurg	I felt it was too minor or common to report	1	100%	
	I did not think the PC could help			
	I believed it could result in changing sites			
	Concerns of a possible breach in confidentiality			
	Reporting might result in disciplinary action against me			
	It might hurt my relationship with the community			
	Other			
	Total			1

^{*}Percents may total to more than 100% since Volunteers were asked to "mark all that apply."

G4: If you did not report your experience with theft, please your reason(s) for not reporting.

		PCV Responses	% Reason Not Rptd	Total PCVs Responding
\$NoRpTheft	I felt it was too minor or		·	
	common to report	5	83%	
	I did not think the PC could help	2	33%	
	It might hurt my relationship with the community	2	33%	
	Other	2	33%	
	I believed it could result in changing sites			
	Concerns of a possible breach in confidentiality			
	Reporting might result in disciplinary action against me			
	Total			6

^{*}Percents may total to more than 100% since Volunteers were asked to "mark all that apply."

G4: If you did not report your experience with robbery, please your reason(s) for not reporting.

	, , , , , , , , , , , ,	, p		
		PCV Responses	% Reason Not Rptd	Total PCVs Responding
\$NoRpRobb	I did not think the PC could help I believed it could result in changing sites I felt it was too minor or common to report		· sp.cs	rooponding
	Concerns of a possible breach in confidentiality			
	Reporting might result in disciplinary action against me			
	It might hurt my relationship with the community			
	Other			li
	Total			

^{*}Percents may total to more than 100% since Volunteers were asked to "mark all that apply."

G4: If you did not report your experience with physical assault, please your reason(s) for not reporting.

		PCV Responses	% Reason Not Rptd	Total PCVs Responding
\$NoRpPhAs	I did not think the PC could help	2	100%	
	I felt it was too minor or common to report	1	50%	
	I believed it could result in changing sites			
	Concerns of a possible breach in confidentiality			
	Reporting might result in disciplinary action against me			
	It might hurt my relationship with the community			
	Other			
	Total			2

^{*}Percents may total to more than 100% since Volunteers were asked to "mark all that apply."

G4: If you did not report your experience with aggravated assault, please your reason(s) for not reporting.

		PCV Responses	% Reason Not Rptd	Total PCVs Responding
\$NoRpAgAs	I felt it was too minor or common to report I did not think the PC could help I believed it could result in changing sites	1	100%	
	Concerns of a possible breach in confidentiality			
	Reporting might result in disciplinary action against me			
	It might hurt my relationship with the community			
	Other			
	Total			1

^{*}Percents may total to more than 100% since Volunteers were asked to "mark all that apply."

G4: If you did not report your experience with sexual assault, please your reason(s) for not reporting.

		PCV Responses	% Reason Not Rptd	Total PCVs Responding
\$NoRpSxAs	Other	1	100%	
	I did not think the PC could help			
	I believed it could result in changing sites			
	I felt it was too minor or common to report			
	Concerns of a possible breach in confidentiality			
	Reporting might result in disciplinary action against me			
	It might hurt my relationship with the community			
	Total			1

^{*}Percents may total to more than 100% since Volunteers were asked to "mark all that apply."

G4: If you did not report your experience with rape, please your reason(s) for not reporting.

		PCV Responses	% Reason Not Rptd	Total PCVs Responding
\$NoRpRape	I did not think the PC could help I believed it could result in changing sites I felt it was too minor or common to report Concerns of a possible breach in confidentiality		Rptd	Responding
	Reporting might result in disciplinary action against me It might hurt my relationship with the community Other Total			

^{*}Percents may total to more than 100% since Volunteers were asked to "mark all that apply."

H. Volunteers working in HIV/AIDS

This section reports Volunteers' involvement in HIV/AIDS and their perceived effectiveness of their HIV/AIDS related activities.

H1: Which of the following best describes your involvement in HIV/AIDS activities?

			Involved in		
		HIV/AIDS work is	HIV/AIDS efforts,		
	HIV/AIDS work is	part of my	not	Not involved in	
	my primary	secondary	primary/secondary	any HIV/AIDS	
	assignment.	activities.	work	related activities	Total
H1		19%	26%	56%	27

H2: How well has PC training prepared you to undertake your HIV/AIDS activities?

	Not at all	Poorly	Adequately	Well	Very well	NA	Total
H2	8%	25%	25%	8%	8%	25%	12

H3: In working with HC individuals or groups, how would you rate the effectiveness of your specific HIV/AIDS activities? (Including the "Don't Know" responses)

		Seldom effective	Sometimes effective	Often effective	Almost always effective	Don't know	Total
I	НЗ		25%	42%	8%	25%	12

H3: In working with HC individuals or groups, how would you rate the effectiveness of your specific HIV/AIDS activities? (Excluding the "Don't Know" responses)

	Seldom effective	Sometimes effective	Often effective	Almost always effective	Total
НЗ		33%	56%	11%	9

I. Your Life in the Peace Corps

This section reports on Volunteers' descriptions of and adjustments to their living conditions, including stress factors and how Volunteers cope with stress

I1: Have you lived with a host country individual or family?

	Never lived with a host country	Yes, I lived with a host country individual or family	Yes, in my community (not	Yes, both during PST and later in	
	individual or family	only	during PST).	my community.	Total
11		76%		24%	25

12: How often do you interact with HCNs in community/family social events?

	Daily	Several times a	Weekly	Several times a	Monthly	Less than once a	Total
12	28%	40%	12%	4%	8%	8%	25

I3: How well can you communicate in the language used by most people in your community?

	Not at all	Poorly	Adequately	Well	Very well	Total
13		16%	64%	16%	4%	25

14: Do you have the following at your worksite?

	Never	Sometimes or more often	Total
Electricity		100%	24
Running water	21%	79%	24

I4: Do you have the following at your residence?

	Never	Sometimes or more often	Total
Electricity		100%	23
Running water	8%	92%	25

I5: How well do your PC experiences match the expectations you had before you became a Volunteer?

	Not at all	Minimally	Moderately	Considerably	Exceptionally	Total
15	8%	16%	48%	28%		25

17: To what extent do the following create stress and/or emotional health issues for you?


	Not at all stressful 1	2	3	4	Exceptionally stressful 5	NA	Total
Cultural issues	4%	24%	40%	28%	4%		25
Dealing with violence in country (e.g., civil unrest,	50%	23%	15%	8%		4%	26
domestic violence, corporal punishment)							
Health/medical problems	8%	35%	27%	23%	8%		26
Issues including family, friends, loved ones in U.S.	31%	19%	42%	8%			26
Isolation/loneliness	19%	35%	15%	19%	8%	4%	26
Local language	12%	38%	38%	12%			26
Primary assignment	15%	23%	31%	19%	12%		26
Romantic relationships in- country	31%	15%		23%	15%	15%	26
Interactions with other Volunteers	28%	32%	40%				25
Interactions with PC Staff	23%	35%	31%	12%			26
Safety and security	58%	31%	12%				26
Other: Please specify below			33%			67%	3

18: Please mark all of the typical ways in which you cope with stress.


		PCV Responses	% Using This Stress Reducer	Total PCVs Responding
\$I8LessStress	Pursue personal hobbies	22	85%	
	Talk with friends and family in US	21	81%	
	Talk with PCVs in my community	19	73%	
	Leave the community for a time	16	62%	
	Talk with PCVs outside my community	15	58%	
	Do sports	15	58%	
	Talk with co-workers or friends (not PCVs)	12	46%	
	Get involved in other projects	12	46%	
	Pray	10	38%	
	Talk with PC in-country staff	8	31%	
	Meditate	6	23%	
	Talk with my host family	3	12%	
	Do other activity (specify)	3	12%	
	Talk with Office of Special Services staff	1	4%	
	Total			26

^{*}Percents total to more than 100% since Volunteers were asked to "mark all that apply."

18: Others I talk with to reduce stress



18: Other activities to reduce stress



18: When asked about ways of coping with stress, Volunteers who answered "No stress"

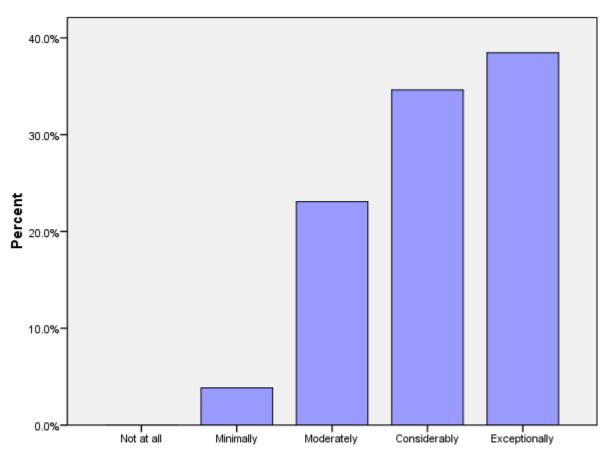
	No	Yes, I have no stress	Total
I8.NOSTRESS	100%		27

J. Overall Assessment of Peace Corps Service

This section reports Volunteers' level of satisfaction with their Peace Corps service and their expectations about completing their service.

J1a: How personally rewarding do you find your overall Peace Corps service?

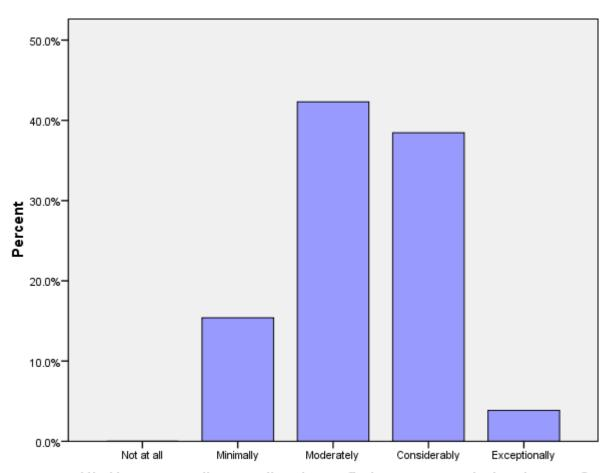
	Not at all	Minimally	Moderately	Considerably	Exceptionally	Total
J1A		4%	23%	35%	38%	26



J1a: How personally rewarding do you find your overall Peace Corps service?

J1b: How personally rewarding do you find your community involvement?

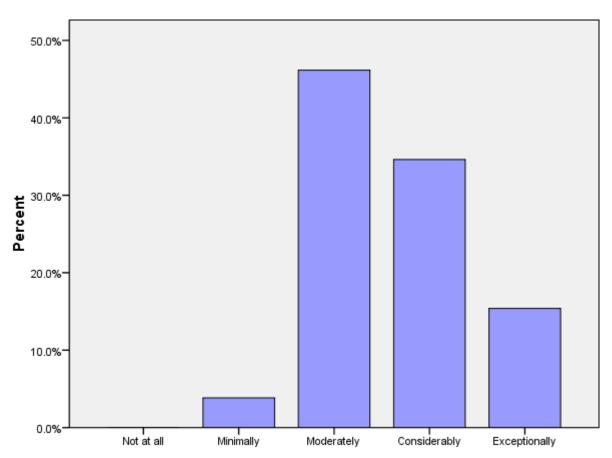
-	Not at all	Minimally	Moderately	Considerably	Exceptionally	Total
J1B		15%	42%	38%	4%	26



J1b: How personally rewarding do you find your community involvement?

J1c: How personally rewarding do you find your experience with other Volunteers?

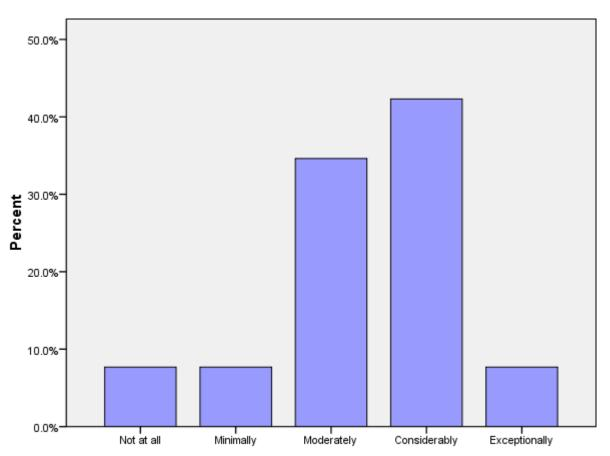
	Not at all	Minimally	Moderately	Considerably	Exceptionally	Total
J1C		4%	46%	35%	15%	26



J1c: How personally rewarding do you find your experience with other Volunteers?

J1d: How personally rewarding do you find your work with counterparts/community partners?

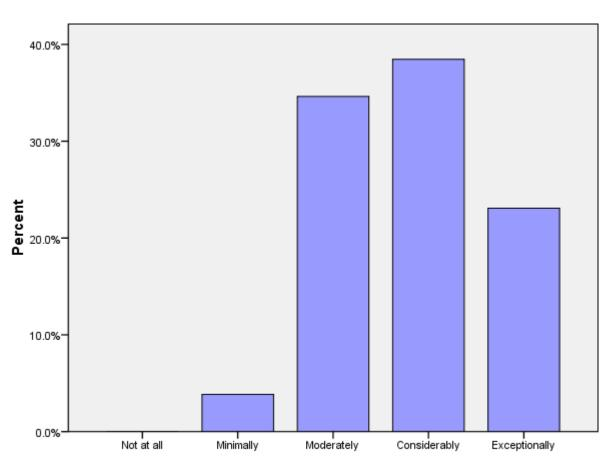
	Not at all	Minimally	Moderately	Considerably	Exceptionally	Total
J1D	8%	8%	35%	42%	8%	26



J1d: How personally rewarding do you find your work with counterparts/community partners?

J1e: How personally rewarding do you find your experience with other HCNs?

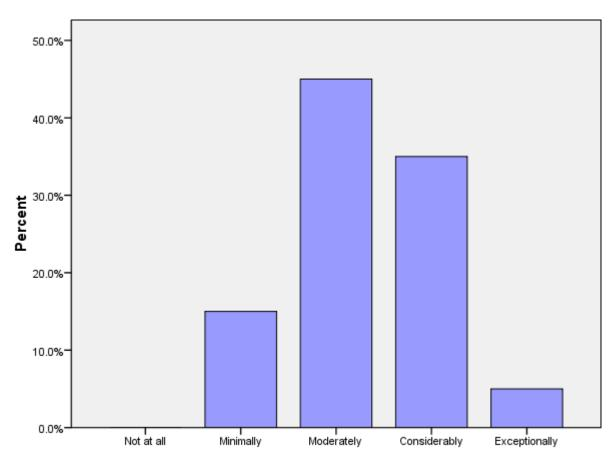
	Not at all	Minimally	Moderately	Considerably	Exceptionally	Total
J1E		4%	35%	38%	23%	26



J1e: How personally rewarding do you find your experience with other HCNs?

J2a (PCVs at post 9 months+ months): Please rate how well you think you achieved Goal 1.

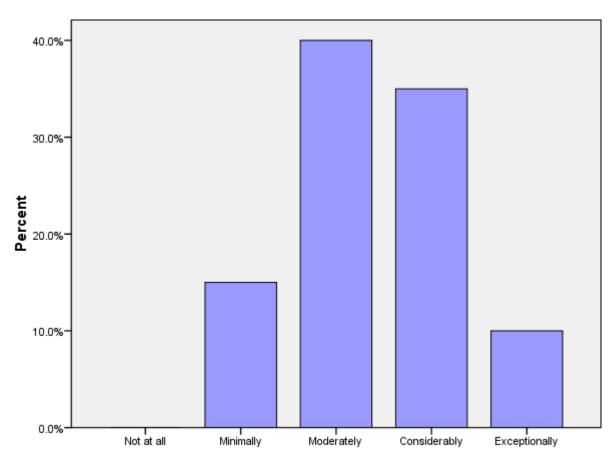
	Not at all	Minimally	Moderately	Considerably	Exceptionally	Total
J2A		15%	45%	35%	5%	20



J2a (PCVs at post 9 months+ months): Rate how well you think you achieved Goal 1.

J2b: (PCVs at post 9 months+ months): Please rate how well you think you achieved Goal 2.

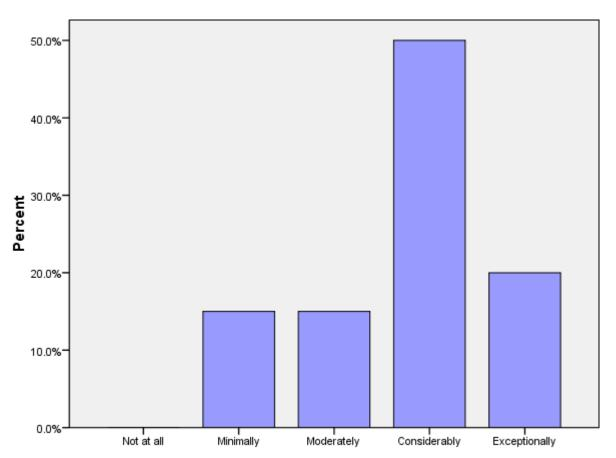
		Not at all	Minimally	Moderately	Considerably	Exceptionally	Total
,	J2B		15%	40%	35%	10%	20



J2b (PCVs at post 9 months+ months): Rate how well you think you achieved Goal 2.

J2c (PCVs at post 9 months+ months): Please rate how well you think you achieved Goal 3.

	Not at all	Minimally	Moderately	Considerably	Exceptionally	Total
J2C		15%	15%	50%	20%	20



J2c (PCVs at post 9 months+ months): Please rate how well you think you achieved Goal 3.

J3: Today, would you make the same decision to join the Peace Corps?

	No	Not likely	Possibly	Probably	Definitely	Total
J3		4%	12%	28%	56%	25

J4: Would you recommend Peace Corps service to others you think are qualified?

	No	Not likely	Possibly	Probably	Definitely	Total
J4		4%	8%	38%	50%	26

J5: Do you intend to complete your Peace Corps service?

-	No	Not sure	Yes	Might extend	Total
J5		15%	81%	4%	26

J6: Would your host country benefit most if the Peace Corps program was---?

.			Refocused/redesig			
	Discontinued	Reduced	ned	Maintained as is	Expanded	Total
J6	12%	4%	77%	4%	4%	26

K. Activities After Peace Corps Service

This section reports on Volunteers' plans for after they have completed their Peace Corps Service.

K1a: What are your plans after your Peace Corps service? Work in government.

Government								
In the U.S.	In your host country	In another country	N					
100%	0%	0%	6					

^{*} Percent of cases was used. Percentages will be greater than 100 since Volunteers were asked to select all that applied.

K1b: What are your plans after your Peace Corps service? Work in the private sector.

Private Sector							
lo the LLC	In your host	la another country	2				
In the U.S.	country	In another country	IN				
100%	0%	0%	10				

^{*} Percent of cases was used. Percentages will be greater than 100 since Volunteers were asked to select all that applied.

K1c: What are your plans after your Peace Corps service? Work for an NGO.

NGO							
In the U.S.	In your host country	In another country	N				
in the o.o.	Country	in another country	11				
80%	0%	20%	5				

^{*} Percent of cases was used. Percentages will be greater than 100 since Volunteers were asked to select all that applied.

K1d: What are your plans after your Peace Corps service? Work for PC Response.

Peace Corps Response							
	In your host						
In the U.S.	country	In another country	N				
100%	0%	60%	5				

^{*} Percent of cases was used. Percentages will be greater than 100 since Volunteers were asked to select all that applied.

K1e: What are your plans after your Peace Corps service? Continue to participate in volunteer activities.

Volunteer Activities				
In the U.S.	In your host	In another country	N	
in the 0.5.	country	In another country	IN	
100%	11%	11%	9	

^{*} Percent of cases was used. Percentages will be greater than 100 since Volunteers were asked to select all that applied.

K1f: What are your plans after your Peace Corps service? Graduate school/academic credentialing.

Graduate School				
	In your host			
In the U.S.	country	In another country	N	
86%	0%	29%	7	

^{*} Percent of cases was used. Percentages will be greater than 100 since Volunteers were asked to select all that applied.

K1g: What are your plans after your Peace Corps service? Travel.

Travel				
In the U.S.	In your host country	In another country	N	
71%	7%	•	14	

^{*} Percent of cases was used. Percentages will be greater than 100 since Volunteers were asked to select all that applied.

K1h: What are your plans after your Peace Corps service? Other.

Other						
	In your host					
In the U.S.	country	In another country	N			
100%	100% 0% 50%					

^{*} Percent of cases was used. Percentages will be greater than 100 since Volunteers were asked to select all that applied.

K2: How prepared do you feel to share your Peace Corps experience and knowledge of your host country with others in the United States when you return?

	Not at all	Minimally	Moderately	Considerably	Total
How prepared do you feel to	0%	0%	27%	73%	
share your Peace Corps					
experience and knowledge of					
your host country with others in					15
the United States when you					
return?					

K3: How well do you feel Peace Corps has prepared you for life in the U. S. after you return?

	Not at all	Minimally	Moderately	Considerably	Exceptionally	Total
How well do you feel Peace	8%	31%	46%	15%	0%	
Corps has prepared you for life						
in the U. S. after your return?						13

K6: Have your life/career goals changed because of your Peace Corps service?

No Yes Total

Have your life/career goals 43% 57%
changed because of your
Peace Corps service?

K7: How well informed are you about the following opportunities for returned Volunteers:

	Not informed	Somewhat informed	Well informed	N
Peace Corps Response	71%	29%	0%	14
Peace Corps' Fellows/USA program	29%	43%	29%	14
Noncompetitive eligibility	29%	71%	0%	14
RPCV Career Center in Washington, D.C.	79%	21%	0%	14
Returned Volunteer Services	64%	36%	0%	14

K8: How did you first learn about the Fellows/USA program?

	ou mist learn about the renows/		
Learn about Fellows/USA	Word of mouth	70%	
program	PC Website	50%	
	University website	30%	
	From a recruiter	10%	
	At PST	10%	
	At COS Conference	10%	
	From staff in the host country's PC office	10%	
	Other	10%	
	Hotline	0%	
	At IST	0%	
	Mid-service mailing from PC	0%	
	At post's information resource center	0%	
	N		10

^{*} Percent of cases was used. Percentages will be greater than 100 since Volunteers were asked to select all that applied.

K9: Which of the following resources do you think will be helpful as you exit Peace Corps service?

	Peace Corps service	•	
K9 Resources	Electronic newsletter with job postings and career advice	85%	1-
	RPCV Handbook	77%	
	Applying to federal government with RPCV noncompetitive eligibility	77%	
	RPCV job search webinars	77%	
	Access to free job bulletins	77%	
	RPCV career conferences	69%	
	Career Resource Manual	54%	
	List of RPCVs willing to talk to me about their careers	54%	
	Guide to speaking about my PC service to others (third goal)	46%	
	Connection with RPCVs through a mentoring program	38%	
	Self-assessment software (SIGI 3)	31%	
	Other	8%	
	NOT SURE	0%	
	N		13

^{*} Percent of cases was used. Percentages will be greater than 100 since Volunteers were asked to select all that applied.

K10: Which of the following third goal (helping promote a better understanding of peoples on the part of Americans) activities do you plan to do when you return to the U. S.?

K10 Third Goal	Write stories from my PC service on my own	79%	
	Speak to a group of adults about my experience	64%	
	Continue with volunteerism and service learning	57%	
	Speak to school age children about my experience	57%	
	Join a RPCV group	57%	
	Obtain and use PC third goal resources	29%	
	Participate in PC Week	21%	
	NOT SURE	14%	
	Write stories from my PC service in conjunction with CWWS	0%	
	Other	0%	
	N		14

^{*} Percent of cases was used. Percentages will be greater than 100 since Volunteers were asked to select all that applied.