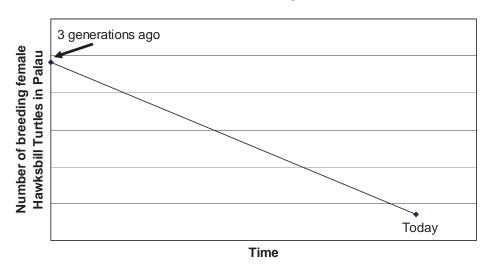
Name(s):	
Hawksbill Turtle Math Puzzl Can you predict the future of Hawksbill Turtles	
<u>Data</u>	
Current estimate of the number of female Hawksbill Turtles breeding in Palau each year	20-50 turtles ₁
Estimate of Hawksbill Turtle generation time (age a female begins laying eggs, producing a new generation of turtles)	25-35 years ₂
Estimated global decline in the number of female Hawksbill Turtle nesting annually over the past 3 generations	84-87% decline ₁
Sources: ₁ IUCN Red List, http://www.iucnredlist.org/ ₂ World Wise Schools, http://www.peacecorps.gov/wws	
Use the data above to find the following averages:	
 a. Average of the high and low estimates of the number of breeding female Hawksbills in Palau. 	g
 Average Hawksbill Turtle generation time (average of the lowest highest ages for females Hawksbills to begin laying eggs) 	t and
c. Average of the high and low estimates of the percent decline in Hawksbill Turtle females nesting annually over the last 3 general	tions
2. Three generations ago, the number of nesting female Hawks than its current level.	sbills was greater
a. How many years ago was this? (hint: use your answer from 1b).	
b. What year was it three generations ago?	

3. Assume that there has been a steady decline in breeding female Hawksbill Turtles over the past three generations (see graph).

Decline in breeding female Hawksbill Turtles in Palau over the last three generations

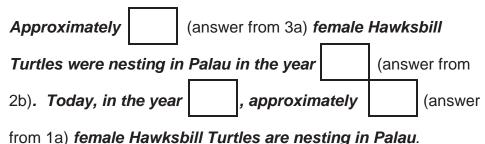


_	
Review your answer from 1c (the average % decline in breeding female Hawksbill Turtles over the last three generations)	
Review your answer from 1a (the average estimated number of female Hawksbill Turtles currently nesting in Palau)	
Review your answer from 1b (the average Hawksbill generation time)	

a. Use the numbers above to calculate the estimated number of Hawksbill females nesting in Palau three generations ago. Round your answer to the nearest whole turtle.

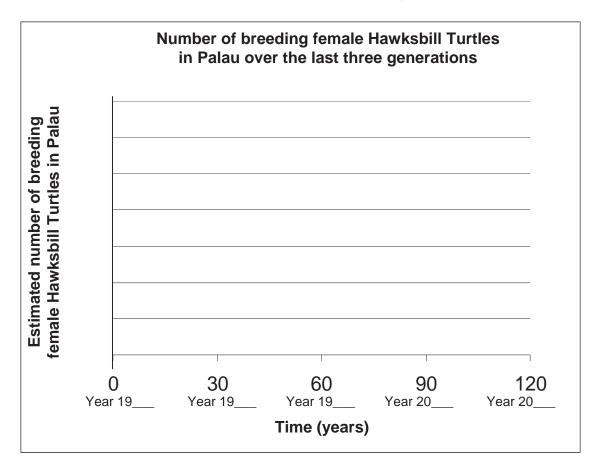
Number of breeding females in Palau three generations ago:

b. Complete this statement:



4. On the axes below, graphically represent the paragraph you completed in 3b. Designate your answer from 2b as "Year 0" on the x-axis, and the current year as "Year 90" on the x-axis.

Be sure to add number labels to the y-axis.



5. Draw a line between the points you added at Year 0 (three generations ago) and Year 90 (present).

a. Find the	slope of the line (m). Use 90 and 0 as your x-values.	
	m =	
Palau, how	cline in breeding female Hawksbill Turtles continues at this rate in much longer will Hawksbill Turtles breed in Palau? t year will it be when y = 0?)	
Review you decline).	r answer from 5a (m : the slope of the line representing turtle	
	r answer from 2a (y-intercept or b : the number of female nesting 3 generations ago in "Year 0").	
a. Calculate would reach	e the year when the number of breeding female Hawksbill Turtles in Palau n zero.	
Bred	eding Hawksbill Turtles in Palau would reach zero in the year:	
b. How mai	ny years from now would it be?	
	Years from now:	
	year does this estimate predict there will be no more breeding female	
c. In what y Hawksbills i	in Palau?	